SECURITY DOORS

CAT. NO. SCR14

DOOR & WINDOW SCREEN SYSTEMS





FEATURING:





US ALUMINUM criaurence.com

C.R. LAURENCE COMPANY

Worldwide Manufacturer and Supplier

Glazing, Screen, Architectural, Railing, Construction, Industrial, and Automotive Supplies

columbiamfg.com


usalum.com

- Protective Security Screens
- Steel Security Screen Doors
- Security Door Sidelites
- Hinged Steel, Vinyl, and Wood Screen Doors
- Sliding Patio Screen Doors
- Swinging and Sliding Door Grilles
- Retractable Screen Door and Window Kits
- Screen Supplies











Lloyd W. Talbert
President and C.O.O.
C.R. Laurence Co., Inc.

COLUMBIA MANUFACTURING IS NOW A MEMBER OF THE C.R. LAURENCE FAMILY OF COMPANIES

We are very proud to announce that C.R. Laurence Company has acquired Columbia Manufacturing Corp., a well respected name with over 50 years of experience in the screen products industry. We are now operating Columbia through a new entity that is wholly owned by C.R. Laurence Co., Inc.

Columbia's manufacturing plant will continue to operate in Gardena, California, and is now open and ready to provide the same high level of service that you are accustomed to receiving from C.R. Laurence. We've made investments and enhancements in the operation to increase capacity, improve the service level, and upgrade quality, design, and product assortment. Our continuing commitment is to provide a full range of products, literature and technical support to our customers.

If you are currently a customer of Columbia Manufacturing rest assured that we have a full inventory of finished doors and accessories ready to fulfill your orders. C.R. Laurence customers have access to the complete line of Columbia products through their nearest C.R. Laurence Service Center.

Columbia Manufacturing Customers:

If you have an account with Columbia Manufacturing you now also have an account with C.R. Laurence Company and access to our tens of thousands of products. Visit the CRL web site at **crlaurence.com** to review our Catalog Library or to order any of our product catalogs. Call CRL Customer Service toll free at (800) 421-6144 from anywhere in the United States. Phone numbers and addresses for your local CRL Service Center can be found at **crlaurence.com**.

Columbia Customer Service is Ready to Answer Your Questions, Provide Pricing or Assist With Your Orders



Andre Bustamante



Kim Wallace



Bryan Goodman

Columbia Manufacturing Specialists
Call them at (800) 729-3667 and ask for Ext. 3973

Visit the Columbia Manufacturing web site at columbiamfg.com for the full line of products and services.

To contact Columbia Manufacturing by phone dial toll free (800) 729-3667 and ask for Ext. 3973.

Our main phone number is (310) 327-9300, and our fax number is (310) 323-9862.

Send email to customerservice@columbiamfg.com.





Columbia Manufactures Screen Doors, Security Doors, and More in Our Own Southern California Factory

The Columbia Manufacturing factory is located in Gardena, California, minutes south of downtown Los Angeles. American manufacturing experience and excellence, plus quality materials are the main components in our superior line of screen and security doors. The C.R. Laurence service network makes them available throughout North America from any of our Service Centers. Call Columbia Customer Service at (800) 729-3667, Ext. 3973 for pricing, delivery, and custom size information.

Hinged Steel Screen Doors

- Patented One-Piece Unitized Roll **Formed Frame Construction**
- 1" (25.4 mm) Adjustability in Height and Width
- Reversible for Left or Right Handed Openings
- UV Resistant Fire Retardant Fiberglass Screen
- Expanded Pet Protection With Grilles on Most Styles
- Hardware Included

Hinged Wood Screen Doors

- Mortise and Tenon Corner Construction
- Kiln Dried to Eliminate Warping
- All Joints Sealed With Water Resistant Adhesive
- UV Resistant Fire Retardant Fiberglass Screen
- Reversible for Left or Right Handed Openings
- Designed to Accept Pet Protection Grilles

Hinged Vinyl Screen Doors

- Low Maintenance Vinyl Frame Never Needs Painting and Will Not Twist, Warp or Sag
- 1" (25.4 mm) of Height and Width Adjustments
- Reversible for Left or Right Handed Openings
- Fusion Welded Corners for Extra Strength
- Complete With Closer and Push Button Latch

Sliding Patio Screen Doors

- Patented One-Piece Unitized Steel Construction
- Quickly Adjusts to Opening Height
- Reversible for Left or Right Handed Openings
- Standard Fire Retardant Fiberglass Screen
- White, Gray, and Bronze Finishes in Most Models
- Complete With Handle, Rollers, and Bug Seal

Steel Security Screen Doors


- Durable Powder Coat White, Black, and Navajo Finishes in Most Models
- Intruder Resistant Full Length Fly Strap
- Double Hole Security Lock Box
- Optional Lever and Tulip Style Deadbolts and Locksets Available (See Page CL27)
- Three Tamperproof Security Butt Hinges























U.S. Patent No. 5,628,114

We also offer a selection of accessories and supplementary screen products

Columbia Accessories

- K.D. Screen Door Kits for Patio Doors
- Aluminum and Steel Patio Screen **Door Pet Grilles**
- Adjustable Window Screen Kits
- Roll Formed Window Screen Frame
- Complete Line of Window Screen Mesh. Spline and Hardware
- Screen Frame Spreader Bar
- Muntin Bar for Insulating Glass Units



Screen Doors and Window Screens

- Provides Protection and Ventilation With Unobstructed Clear Vision Views!
- Perfect Replacement of Old Style Steel Bar Type Security Doors
- Incorporates Specially Designed Multi-Point Lock Systems
- High Resistance to Forced Entry

- Exclusively Made With Certified 316 Marine Grade High-Tensile Stainless Steel Black Powder Coated Security Mesh
- Nine Standard Aluminum Frame Colors

Please visit crlaurence.com for more details ▶



C.R. LAURENCE COMPANY

crlaurence.com | usalum.com

Glazing, Screen, Architectural, Railing, Construction, Industrial, and Automotive Supplies

CRL SECURITY SCREEN™ SYSTEMS

CRL offers two levels of CRL Security Screen™ protection in standard and custom sizes to meet your security needs:

CRL Security Screen™ Premium feature our maximum strength frames that take protection "to the max" and are perfect for residential properties, government installations, prisons, commercial properties, and other structures that require the ultimate in security. The heavy extruded aluminum (Grade 6063-T6) frame size is 1" x 3-3/8" (25 x 86 mm). Sliding and swinging screen doors come with heavy-duty three-point latching systems, delivering the ultimate in protection against forced entry.



THE BENEFITS OF CRL SECURITY SCREEN™

PROTECTION AND PEACE OF MIND

- CRL Security Screen[™] Doors and Windows Provide a Security Barrier to Unlawful Entry, Discouraging Intruders
- Designed for Security Applications, CRL Security Screen™ Helps to Prevent Burglars From Gaining Access, While Also Providing Homeowners With Ease of Use, Entry, and Exit
- Above All, CRL Security Screen[™] Doors and Windows are Made Strong, Secure, and Durable to Provide Years of Trouble-Free Use
- CRL Security Screen™ Provides Protection From Flies, Mosquitoes, and Other Pests

VISIBILITY

- Provides Security Without Compromising a Clear and Unobstructed View of the Outdoors
- As a Mesh-Screen Product, CRL Security Screen™ Allows the Free-Flow and Circulation of Air for Your Comfort
- Provides Energy Savings From Reduced Need for Air-Conditioning
- Blocks an Average of 60% of Harmful UV Rays

ARCHITECTURAL DESIGN AND APPEAL

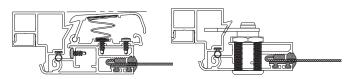
- Security Doors and Window Screens are Not Only Made to be Strong, but Also to Enhance and Modernize the Architectural Appeal. There is No Compromise With Aesthetics as With Conventional Bar and Grille Systems
- Easily Incorporated into Almost All Types of Doors and Windows

STANDARD ALUMINUM FRAME COLORS

White, Black, Brown, Sahara Brown, Silver, Sahara Gray, Light Gray, Almond, and Bronze

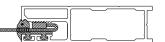


CRL Security Screen™ Slimline are designed to be aesthetically pleasing for both residential and commercial applications. When used by businesses in commercial applications, Slimline Frames help ensure protection of property and inventory in the same manner they would protect your home and belongings. The extruded aluminum frame size is 13/16" x 3" (20 x 76 mm). As with the Premium Security Screens, all Slimline Screens feature a three-point latching system to provide increased protection against forced entry. The Slimline Door Series comes complete with a hinged side adjustment channel and bottom adjustment channel.

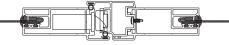


Quick Escape Security Window Screen Cross Section

Keyed Lock Security Window Screen Cross Section



Slimline Security Swinging Screen Door Cross Section



Premium Security French Screen Door Cross Section



Slimline Security Sliding Screen Door

Fixed Window Security Screen Cross Section



Clear Vision



Cross Section

Impact Resistance



Energy Savings



No Bars



Protection from Insects



Air Flow and Circulation



Appealing Design



60% UV Blockage



Easy Entry and Exit



and Custom Made



















CRL SECURITY SCREEN™ DOOR APPLICATIONS




CRL SECURITY SCREEN™ DOUBLE/SINGLE SLIDING DOORS

CRL Security Screen™ Double/Single Sliding Patio Doors can protect either the single sliding glass door or both glass panels. Double Security Patio Doors protect the sliding glass door and the stationary glass door panel from intruders. Double and Single Security Doors have a three-point latching system with one simple locking action. CRL Security Screen™ Patio Doors filter out 60% of the sun's harmful U.V. rays. Both the Single and Double Security Doors are available in an aluminum frame surround system that reduces installation time.



CRL SECURITY SCREEN™ FRENCH SECURITY DOORS

CRL Security Screen™ French Doors provide security with elegance and air flow for swinging door applications. CRL Security Screen™ French Door Systems have two operating doors with no center post when both doors are open, providing an unobstructed view. CRL Security Screen™ French Doors can be designed for a left or right active operating door with the security of the inactive door locked in place. These specially designed multi-latching point doors are made strong and durable to provide years of trouble-free protection.





Powder Coat Warranty
Five Years From
Date of Original
Installation on Mesh

Visit our web sites at crlaurence.com
to learn more about
CRL Security Screen™.
To speak with a
CRL Security Screen™
Systems Technician,
please call
(800) 421-6144,
and ask for Ext. 7520.

CRL SECURITY SCREEN™ HINGED SECURITY DOORS

CRL Security Screen™ Hinged Doors are often the first line of defense to protect you and your property. CRL Security Screen™ Hinged Doors are available to accommodate a wide range of swinging door applications, either in an interior or exterior mount configuration. All CRL Security Screen™ Doors are manufactured with 316 marine grade black powder coated stainless steel mesh. CRL Security Screen™ Doors are architecturally designed to easily incorporate into aluminum, vinyl, or wood framed openings, for both new and existing structures.





CRL SECURITY SCREEN™ FIXED WINDOW SECURITY SCREENS

CRL Security Screen™ Fixed Window Security Screens are the ideal solution to cover and protect non-opening windows. CRL Security Screen™ Fixed Window Security Screens feature a concealed fastening system and can be installed on the interior or exterior. The slim frame of the CRL Security Screen™ Fixed Window Security Screen allows the screen to blend with any architecture. CRL Security Screen™ Fixed Window Security Screens offer flexibility for mounting on new and existing structures. Applications include: schools, day care centers, psychiatric and detox centers, government

CRL SECURITY SCREEN™ KEYED LOCKING WINDOW SCREENS

buildings, adult care facilities, and private residences.

CRL Security Screen™ Keyed Locking Window Screens provide keyed access for window cleaning while providing a secure, tamper resistant keyed locking system. Screens are designed to be an inside mount or surface mount system on fixed, non-operable glass panels only.





CRL SECURITY SCREEN™ QUICK ESCAPE WINDOW SCREENS

CRL Security Screen™ Quick Escape Window Screens have an easy release push mechanism that also acts as a secure, tamper resistant device that locks the screen closed for peace of mind. Quick Escape Window Screens are designed to be an inside mount or surface mount system.




CRL SECURITY SCREEN™ WARRANTIES





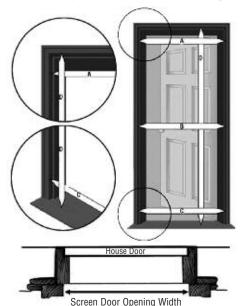
- Powder Coating Color Warranty* for a period of five years from the date of original installation on mesh and sash panels.
- Hardware Warranty* for a period of one year from the date of original installation on all hardware (hinges, door closers, locks, and rollers).
- * Terms and conditions apply.

Visit **crlaurence.com** to learn more about CRL Security Screen™. To speak with a CRL Security Screen™ Technician, please call (800) 421-6144 in the U.S., (877) 421-6144 from Canada, and ask for Ext. 7520.





CRL Hinged Steel and Vinyl Screen Doors



Hinged Door Worksheet
Measurement A (Width)
Measurement B (Width)
Measurement C (Width)
Measurement D (Height)
Specify width first, height second.

CRL Hinged Vinyl Screen Door Sizes

NOMINAL DOOR SIZE		WIDTH OPENING MIN.	HEIGHT OPENING MAX.	HEIGHT OPENING MIN.
30" x 80"	30-1/4"	29-1/4"	80-3/4"	79-1/4"
32" x 80"	32-1/4"	31-1/4"	80-3/4"	79-1/4"
36" x 80"	36-1/4"	35-1/4"	80-3/4"	79-1/4"

CRL Hinged Steel Screen Door Sizes

NOMINAL DOOR SIZE	WIDTH OPENING MAX.	WIDTH OPENING MIN.	HEIGHT OPENING MAX.	HEIGHT OPENING MIN.
30" x 80"	30-1/4"	29-1/4"	80-1/4"	79-1/4"
32" x 80"	32-1/4"	31-1/4"	80-1/4"	79-1/4"
36" x 80"	36-1/4"	35-1/4"	80-1/4"	79-1/4"

Measure the opening width (horizontally) as shown. Take three measurements, one across the top, middle and bottom of the door (A, B, C). Record the smallest dimension.

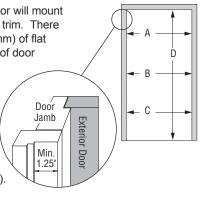
Measure the opening height (vertically) as shown (D). Record the smallest dimension. Write down measurements.

Note: Place the screen door near the opening of where the door is to be hung. Make sure the front of the door is facing the outside. (Screen wire will be on inside of door)

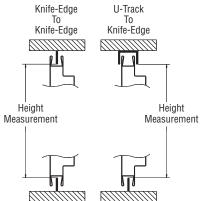
CRL Steel Security Screen Door

Your Steel Security Screen Door will mount on the surface of your existing trim. There must be at least 1-1/4" (31.8 mm) of flat surface on both sides and top of door frame to mount to.

- Measure Width: At top (A), center (B), and bottom (C). Use the smallest measurement
- Measure Height: At both sides of opening from threshold to door header (D).







Calculate Net Door Size Width and Height: Door Width is Equal to Width of Sliding Door.

Door Height is Equal to Height Measurement Less 3/4" (19 mm).

This Will Be Net Size:

Width_____ Color____

Height_____ Door ___

CRL Single Door Display

- Fully Assembled
- All Welded Steel Construction
- Holds One Door



CAT. NO.	ТҮРЕ
11162020	Standard/Screen
11162002	Security Doors

Minimum order: 1 each. NOTE: Display door not included.

CRL Double Door Display

- Fully Assembled
- All Welded Steel Construction
- Holds Up to Two Doors



CAT. NO.	ТҮРЕ
21162020 21162002	Standard/Screen Security Doors

Minimum order: 1 each. NOTE: Display doors not included.

CRL Ten Door Display

- Fully Assembled
- All Welded Steel Construction
- Holds Up to Ten Doors of Any Type

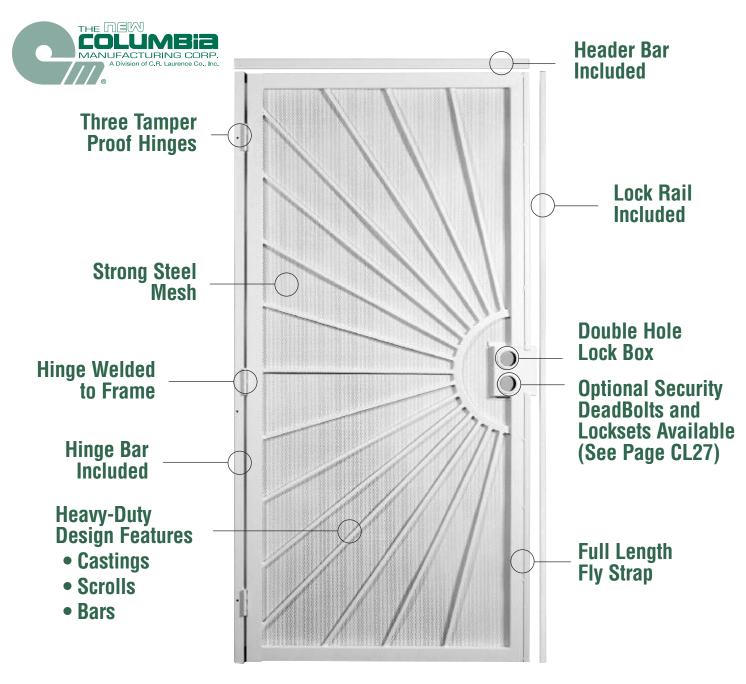
All Necessary Mounting Hardware Included



CAT. NO.	ТҮРЕ
101162020	Universal
Minimum orders 1 and MOTEs Display doors not included	



C.R. LAURENCE COMPANY





Each door and mesh is made from harden steel. We use an extra thick powder coat to insure the finish will last for years in any weather condition.

crlaurence.com



Each of our doors is built for security. Each door has a full length intruder resistant fly strap and three tamper proof butt hinges.



Each of our security doors is built with the finest materials and casting available.

Deadbolts and Locksets are Sold Separately

See Page CL27.


CRL Magnum Steel Security Screen Doors

• Durable Powder Coat Paint Finish

Reversible for Left or Right Handed Openings

• Three Tamper Proof Security Butt Hinges

• Decorative Scroll Work Design









CRL Columbia Security Doors are engineered to the toughest standards with commercial grade all steel construction. They provide some of the most durable security doors available, with several designs to choose from. Each door features 24 gauge expanded mesh, double hole security lock boxes with extended plates and full length flystraps that do not impede the door's security. Frame size is 3/4" (19 mm) x 3/4" (19 mm).



CAT. NO.	COLOR	WIDTH	HEIGHT	PACK QTY.
25160200	White	30" (762 mm)	80" (2.03 m)	1
25160201	White	32" (813 mm)	80" (2.03 m)	1
25160202	White	36" (914 mm)	80" (2.03 m)	1
25160220	Navajo	30" (762 mm)	80" (2.03 m)	1
25160221	Navajo	32" (813 mm)	80" (2.03 m)	1
25160222	Navajo	36" (914 mm)	80" (2.03 m)	1
25160210	Black	30" (762 mm)	80" (2.03 m)	1
25160211	Black	32" (813 mm)	80" (2.03 m)	1
25160212	Black	36" (914 mm)	80" (2.03 m)	1

Minimum order: 1 each. All CRL Steel Security Screen Doors can be combined for quantity pricing.



CRL Gibraltar Steel Security Screen Doors

- High End Decorative Design
- Durable Powder Coat Paint Finish
- Double Hole Security Lock Box With Extended Plate
- Deadbolts and Locksets Sold Separately (See Page CL27)

The CRL Gibraltar Security Door features two new mottled specialty finishes which are: Silverado and Bronze. These doors also include 24 gauge expanded mesh, double hole security lock boxes with extended plates and full length fly straps that do not impede the door's security.

CAT. NO.	COLOR	WIDTH	HEIGHT	PACK QTY.
28180301	White	32" (813 mm)	80" (2.03 m)	1
28180302	White	36" (914 mm)	80" (2.03 m)	1
28180311	Black	32" (813 mm)	80" (2.03 m)	1
28180312	Black	36" (914 mm)	80" (2.03 m)	1
28180361	Navajo	32" (813 mm)	80" (2.03 m)	1
28180362	Navajo	36" (914 mm)	80" (2.03 m)	1
28180341	Silverado	32" (813 mm)	80" (2.03 m)	1
28180342	Silverado	36" (914 mm)	80" (2.03 m)	1
28180351	Bronze	32" (813 mm)	80" (2.03 m)	1
28180352	Bronze	36" (914 mm)	80" (2.03 m)	1

Minimum order: 1 each. All CRL Steel Security Doors can be combined for quantity pricing



Frame size 1" (25 mm) x 2" (51 mm)





CRL Gibraltar Steel Security Door Inserts

CRL Steel Security Door Inserts allow you to personalize your 36" (914 mm) Gibraltar Security Door. Quick and easy to install, inserts are available in eight different style choices.

NOTE: Used on the 36" Gibraltar security door only. All are laser cut heavy gauge steel with thick powder coating for durability and long lasting finish.

CAT. NO.	STYLE	COLOR	WIDTH	PACK QTY.
28005002	American Flag	White	36" (914 mm)) 1
28005005	American Flag	Black	36" (914 mm)) 1
28005008	American Flag	Almond	36" (914 mm)) 1
28004002	Bienvenido	White	36" (914 mm)) 1
28004005	Bienvenido	Black	36" (914 mm)) 1
28004008	Bienvenido	Almond	36" (914 mm)) 1
28008002	Coyote	White	36" (914 mm)) 1
28008005	Coyote	Black	36" (914 mm)) 1
28009005	Kokepelli	Black	36" (914 mm)) 1
28007002	Sunrise	White	36" (914 mm)) 1
28007005	Sunrise	Black	36" (914 mm)) 1
28006002	Palm Tree	White	36" (914 mm)) 1
28006005	Palm Tree	Black	36" (914 mm)) 1
28001002	Texan	White	36" (914 mm)) 1
28002005	Texan	Black	36" (914 mm)) 1
28003002	Welcome	White	36" (914 mm)) 1
28003005	Welcome	Black	36" (914 mm)) 1

Minimum order: 1 each. All CRL Steel Security Door Inserts can be combined for quantity pricing.

crlaurence.com








COYOTE



TEXAN

usalum.com





BIENVENIDO



KOKEPELLI



PALM TREE



WELCOME



CRL Gibraltar Steel Security Sidelites

- Designed to Match Gibraltar Steel **Security Doors**
- Durable Powder Coat Finish
- Exterior Installation
- All Welded Steel Construction

CRL Gibraltar Steel Security Sidelites are all welded steel construction for strength and durability. Security sidelights offer an elegant upgrade for your home while providing reliable protection from break-ins. They are simple to install using common household tools and easy to maintain. NOTE: Sidelites do not have perforated mesh.

CAT. NO.	COLOR	WIDTH	HEIGHT	PACK QTY.
2810800202 2810800502		9-3/4" (247 mm) 9-3/4" (247 mm)	75" (1.9 m) 75" (1.9 m)	2 2

Minimum order: 1 pack. Sidelites can be combined for quantity pricing









CRL Magnum Steel Security Sidelites

- Designed to Match Magnum Steel **Security Doors**
- Durable Powder Coat Finish
- Exterior Installation
- All Welded Steel Construction

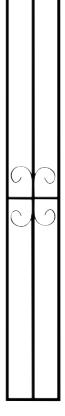
CRL Magnum Steel Security Sidelites are all welded steel construction for strength and durability. Security sidelites offer an elegant upgrade for your home while providing reliable protection from break-ins. They are simple to install using common household tools and easy to maintain. NOTE: Sidelites do not have perforated mesh.

CAT. NO.	COLOR	WIDTH	HEIGHT	PACK QTY.
2910800202		9-3/4" (247 mm)	75" (1.9 m)	2
2910800502		9-3/4" (247 mm)	75" (1.9 m)	2

Minimum order: 1 pack. Sidelites can be combined for quantity pricing



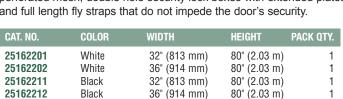




CRL Belvedere Steel Security Screen Doors

- Diecast Scroll Design Feature
- Durable Powder Coat Paint Finish
- Reversible for Left or Right Handed Openings
- Three Tamper Proof Security Butt Hinges
- Deadbolts and Locksets Sold Separately (See Page CL27)
- Custom Sizes Available on Request


CRL Columbia Security Doors are engineered to the toughest standards with commercial grade all-steel construction. CRL Columbia provides some of the most durable security doors available, with several designs to choose from. Each door features 24 gauge perforated mesh, double hole security lock boxes with extended plates and full length fly straps that do not impede the door's security.



Minimum order: 1 each. All CRL Security Screen Doors can be combined for quantity pricing.



Frame size 1" (25.4 mm) x 1" (25.4 mm)





CRL Belvedere French Steel Security Screen Doors

- High End Decorative Design
- Durable Powder Coat Paint Finish
- Reversible Double Hole Security Lock Box With Extended Plate for Left or Right Handing
- Deadbolts and Locksets Sold Separately (See Page CL27)

CRL Columbia Security Doors are engineered to the toughest standards with commercial grade all-steel construction. CRL Columbia provides some of the most durable security doors available, with several designs to choose from. Each door features 24 gauge perforated mesh, double hole security lock boxes with extended plates and full length fly straps that do not impede the door's security.

CAT. NO.	COLOR	WIDTH	HEIGHT	PACK QTY.
251622020	White	60" (1.52 m)	80" (2.03 m)	1 Pair
251622021	White	64" (1.63 m)	80" (2.03 m)	1 Pair
251622022	White	72" (1.83 m)	80" (2.03 m)	1 Pair
251622120	Black	60" (1.52 m)	80" (2.03 m)	1 Pair
251622121	Black	64" (1.63 m)	80" (2.03 m)	1 Pair
251622122	Black	72" (1.83 m)	80" (2.03 m)	1 Pair
251622220	Navajo	60" (1.52 m)	80" (2.03 m)	1 Pair
251622221	Navajo	64" (1.63 m)	80" (2.03 m)	1 Pair
251622222	Navajo	72" (1.83 m)	80" (2.03 m)	1 Pair

Minimum order: 1 pair. All CRL Steel Security Screen Doors can be combined for quantity pricing

crlaurence.com





Frame size 1" (25.4 mm) x 1" (25.4 mm)







CRL Sunset Steel Multi-Bar Security Screen Doors

- Decorative Design
- Three Tamper Proof Security Butt Hinges
- Durable Powder Coat Paint Finish
- Custom Sizes Available on Request
- Deadbolts and Locksets Sold Separately (See Page CL27)

CRL Columbia Security Doors are engineered to the toughest standards with commercial grade all-steel construction. CRL Columbia provides some of the most durable security doors available, with several designs to choose from. Each door features 24 gauge perforated mesh, double hole security lock boxes with extended plates and full length fly straps that do not impede the door's security.

CAT. NO.	COLOR	WIDTH	HEIGHT	PACK QTY.
25163201	White	32" (813 mm)	80" (2.03 m)	1
25163202	White	36" (914 mm)	80" (2.03 m)	1
25163211	Black	32" (813 mm)	80" (2.03 m)	1
25163212	Black	36" (914 mm)	80" (2.03 m)	1
25163221	Navajo	32" (813 mm)	80" (2.03 m)	1
25163222	Navajo	36" (914 mm)	80" (2.03 m)	1

Minimum order: 1 each. All CRL Steel Security Screen Doors can be combined for quantity pricing.



Frame size 1" (25.4 mm) x 2" (50.8 mm)





CRL Sunset French Steel **Security Screen Doors**

- High End Decorative Design
- Durable Powder Coat Paint Finish
- Three Tamper Proof Security **Butt Hinges Per Door**
- Reversible Double Hole Security Lock Box with Extended Plate for Left or Right Handing
- Deadbolts and Locksets Sold Separately (See Page CL27)

CRL Columbia Security Doors are engineered to the toughest standards with commercial grade all-steel construction. CRL Columbia provides some of the most durable security doors available, with several designs to choose from. Each door features 24 gauge perforated mesh, double hole security lock boxes with extended plates and full length fly straps that do not impede the door's security.

CAT. NO.	COLOR	WIDTH	HEIGHT	PACK QTY.
251632020	White	60" (1.52 m)	80" (2.03 m)	1 Pair
251632021	White	64" (1.63 m)	80" (2.03 m)	1 Pair
251632022	White	72" (1.83 m)	80" (2.03 m)	1 Pair
251632120	Black	60" (1.52 m)	80" (2.03 m)	1 Pair
251632121	Black	64" (1.63 m)	80" (2.03 m)	1 Pair
251632122	Black	72" (1.83 m)	80" (2.03 m)	1 Pair
251632220	Navajo	60" (1.52 m)	80" (2.03 m)	1 Pair
251632221	Navajo	64" (1.63 m)	80" (2.03 m)	1 Pair
251632222	Navajo	72" (1.83 m)	80" (2.03 m)	1 Pair

Minimum order: 1 pair. All CRL Steel Security Screen Doors can be combined for quantity pricing



Frame size 1" (25.4 mm) x 2" (50.8 mm)







CRL Atlas Steel Security Screen Doors

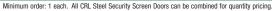
- Decorative 'C' Scroll Design
- Intruder Resistant Full Length Fly Strap
- Three Tamper Proof Security Butt Hinges
- Durable Powder Coat Paint Finish
- Reversible for Left or Right Handed **Openings**
- Deadbolts and Locksets Sold Separately (See Page CL27)



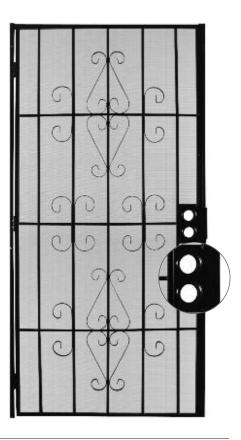
Frame size 3/4" (19 mm) x 3/4" (19 mm)

CRL Columbia Security Doors are engineered to the toughest standards with commercial grade all-steel construction. CRL Columbia provides some of the most durable security doors available, with several designs to choose from. Each door features 24 gauge expanded mesh, double hole security lock boxes with extended plates and full length fly straps that do not impede the door's security.

CAT. NO.	COLOR	WIDTH	HEIGHT	PACK QTY.
25161202	White	36" (914 mm)	80" (2.03 m)	1
25161212	Black	36" (914 mm)	80" (2.03 m)	







CRL Atrium Steel Security Screen Doors

- High End Decorative Design
- Durable White Powder Coat Paint Finish and Black Mesh
- Reversible Double Hole Security Lock Box With Extended Plate for Left or Right Handing
- Three Tamper Proof Security Butt Hinges
- Deadbolts and Locksets Sold Separately (See Page CL27)



Frame size 1" (25.4 mm) x 2" (50.8 mm)

CRL Columbia Security Doors are engineered to the toughest standards with commercial grade all-steel construction. CRL Columbia provides some of the most durable security doors available, with several designs to choose from. Each door features 24 gauge perforated mesh, and full length fly straps that do not impede the door's security.

CAT. NO.	COLOR	WIDTH	HEIGHT	PACK QTY.
25170202	White	36" (914 mm)	80" (2.03 m)	1
Minimum order: 1 each. All CRL Steel Security Screen Doors can be combined for quantity pricing.				

crlaurence.com





crlaurence.ca

CRL Nemesis Steel Security Screen Doors

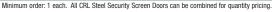
- Durable Powder Coat Paint Finish
- Reversible for Left or Right **Handed Openings**
- Three Tamper Proof Security **Butt Hinges**
- State of the Art Laser-Cut Design
- Deadbolts and Locksets Sold Separately (See Page CL27)




Frame size 1" (25.4 mm) x 2" (50.8 mm)

CRL Columbia Security Doors are engineered to the toughest standards with commercial grade all-steel construction. We provide some of the most durable security doors available, with several designs to choose from. Each door features 24 gauge perforated mesh, double hole security lock boxes with extended plates and full length fly straps that do not impede the door's security.

CAT. NO.	COLOR	WIDTH	HEIGHT	PACK/QTY.
28180602	White	36" (914 mm)	80" (2.03 m)	1







CRL Anniston Steel **Security Screen Doors**

- High End Decorative Design
- Durable Powder Coat Paint Finish
- Double Hole Security Lock Box With Extended Plate
- State of the Art Laser-Cut Design
- Deadbolts and Locksets Sold Separately (See Page CL27)



1" (25.4 mm) x 2" (50.8 mm)


CRL Columbia Security Doors are engineered to the toughest standards with commercial grade all-steel construction. Unique Laser-Cut Design offers a contemporary look not usually associated with a security door. CRL Columbia provides some of the most durable security doors available. Each door features 24 gauge perforated mesh, double hole security lock boxes with extended plates and full length fly straps that do not impede the door's security.

CAT. NO.	COLOR	WIDTH	HEIGHT	PACK/QTY.
28190902	White	36" (914 mm)	80" (2.03 m)	1

Minimum order: 1 each. All CRL Steel Security Screen Doors can be combined for quantity pricing







C.R. LAURENCE COMPANY

CRL Compass Steel Security Screen Doors

- Durable Powder Coat Paint Finish
- Reversible for Left or Right **Handed Openings**
- Three Tamper Proof Security **Butt Hinges**
- State of the Art Laser-Cut Design
- Deadbolts and Locksets Sold Separately (See Page CL27)



Frame size 1" (25.4 mm) x 2" (50.8 mm)

CRL Columbia Security Screen Doors are engineered to the toughest standards with commercial grade all-steel construction. CRL Columbia provides some of the most durable security doors available, with several designs to choose from. Each door features 24 gauge perforated mesh, double hole security lock boxes with extended plates and full length fly straps that do not impede the door's security.

CAT. NO.	COLOR	WIDTH	HEIGHT	PACK QTY.
28200902	White	36" (914 mm)	80" (2.03 m)	1

Minimum Order: 1 each. All CRL Steel Security Doors can be combined for quantity pricing.



CRL Cherokee Steel Security Screen Doors

- Extra Wide Frames for Added Strength
- Durable Powder Coat Paint Finish
- Three Tamper Proof Security Butt Hinges
- Deadbolts and Locksets Sold Separately (See Page CL27)
- Custom Sizes Available on Request




Frame size 1" (25.4 mm) x 2" (50.8 mm)

CRL Columbia Security Screen Doors are engineered to the toughest standards and made with heavy-duty commercial grade steel. Each door features 24 gauge perforated mesh, double hole security lock boxes with extended plates, and full length fly straps that do not impede the door's security. Security Doors can be positioned for left or right hand openings. In addition, an adjustable side rail and top bar are included to allow for the perfect secure fit.

CAT. NO.	COLOR	WIDTH	HEIGHT	PACK QTY.
25166201	White	32" (813 mm)	80" (2.03 m)	
25166202	White	36" (914 mm)	80" (2.03 m)	
25166221	Navajo	32" (813 mm)	80" (2.03 m)	
25166222	Navajo	36" (914 mm)	80" (2.03 m)	

Minimum Order: 1 each. All CRL Steel Security Doors can be combined for quantity pricing.

crlaurence.com





crlaurence.ca

CRL Calypso Steel Security Screen Doors

- Durable Powder **Coat Paint Finish**
- Reversible for Left or Right **Handed Openings**
- Three Tamper **Proof Security Butt Hinges**
- Expanded Metal Mech



Frame size 1" x 2"

Mictal Micsil			4 mm) x (50.8 mm)
CAT. NO.	COLOR	WIDTH	HEIGHT
25169202	White	36" (914 mm)	80" (2.03 m)
25169222	Almond	36" (914 mm)	80" (2.03 m)

Minimum order: 1 each. All CRL Steel Security Screen Doors can be combined for quantity pricing. Deadbolts and Locksets sold separately, see page CL27.

CRL Essex Steel Security Screen Doors

- Durable Powder **Coat Paint Finish**
- Reversible for Left or Right Handed **Openings**
- Perforated Mesh and Intruder **Resistant Strip**



Frame size 1" x 2" (25.4 mm) x (50.8 mm)

CAT. NO.	COLOR	WIDTH	HEIGHT
25174212	Black	36" (914 mm)	80" (2.03 m)

Minimum order: 1 each All CRI Steel Security Screen Doors can be combined for quantity pricing. Deadbolts and Locksets sold separately, see page CL27.

CRL Royale Steel Security Screen Doors

- Durable Powder **Coat Paint Finish**
- Reversible for Left or Right **Handed Openings**
- Three Tamper **Proof Security Butt Hinges**

Expanded Metal Mesh



Frame size 1" x 1" (25.4 mm) x (25.4 mm)

CAT. NO.	COLOR	WIDTH	HEIGHT
		36" (914 mm) 36" (914 mm)	80" (2.03 m) 80" (2.03 m)
Minimum order:	1 each. All C	RL Steel Security Screen	Doors can be combined

for quantity pricing. Deadbolts and Locksets sold separately, see page CL27

CRL Garrison Steel Security Screen Doors

- Durable Powder Coat Paint Finish
- Reversible for Left or Right **Handed Openings**
- Three Tamper Proof 8

	Butt Hinges forated Mesh	Frame size 1" x 2" (25.4 mm) x (50.8 mm)		
CAT. NO.	COLOR	WIDTH	HEIGHT	
25173202	White	36" (914 mm)	80" (2.03 m)	
Minimum order: 1 each. All CRL Steel Security Screen Doors can be combined for quantity pricing. Deadbolts and Locksets sold separately, see page CL27.				

CRL Vineyard Steel Security Screen Doors Reversible for Left or **Right Handed Openings**

- Intruder Resistant Full **Length Fly Strap**
- Three Hinges and Perforated Mesh

Frame size 1" x 2" (25.4 mm) x (50.8 mm)



CAT. NO.	COLOR	WIDTH	HEIGHT
25171202	White	36" (914 mm)	80" (2.03 m)
Minimum order, 1 oceb	All CDI Ctool Coougity	Caroon Doors oon he combined for quantity prining	

Minimum order: 1 each. All CRL Steel Security Screen Doors can be combined for quantity pricing Deadbolts and Locksets sold separately, see page CL27.

CRL One Way Screw Tool

 For Installing One Way



CAT. NO.	PACK
50631250	Single
Minimum order: 1 each	

CRL Security Door One Way Screws

- Designed for Security
- Use with Most **Drills or Drivers**
- Assists in Installation





Black

CAT. NO.	COLOR	PACK QTY.
50252100	Black	8 Screws
50252050	Navajo	8 Screws
50252090	White	8 Screws
50252040	Silverado	8 Screws
50252010	Bronze	8 Screws
Minimum order: 1 pack.		

CRL Security Door Sweeps





- Easy to Install
- Thick Rubber Sweep





CAT. NO.	COLOR	WIDTH	PACK QTY.
50250020	Black	36" (914 mm)	1
50250050	Navajo	36" (914 mm)	1
50250090	White	36" (914 mm)	1
50250065	Silverado	36" (914 mm)	1
50250015	Bronze	36" (914 mm)	1

Minimum order: 1 each



CL26 |

CRL Steel Security Door Combination Lock Sets

CRL Niagara Deadbolt and Lever Sets



CAT. NO. CLL2SN



Polished Brass

CAT. NO. CLL2BR

Deadbolt Features:

Door Range 1-3/8" (34.9 mm) to 1-3/4" (44.5 mm) Back Set Adjustable 2-3/8" (60.3 mm) or 2-3/4" (69.9 mm) **Deadbolt** 1" (25.4 mm) x 2-1/4" (57.2 mm), square corner faceplate, 7/8" (22.2 mm) housing diameter, 1" (25.4 mm) throw with anti-saw roller bar for added security Strike 1" (25.4 mm) x 2-1/4" (57.1 mm) square corner Key Cylinder Schlage (SCC) keyway Keys Two nickel silver cut keys per lock

Lever Features:

crlaurence.com

Door Range 1-3/8" (34.9 mm) to 1-3/4" (44.5 mm) **Back Set** Adjustable 2-3/8" (60.3 mm) or 2-3/4" (69.9 mm) **Latch** 1" (25.4 mm) x 2-1/4" (57.2 mm), square corner and radius faceplate, 7/8" (22.2 mm) housing diameter, 1/2" (12.7 mm) throw

Strike 1-5/8" (41.3 mm) x 2-1/4" (57.2 mm) square corner, full lip

Key Cylinder Schlage (SCC) keyway Keys Two nickel silver cut keys per lock Certification Meets ANSI 156.2, Series 4000, Grade 3 For Use On All CRL Steel **Security Screen Doors**

CRL Parkland Deadbolt and Knob Sets





CAT. NO. CLK2SN

Oil Rubbed Bronze





CAT. NO. CLK20RB

Polished Brass





CAT. NO. CLK2BR

Deadbolt Features:

Door Range 1-3/8" (34.9 mm) to 1-3/4" (44.5 mm) **Back Set** Adjustable 2-3/8" (60.3 mm) or 2-3/4" (69.9 mm) Deadbolt 1" (25.4 mm) x 2-1/4" (57.2 mm), square corner faceplate, 7/8" (22.2 mm) housing diameter, 1" throw with anti-saw roller bar for added security Strike 1" (25.4 mm) x 2-1/4" (57.1 mm) square corner

Key Cylinder Schlage (SCC) keyway

Keys Two nickel silver cut keys per lock

Knob Features:

Door Range 1-3/8" (34.9 mm) to 1-3/4" (44.5 mm) **Back Set** Adjustable 2-3/8" (60.3 mm) or 2-3/4" (69.9 mm) **Latch** 1" (25.4 mm) x 2-1/4" (57.2 mm), square corner and radius faceplate, 7/8" (22.2 mm) housing diameter, 1/2" (12.7 mm) throw

Strike 1-5/8" (41.3 mm) x 2-1/4" (57.2 mm) square corner, full lip

Key Cylinder Schlage (SCC) keyway Keys Two nickel silver cut keys per lock

crlaurence.ca

Minimum order: 1 set. All Deadholt Sets can be combined for quantity pricing







Our patented one piece construction technique makes our doors the strongest on the market.



Scratch resistant epoxy finish allows our door finish to last a lifetime. No need to ever paint.



Pneumatic door closer and installation hardware included.

U.S. Patent No. 5,628,114

CRL Bravo Hinged Steel Screen Doors

- Patented 5/8" (15.9 mm) One-Piece Unitized **Roll Formed Frame Construction Technique**
- Mechanically Secured Corners
- Charcoal Fiberglass 18 x 16 Mesh
- Pneumatic Door Closer and Installation Hardware Included
- Custom Sizes Available on Request

CRL Hinged Steel Screen Doors feature scratch resistant polyester painted finishes over hot-dipped galvanized steel allowing our finish to last a lifetime with no need to ever paint. They also have a separate hinge-bar for easy handing choices and like the bottom expanders, allow for the perfect fit every time.

CAT. NO.	COLOR	WIDTH	HEIGHT	PACK QTY.
2011003104	White	32" (813 mm)	80" (2.03 m)	4
2011003204	White	36" (914 mm)	80" (2.03 m)	4
2011004104	Gray	32" (813 mm)	80" (2.03 m)	4
2011004204	Gray	36" (914 mm)	80" (2.03 m)	4
2011005104	Bronze	32" (813 mm)	80" (2.03 m)	4
2011005204	Bronze	36" (914 mm)	80" (2.03 m)	4


Minimum order: 4 each. All CRL Steel Screen Doors can be combined for quantity pricing.



U.S. Patent No. 5 628 114







CRL Pioneer KBS Hinged Steel Screen Doors

- Patented 5/8" (15.9 mm) One-Piece Unitized **Roll Formed Frame Construction Technique**
- Mechanically Secured Corners
- Charcoal Fiberglass 18 x 16 Mesh
- Pneumatic Door Closer and Installation Hardware Included

CRL Hinged Steel Screen Doors feature scratch resistant polyester painted finishes over hot-dipped galvanized steel allowing our finish to last a lifetime with no need to ever paint. They also have a separate hinge-bar for easy handing choices and like the bottom expanders, allow for the perfect fit every time.

CAT. NO.	COLOR	WIDTH	HEIGHT	PACK QTY.
2012060104 2012060204 2012042104 2012042204 2012050104 2012050204	White White Gray Gray Bronze Bronze	32" (813 mm) 36" (914 mm) 32" (813 mm) 36" (914 mm) 32" (813 mm) 36" (914 mm)	80" (2.03 m) 80" (2.03 m) 80" (2.03 m) 80" (2.03 m) 80" (2.03 m) 80" (2.03 m)	4 4 4 4 4

Minimum order: 4 each. All CRL Steel Screen Doors can be combined for quantity pricing

crlaurence.com



U.S. Patent No. 5,628,114





usalum.com



CRL Steelbreeze Hinged Steel Screen Doors

- Patented 5/8" (15.9 mm) One-Piece Unitized **Roll Formed Frame Construction Technique**
- Mechanically Secured Corners
- Charcoal Fiberglass 18 x 16 Mesh
- Pneumatic Door Closer and Installation Hardware Included
- Custom Sizes Available on Request

CRL Hinged Steel Screen Doors feature scratch resistant polyester painted finishes over hot-dipped galvanized steel, allowing our finish to last a lifetime with no need to ever paint. They also have a separate hinge-bar for easy handing choices. The bottom expanders allow for a perfect fit every time.

CAT. NO.	COLOR	WIDTH	HEIGHT	PACK QTY.
2013109104	White	32" (813 m)	80" (2.03 m)	4
2013109204	White	36" (914 m)	80" (2.03 m)	4
2013105104	Navajo	32" (813 m)	80" (2.03 m)	4
2013105204	Navajo	36" (914 m)	80" (2.03 m)	4
2013108104	Bronze	32" (813 m)	80" (2.03 m)	4
2013108204	Bronze	36" (914 m)	80" (2.03 m)	4


Minimum order: 4 each. All CRL Steel Screen Doors can be combined for quantity pricing.



U.S. Patent No. 5,628,114







CRL Steelbreeze Hinged French Steel Screen Doors

- Patented 5/8" (15.9 mm) One-Piece **Unitized Roll Formed Frame Construction Technique**
- Mechanically Secured Corners
- Charcoal Fiberglass 18 x 16 Mesh
- Pneumatic Door Closer and Installation Hardware Included



U.S. Patent No. 5.628.114



CRL Hinged Steel Screen Doors feature scratch resistant polyester painted finishes over hot-dipped galvanized steel, allowing our finish to last a lifetime with no need to ever paint. They also have a separate hinge-bar for easy handing choices. The bottom expanders allow for a perfect fit every time.

CAT. NO.	COLOR	WIDTH	HEIGHT	PACK QTY.
20131092099	White	60" (1.52 m)	80" (2.03 m)	1 Pair
20131092199	White	64" (1.62 m)	80" (2.03 m)	1 Pair
20131092299	White	72" (1.83 m)	80" (2.03 m)	1 Pair
20131052099	Navajo	60" (1.52 m)	80" (2.03 m)	1 Pair
20131052199	Navajo	64" (1.62 m)	80" (2.03 m)	1 Pair
20131052299	Navajo	72" (1.83 m)	80" (2.03 m)	1 Pair
20131082099	Bronze	60" (1.52 m)	80" (2.03 m)	1 Pair
20131082199	Bronze	64" (1.62 m)	80" (2.03 m)	1 Pair
20131082299	Bronze	72" (1.83 m)	80" (2.03 m)	1 Pair

Minimum order: 1 pair. All CRL Steel Screen Doors can be combined for quantity pricing.









CRL Oakhurst Hinged Steel Screen Doors

- Patented 5/8" (15.9 mm) One-Piece Unitized **Roll Formed Frame Construction Technique**
- Mechanically Secured Corners
- Charcoal Fiberglass 18 x 16 Mesh
- Pneumatic Door Closer and Installation Hardware Included



U.S. Patent No. 5,628,114





CRL Hinged Steel Screen Doors feature scratch resistant polyester painted finishes over hot-dipped galvanized steel, allowing our finish to last a lifetime with no need to ever paint. They also have a separate hinge-bar for easy handing choices. The bottom expanders allow for a perfect fit every time.

CAT. NO.	COLOR	WIDTH	HEIGHT	PACK QTY.
2013559104	Bronze	32" (813 mm)	80" (2.03 m)	4
2013559204	Bronze	36" (914 mm)	80" (2.03 m)	







CRL Regal Hinged Steel Screen Doors

- Patented 5/8" (15.9 mm) One-Piece Unitized **Roll Formed Frame Construction Technique**
- Mechanically Secured Corners
- Charcoal Fiberglass 18 x 16 Mesh
- Pneumatic Door Closer and Installation Hardware Included



U.S. Patent No. 5,628,114



CRL Hinged Steel Screen Doors feature scratch resistant polyester painted finishes over hot-dipped galvanized steel, allowing our finish to last a lifetime with no need to ever paint. They also have a separate hinge-bar for easy handing choices. The bottom expanders allow for a perfect fit every time.

CAT. NO.	COLOR	WIDTH	HEIGHT	PACK QTY.
2016809204	White	36" (914 mm)	80" (2.03 m)	4
2016808204	Bronze	36" (914 mm)	80" (2.03 m)	

Minimum order: 4 each. All CRL Steel Screen Doors can be combined for quantity pricing



Bronze

CRL Colonial Hinged Steel Screen Doors

- Patented 5/8" (15.9 mm) One-Piece Unitized **Roll Formed Frame Construction Technique**
- Mechanically Secured Corners
- Charcoal Fiberglass 18 x 16 Mesh
- Pneumatic Door Closer and Installation Hardware Included

CRL Hinged Steel Screen Doors feature scratch resistant polyester painted finishes over hot-dipped galvanized steel. allowing our finish to last a lifetime with no need to ever paint. They also have a separate hinge-bar for easy handing choices. The bottom expanders allow for a perfect fit every time.



U.S. Patent No. 5,628,114





CAT. NO.	COLOR	WIDTH	HEIGHT	PACK QTY.
2015730104 2015730204	White White	32" (813 mm) 36" (914 mm)	80" (2.03 m) 80" (2.03 m)	4 4

Minimum order: 4 each. All CRL Steel Screen Doors can be combined for quantity pricing.

CRL Colonial Hinged French Steel Screen Doors

- Patented 5/8" (15.9 mm) One-Piece **Unitized Roll Formed Frame Construction Technique**
- Mechanically Secured Corners
- Charcoal Fiberglass 18 x 16 Mesh
- Pneumatic Door Closer and Installation Hardware Included



U.S. Patent No. 5,628,114




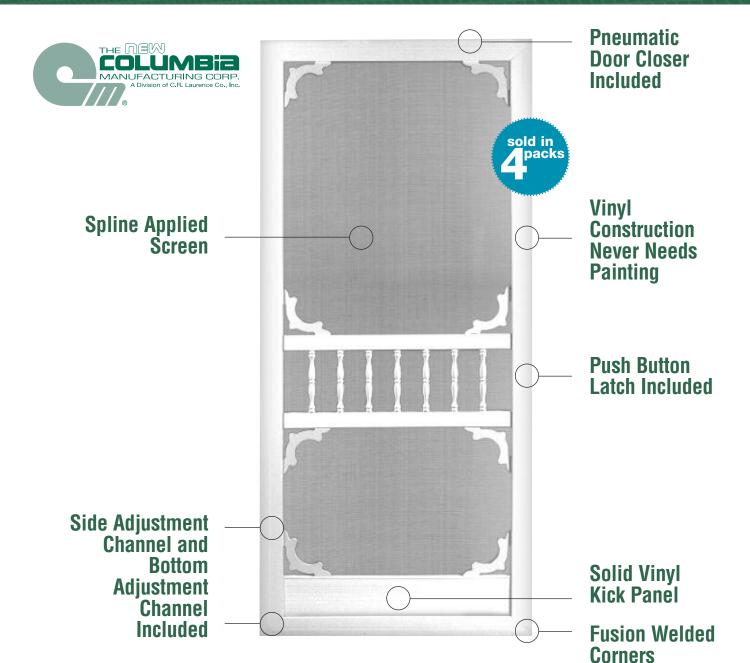
CRL Hinged Steel Screen Doors feature scratch resistant polyester painted finishes over hot-dipped galvanized steel, allowing our finish to last a lifetime with no need to ever paint. They also have a separate hinge-bar for easy handing choices. The bottom expanders allow for a perfect fit every time.




CAT. NO.	COLOR	WIDTH	HEIGHT	PACK QTY.
20157302099	White	60" (1.52 m)	80" (2.03 m)	1 Pair
20157302199	White	64" (1.62 m)	80" (2.03 m)	1 Pair
20157302299	White	72" (1.83 m)	80" (2.03 m)	1 Pair

Minimum order: 1 pair. All CRL Steel Screen Doors can be combined for quantity pricing.







All installation and mounting hardware is included with each vinyl screen door. Only basic tools are required for installation.

crlaurence.com



Vinyl screen doors incorporate a hinge bar, which eliminates the need of trimming to fit.



Our vinyl screen doors never need painting or finishing. Easy to maintain by just simply wiping off any dirt.

crlaurence.ca

CRL Salem Hinged Vinyl Screen Doors

- Vinyl Frame has Interior Webbing for **Maximum Support and Strength**
- Strong Fusion Welded Corners
- No Cutting Required
- No Special Tools Needed for Installation
- Charcoal Fiberglass 18 x 16 Mesh
- Pneumatic Door Closer and Installation Hardware Included





CRL Hinged Vinyl Screen Doors do not require cutting, never need painting, and will not peel, chip or splinter. Clean with soap and water for easy maintenance. They feature a separate hinge-bar for easy handing choices. The bottom expanders allow for a perfect fit every time. The door frame is 3" (76 mm) wide x 7/8" (22 mm) thick.

CAT. NO.	COLOR	WIDTH	HEIGHT	PACK QTY.
2616320104	White	32" (813 mm)	80" (2.03 m)	4 4
2616320204	White	36" (914 mm)	80" (2.03 m)	



CRL Verona Hinged Vinyl Screen Doors

Minimum order: 4 each. All CRL Vinyl Screen Doors can be combined for quantity pricing.

- Vinyl Frame has Interior Webbing for **Maximum Support and Strength**
- Strong Fusion Welded Corners
- Never Needs Painting
- Installation Hardware Included
- Charcoal Fiberglass 18 x 16 Mesh
- Pneumatic Door Closer and Installation Hardware Included
- Custom Sizes Available on Request





CRL Hinged Vinyl Screen Doors do not require cutting, never need painting, and will not peel, chip or splinter. Clean with soap and water for easy maintenance. They feature a separate hinge-bar for easy handing choices. The bottom expanders allow for a perfect fit every time. The door frame is 2" (51 mm) wide x 7/8" (22 mm) thick.

CAT. NO.	COLOR	WIDTH	HEIGHT	PACK QTY.
2616120104	White	32" (813 mm)	80" (2.03 m)	4
2616120204	White	36" (914 mm)	80" (2.03 m)	







C.R. LAURENCE COMPANY


Minimum order: 4 each. All CRL Vinyl Screen Doors can be combined for quantity pricing.

CRL Columbia Hinged Vinyl Screen Doors



- Vinyl Frame has Interior Webbing for **Maximum Support and Strength**
- Strong Fusion Welded Corners
- No Special Tools Required for Installation
- Reversible for Left and Right Handed Openings
- Charcoal Fiberglass 18 x 16 Mesh
- Pneumatic Door Closer and Installation Hardware Included





CRL Hinged Vinyl Screen Doors do not require cutting, never need painting, and will not peel, chip or splinter. Clean with soap and water for easy maintenance. They feature a separate hinged-bar for easy handing choices. The bottom expanders allow for a perfect fit every time. The door frame is 3" (76 mm) wide x 7/8" (22 mm) thick.

CAT. NO.	COLOR	WIDTH	HEIGHT	PACK QTY.
2616740104	White	32" (813 mm)	80" (2.03 m)	4
2616740204	White	36" (914 mm)	80" (2.03 m)	





CRL Sierra Hinged Vinyl Screen Doors



- Vinvl Frame has Interior Webbing for **Maximum Support and Strength**
- Strong Fusion Welded Corners
- Charcoal Fiberglass 18 x 16 Mesh
- Reversible for Left and Right Handed Openings
- No Special Tools Needed for Installation
- Pneumatic Door Closer and Installation Hardware Included



CRL Hinged Vinyl Screen Doors do not require cutting, never need painting, and will not peel, chip or splinter. Clean with soap and water for easy maintenance. They feature a separate hinged-bar for easy handing choices. The bottom expanders allow for a perfect fit every time. The door frame is 3" (76 mm) wide x 7/8" (22 mm) thick.


CAT. NO.	COLOR	WIDTH	HEIGHT	PACK QTY.
2616720104	White	32" (813 mm)	80" (2.03 m)	4
2616720204	White	36" (914 mm)	80" (2.03 m)	4

Minimum order: 4 each. All CRL Vinyl Screen Doors can be combined for quantity pricing.

crlaurence.com



crlaurence.ca





Superior Craftsmanship

Removable **Screen Insert** and Spline Applied Inserts on Some Models

Thick Finger-Jointed Wood Stiles Available on **Some Models**





sold in packs

1-1/8" (28.6 mm) Door Thickness

Hardware Sold Separately

Clear One Piece Stain Grade Wood Available on **Some Models**



Easy to Finish



We incorporate the best wood working techniques on the market - mortise and tenon construction. It is a proven way of construction that won't sag or fail over time.



All joints are sealed with a water resistant adhesive.



Each of our wood screen doors is made in the U.S.A, using superior craftsmanship in each door.

CRL Ashville Wood Screen Doors

- Mortise and Tenon **Corner Joints**
- Available in Finger-Jointed or **Clear Pine Construction**
- All Joints Sealed With Water **Resistant Adhesive**
- One Piece Removable Screen Insert
- Hardware Sold Separately (See Page CL40)

Profiles:	
Top Horizontal	2" (51 mm)
Bottom Horizontal	2" (51 mm)
Stiles	2" (51 mm)
Push Bar	2" (51 mm)
Kick Panel	7" (178 mm)
Vertical Bars	1" (25 mm)







CAT. NO.	WIDTH	HEIGHT	CONSTRUCTION	PACK QTY.
212310051104	32" (813 mm)	80" (2.03 m)	Finger-Jointed	4
212310051204	36" (914 mm)	80" (2.03 m)	Finger-Jointed	4
217310051104	32" (813 mm)	80" (2.03 m)	Clear	4
217310051204	36" (914 mm)	80" (2.03 m)	Clear	4
Minimum order: 4 each. All CRL Wood Screen Doors can be combined for quantity pricing.				

CRL Charleston Wood Screen Doors

- Mortise and Tenon **Corner Joints**
- Finger-Jointed Pine Construction
- All Joints Sealed With Water Resistant Adhesive
- Spline Applied Screen
- Hardware Sold Separately (See Page CL40)

Profiles:

Top Horizontal	3" (76 mm)
Bottom Horizontal	3" (76 mm)
Stiles	3" (76 mm)
Push Bar	1" (25 mm)
Vertical Bars	1" (25 mm)

Note: Finished sizes are approximate.





CAT. NO.	WIDTH	HEIGHT	PACK QTY.
212170001004	30" (762 mm)	80" (2.03 m)	4
212170001104	32" (813 mm)	80" (2.03 m)	4

Minimum order: 4 each. All CRL Wood Screen Doors can be combined for quantity pricing.

CRL Elegance Wood Screen Doors

- Mortise and Tenon **Corner Joints**
- Finger-Jointed Pine Construction
- All Joints Sealed With **Water Resistant Adhesive**
- Decorative Arch Corners
- One Piece Removable **Screen Insert**
- Hardware Sold Separately (See Page CL40)

Profiles:

Top Horizontal	2" (51 mm)
Bottom Horizontal	2" (51 mm)
Stiles	2" (51 mm)
Push Bar	3" (76 mm)
Two Solid Panels	9" (229 mm)

crlaurence.com

Note: Finished sizes are approximate.





Finger-Jointed

CAT. NO.	WIDTH	HEIGHT	PACK QTY.
212510001104	32" (813 mm)	80" (2.03 m)	4
212510001304	34" (864 mm)	80" (2.03 m)	

Minimum order: 4 each. All CRL Wood Screen Doors can be combined for quantity pricing

CRL Four Square Wood Screen Doors

- Mortise and Tenon **Corner Joints**
- Clear Pine Construction
- Charcoal Fiberglass 18 x 16 Mesh
- One Piece Removable **Screen Insert**
- Hardware Sold Separately (See Page CL40)

Profiles:

usalum.com

Top Horizontal	3" (76 mm)
Bottom Horizontal	3" (76 mm)
Stiles	3" (76 mm)
Push Bar	2" (51 mm)
Vertical Bars	2" (51 mm)
Kick Panel	7" (178 mm)

Note: Finished sizes are approximate.





CAT. NO.	WIDTH	HEIGHT	PACK QTY.
217040002104	32" (813 mm)	80" (2.03 m)	4
217040002204	36" (914 mm)	80" (2.03 m)	4

Minimum order: 4 each. All CRL Wood Screen Doors can be combined for quantity pricing.

CRL Spindle Wood Screen Doors

- Mortise and Tenon **Corner Joints**
- Finger-Jointed Pine Construction
- All Joints Sealed With **Water Resistant Adhesive**
- One Piece Removable Screen Insert
- Hardware Sold Separately (See Page CL40)

Profiles:

2" (51 mm)
2" (51 mm)
2" (51 mm)
3" (76 mm)
1" (25 mm)

Finished sizes are approximate.





CAT. NO.	WIDTH	HEIGHT	PACK QTY.
212000001104	32" (813 mm)	80" (2.03 m)	4
212000001204	36" (914 mm)	80" (2.03 m)	4

Minimum order: 4 each. All CRL Wood Screen Doors can be combined for quantity pricing

CRL Laredo Wood Screen Doors

- Mortise and Tenon **Corner Joints**
- Available in Finger-Jointed or Clear Pine Construction
- Charcoal Fiberglass 18 x 16 Mesh
- One Piece Removable Screen Insert
- Hardware Sold Separately (See Page CL40)

Profiles

1 10111001	
Top Horizontal	3" (76 mm)
Stiles	3" (76 mm)
Kick Panel	7" (178 mm)
Cross Bar	3" (76 mm)







CAT. NO.	WIDTH	HEIGHT	CONSTRUCTION	PACK QTY.
212290001004	30" (762 mm)	80" (2.03 m)	Finger-Jointed	4
212290001104	32" (813 mm)	80" (2.03 m)	Finger-Jointed	4
212290001204	36" (914 mm)	80" (2.03 m)	Finger-Jointed	4
217290001104	32" (813 mm)	80" (2.03 m)	Clear	4
217290001204	36" (914 mm)	80" (2.03 m)	Clear	4
Minimum order: 4 each	All CRI Wood Screen Door	rs can be combined for o	uantity pricing	

CRL Lincoln Wood Screen Doors

- Mortise and Tenon **Corner Joints**
- Finger-Jointed Pine Construction
- All Joints Sealed With **Water Resistant Adhesive**
- Spline Applied Screen
- Hardware Sold Separately (See Page CL40)

Profiles:

CAT. NO.

212040021004 212040021104

212040021204

lop Horizontal	2" (51 mm)
Bottom Horizontal	3" (76 mm)
Stiles	2" (51 mm)
Cross Bars	1" (25 mm)
Vertical Bar	1" (25 mm)

Note: Finished sizes are approximate.



	•
HEIGHT	PACK QTY.
80" (2.03 m)	4
80" (2.03 m)	4
80" (2.03 m)	4

36" (914 mm) Minimum order: 4 each. All CRL Wood Screen Doors can be combined for quantity pricing.

32" (813 mm)

WIDTH 30" (762 mm)

CRL Modesto Wood Screen Doors

- Mortise and Tenon **Corner Joints**
- Finger-Jointed Pine Construction
- Expanded Mesh Pet Guard
- One Piece Removable Screen Insert
- Hardware Sold Separately (See Page CL40)

Profiles:

Top Horizontal	3" (76 mm)
Stiles	3" (76 mm)
Kick Panel	7" (178 mm)
Cross Bar	3" (76 mm)

Note: Finished sizes are approximate.





CAT. NO.	WIDTH	HEIGHT	PACK QTY.
212290301104	32" (813 mm)	80" (2.03 m)	4
212290301204	36" (914 mm)	80" (2.03 m)	4

Minimum order: 4 each. All CRL Wood Screen Doors can be combined for quantity pricing



CRL T-Bar Wood Screen Doors

- Mortise and Tenon **Corner Joints**
- Finger-Jointed Pine Construction
- Available in Natural and White Finishes
- All Joints Sealed With **Water Resistant Adhesive**
- Spline Applied Screen
- Hardware Sold Separately (See Page CL40)

Profiles:

Top Horizontal	2" (51 mm)
Bottom Horizontal	2" (51 mm)
Stiles	2" (51 mm)
Cross Bars	1" (25 mm)
Vortical Par	1" (25 mm)

Note: Finished sizes are approximate.



CAT. NO.	WIDTH	FINISH	HEIGHT	PACK QTY.
212000011104	32" (813 mm)	Natural	80" (2.03 m)	4
212000022204	36" (914 mm)	Natural	80" (2.03 m)	4
213000000204	36" (914 mm)	White	80" (2.03 m)	4

Minimum order: 4 each. All CRL Wood Screen Doors can be combined for quantity pricing

CRL Monterey Wood Screen Doors

- Mortise and Tenon **Corner Joints**
- Stained Cinnamon Finish
- Charcoal Fiberglass 18 x 16 Mesh
- One Piece Removable Screen Insert
- Hardware Sold Separately (See Page CL40)

Profiles:

Top Horizontal	2" (51 mm)
Bottom Horizontal	2" (51 mm)
Stiles	2" (51 mm)
Push Bar	3" (76 mm)
Kick Panel	9" (229 mm

Note: Finished sizes are approximate.



C+=:	0:
Stained	Cinnamon

CAT. NO.	FINISH	WIDTH	HEIGHT	PACK QTY.
212105541202	Stained Cinnamon	36" (914 mm)	80" (2.03 m)	2

Minimum order: 2 each. All CRL Wood Screen Doors can be combined for quantity pricing

CRI Carmel Wood Screen Doors

- Mortise and Tenon **Corner Joints**
- Finger-Jointed Pine Construction
- All Joints Sealed With **Water Resistant Adhesive**
- One Piece Removable **Screen Insert**
- Hardware Sold Separately (See Page CL40)

Profiles:

Top Horizontal	2" (51 mm)
Bottom Horizontal	2" (51 mm)
Stiles	2" (51 mm)
Push Bar	3" (76 mm)
Kick Panel	9" (229 mm

crlaurence.com

Finished sizes are approximate.



CAT. NO.	WIDTH	HEIGHT	PACK QTY.
2122600013	34" (864 mm)	80" (2.03 m)	1

Minimum order: 1 each. All CRL Wood Screen Doors can be combined for quantity pricing

CRL Napa Wood Screen Doors

- Mortise and Tenon **Corner Joints**
- Finger-Jointed Pine Construction
- All Joints Sealed With Water **Resistant Adhesive**
- One Piece Removable **Screen Insert**
- Decorative Lattice
- Hardware Sold Separately (See Page CL40)

usalum.com

Profiles:	
Top Horizontal	2" (51 mm)
Bottom Horizontal	2" (51 mm)
Stiles	2" (51 mm)
Kick Panel	17" (432 mm
Arches	4" (102 mm)
Lattice	1" (25 mm)

Finished sizes are approximate.





Finger-Jointed

CAT. NO.	WIDTH	HEIGHT	PACK QTY.
2121080011	32" (813 mm)	80" (2.03 m)	1
2121080012	36" (914 mm)	80" (2.03 m)	1

Minimum order: 1 each. All CRL Wood Screen Doors can be combined for quantity pricing



CRL Santa Fe Wood Screen Doors

- Finger-Jointed Wood
- Reversible Left, Right Hand
- All Joints Sealed With Water Resistant Adhesive
- Spline Applied Screen
- Hardware Sold Separately (See Below)

Profiles:

Top Horizontal 2" (51 mm)
Bottom Horizontal 3" (76 mm)
Stiles 2" (51 mm)
Cross Bars 1" (25 mm)






CAT. NO.	WIDTH	HEIGHT	PACK QTY.	
212155001004	30" (762 mm)	80" (2.03 m)	4	
Minimum order: 4 each. All CRL Wood Screen Doors can be combined for quantity pricing				

CRL Hinge Door Astragals

- Available in 80" and 96" (2.03 and 2.44 m) Heights
- Turns Two Single Steel or Vinyl Doors into Double Doors
- Installation Hardware Included



CAT. NO.	FINISH	SIZE	PACK QTY.
50968410	Gray	80" (2.03 m)	1
50969410	Gray	96" (2.44 m)	1
50968510	White	80" (2.03 m)	1
50969510	White	96" (2.44 m)	1
50968610	Black	80" (2.03 m)	1
50969610	Black	96" (2.44 m)	1
50968210	Bronze	80" (2.03 m)	1
50969210	Bronze	96" (2.44 m)	1
50968810	Navajo	80" (2.03 m)	1
50969810	Navajo	96" (2.44 m)	1

CRL Rapid-Up Removable Screen Doors

- No Tools Required
- Easy Installation
- Automatic Magnetic Closure





CAT. NO.	FINISH	WIDTH	HEIGHT	PACK QTY.
70503011	Charcoal	32" (813 mm)	80" (2.03 m)	1

Minimum order: 1 each.

CRL Steel and Vinyl Screen Door Parts Kit

- Pneumatic Closer
- Push Button Handle Assembly
- All Installation Hardware Included



CAT. NO.	FINISH	PACK QTY.
50631260	Black	1
Minimum order: 1 each.		

CRL Wood Screen Door Parts Kit


- Pneumatic Closer
- Push Button Handle Assembly
- Two Steel Hinges
- All Installation Hardware Included



CAT. NO.	FINISH	PACK QTY.
50631270	Black	1
Minimum order: 1 each		







Our patented one piece construction technique makes our doors the strongest in the market.

U.S. Patent No. 5.628.114

crlaurence.com



Our rollers are specifically designed to work on any track. This allows our doors to glide effortlessly without problems.

NOTE: Steel roller pictured is available with Titan Series only.

usalum.com



Each of our patio screen doors is designed for height adjustment to fit most openings. Only a Phillips head screwdriver is required.

CRL Replace-All Sliding Screen Doors


- Three Stock Sizes Cover Over 90% of the Demand for Replacement Doors
- Universal Left or Right Hand Mounting
- Strong Roll Formed Steel Frame
- Custom Sizes Available on Request

These CRL Replace-All Sliding Screen Doors are a quick and easy replacement for worn and torn sliding screen doors. They have a variable height of 78" to 80" (1.98 to 2.03 m), with a full 2" (51 mm) vertical expansion adjustment.

The Replace-All features: a strong roll formed steel frame with baked enamel finish; durable charcoal fiberglass screening; a patented automatic, self-latching handle with "No Lock-Out" feature; nylon roller assemblies for quiet, smooth operation; universal left and right hand mounting.



CAT. NO.	COLOR	WIDTH	HEIGHT RANGE	PACK QTY.
RA26W5P	White	30" (762 mm)	78" - 80" (1.98 - 2.03 m)	5
RA30W5P	White	36" (914 mm)	78" - 80" (1.98 - 2.03 m)	5
RA40W5P	White	48" (1219 mm)	78" - 80" (1.98 - 2.03 m)	5
RA265P	Gray	30" (762 mm)	78" - 80" (1.98 - 2.03 m)	5
RA305P	Gray	36" (914 mm)	78" - 80" (1.98 - 2.03 m)	5
RA405P	Gray	48" (1219 mm)	78" - 80" (1.98 - 2.03 m)	5
RA26BRZ5P	Bronze	30" (762 mm)	78" - 80" (1.98 - 2.03 m)	5
RA30BRZ5P	Bronze	36" (914 mm)	78" - 80" (1.98 - 2.03 m)	5
RA40BRZ5P	Bronze	48" (1219 mm)	78" - 80" (1.98 - 2.03 m)	5
Minimum order: 5 each. All I	Replace-All Doors can be comb	ined for quantity pricing.		





CRL Architectural Steel Sliding Screen Doors

- Adjusts to Fit Opening Heights from 78-1/4" to 81" (1.99 to 2.06 m)
- Charcoal Fiberglass 18 x 16 Mesh
- 1" (25 mm) Vinyl Bug Flap
- Custom Sizes and Extruded Aluminum Models Available on Request

CRL Architectural Steel Sliding Screen Doors utilize a patented one-piece roll formed frame construction technique, making it stronger, more durable and at the same time eliminates racking. Frames are crimp seam formed, corner stitched, and both are chemically bonded to eliminate gaps. Doors have spring loaded adjustable hoods with nylon wheels that are held in place with binding posts to eliminate continuous readjusting. Sliders come assembled for consistent quality and performance.

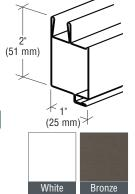
An installation hardware pack, including J-hook with attaching screws for patio door locking, is included. Only basic tools are required for installation with easy-to-follow instructions.

CAT. NO.	COLOR	WIDTH	HEIGHT RANGE	PACK QTY.
1041401304	White	30" (762 mm)	78-1/4" - 81" (1.99 - 2.06 m)	4
1041401404	White	36" (914 mm)	78-1/4" - 81" (1.99 - 2.06 m)	4
1041401504	White	48" (1219 mm)	78-1/4" - 81" (1.99 - 2.06 m)	4
1041491304	Bronze	30" (762 mm)	78-1/4" - 81" (1.99 - 2.06 m)	4
1041491404	Bronze	36" (914 mm)	78-1/4" - 81" (1.99 - 2.06 m)	4
1041491504	Bronze	48" (1219 mm)	78-1/4" - 81" (1.99 - 2.06 m)	4

Minimum order: 4 each. All CRL Steel Screen Doors can be combined for quantity pricing.



U.S. Patent No. 5,628,114





Ready to Install Right Out of the Carton



CRL CM Supreme Steel Sliding Screen Doors

- Adjusts to Fit Opening Heights from 78" to 80-1/2" (1.98 to 2.04 m)
- Double Cross Bars for Added Strength
- 1" (25 mm) Vinyl Bug Flap



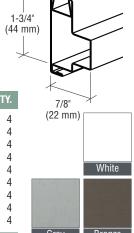
CRL CM Supreme Patio Screen Door Frames are crimp seam formed. corner stitched, and both are chemically bonded to eliminate gaps. They utilize a patented one-piece roll formed frame construction technique, making it stronger, more durable and at the same time eliminate racking. Doors have spring loaded adjustable hoods with nylon wheels that are held in place with binding posts to eliminate continuous readjusting. Sliders come assembled for consistent quality and performance.

An installation hardware pack includes interior handle, anti-rattlers and J-hook with attaching screws for patio door locking. Only basic tools are required for installation with easy-to-follow instructions.

CAT. NO.	COLOR	WIDTH	HEIGHT RANGE	PACK QTY.
1021101304	White	30" (762 mm)	78" - 80-1/2" (1.98 - 2.04 m)	4
1021101404	White	36" (914 mm)	78" - 80-1/2" (1.98 - 2.04 m)	4
1021101504	White	48" (1219 mm)	78" - 80-1/2" (1.98 - 2.04 m)	4
1021081304	Gray	30" (762 mm)	78" - 80-1/2" (1.98 - 2.04 m)	4
1021081404	Gray	36" (914 mm)	78" - 80-1/2" (1.98 - 2.04 m)	4
1021081504	Gray	48" (1219 mm)	78" - 80-1/2" (1.98 - 2.04 m)	4
1021091304	Bronze	30" (762 mm)	78" - 80-1/2" (1.98 - 2.04 m)	4
1021091404	Bronze	36" (914 mm)	78" - 80-1/2" (1.98 - 2.04 m)	4
1021091504	Bronze	48" (1219 mm)	78" - 80-1/2" (1.98 - 2.04 m)	4

Minimum order: 4 each, All CRL Steel Screen Doors can be combined for quantity pricing.





White



Ready to Install Right Out of the Carton

CRL Titan Vinyl Sliding Screen Doors

- Standard Door Adjusts to Fit Opening Heights From 78-1/4" to 80-3/4" (1.99 to 2.05 m)
- Tall Door Adjusts to Fit Opening Heights From 94-1/4" to 96-3/4" (2.39 to 2.46 m)
- Durable, Strong, Long-Lasting Vinyl Frame
- Double Cross Bars for Added Strength

CRL Vinyl Patio Screen Door frames, unlike metal, will not corrode or peel. The color is all the way through so scratching and dings are never a problem. The frame offers interior webbing and fusion welded corners for a stronger door with maximum support that holds up against everyday wear and tear. Patio screen doors have adjustable hoods with steel wheels, and are held in place with binding posts to eliminate continuous readjusting. Titan Sliders come assembled for consistent quality and performance. The Titan Vinyl frame size is 2" (51 mm) wide and 1" (25 mm) thick.

NOTE: Lowest height is attained by removing the top hood. An installation hardware pack includes J-hook with attaching screws for patio door locking. Only basic tools are required for installation with easy-to-follow instructions.







Ready to Install Right Out of the Carton

CAT. NO.	COLOR	WIDTH	HEIGHT RANGE	PACK QTY.
2717141304	White	30" (762 mm)	78-1/4" - 80-3/4" (1.99 - 2.05 m)	4
2717141404	White	36" (914 mm)	78-1/4" - 80-3/4" (1.99 - 2.05 m)	4
2717141504	White	48" (1219 mm)	78-1/4" - 80-3/4" (1.99 - 2.05 m)	4
2717145304	White	30" (762 mm)	94-1/4" - 96-3/4" (2.39 - 2.46 m)	4
2717145404	White	36" (914 mm)	94-1/4" - 96-3/4" (2.39 - 2.46 m)	4
2717145504	White	48" (1219 mm)	94-1/4" - 96-3/4" (2.39 - 2.46 m)	4

Minimum order: 4 each. All CRL Vinyl Screen Doors can be combined for quantity pricing.



crlaurence.ca

CRL K.D. Sliding Screen Door Kits

- For Sliding Patio Screen Doors
- Can Be Cut Down to Fit Any Size Opening
- Easy to Assemble and Install
- Gray, Bronze, and White Available



Now you can offer your customers a quality made, custom fit sliding screen door right from your stock simply by keeping popular CRL K.D. Sliding Screen Door Kits on hand. Kits come complete with all component parts; you add just the screen wire and retainer spline [recommended spline size is .150" (3.8 mm)]. The Nylon Rollers and Latching Handle are pre-installed, so you won't have to do any drilling, notching or fitting of these parts. Three colors (gray, bronze, and white) are available to fit doors up to 97" (2.46 m) tall. Each door kit is packaged individually to ship via U.P.S.

81" (2.06 M) HIGH STANDARD DUTY 1-3/4" (44.5 MM) DOOR KITS

		· · ·	
CAT. NO.	COLOR	MAXIMUM WIDTH	PACK QTY.
KD13430	Gray	31" (787 mm)	1
KD13436	Gray	37" (940 mm)	1
KD13448	Gray	49" (1245 mm)	1
KD13430BRZ	Bronze	31" (787 mm)	1
KD13436BRZ	Bronze	37" (940 mm)	1
KD13448BRZ	Bronze	49" (1245 mm)	1
KD13430W	White	31" (787 mm)	1
KD13436W	White	37" (940 mm)	1
KD13448W	White	49" (1245 mm)	1

Minimum order: 1 each. All K.D. Screen Door Kits can be combined for quantity pricing.

97" (2.46 M) HIGH STANDARD DUTY 1-3/4" (44.5 MM) DOOR KITS

CAT. NO.	COLOR	MAXIMUM WIDTH	PACK QTY.
KD13436X96	Gray	37" (940 mm)	1
KD13448X96	Gray	49" (1245 mm)	1
KD13436X96BRZ	Bronze	37" (940 mm)	1
KD13448X96BRZ	Bronze	49" (1245 mm)	1
KD13436X96W	White	37" (940 mm)	1
KD13448X96W	White	49" (1245 mm)	1

Minimum order: 1 each. All K.D. Screen Door Kits can be combined for quantity pricing.



Each K.D. Door Kit Includes These Component Parts:



1-3/4" Roll Formed Frame Members



Vinyl Bug Strip



Nylon Roller Assemblies



Latching Handle



Extruded Aluminum Corners



Strike and Nylon Guides

CRL Heavy-Duty Extruded K.D. Sliding Screen Door Kits

- Ideal for Use in Commercial Applications
- Can Be Cut Down to Fit Any Size Opening
- Easy to Assemble and Install
- Three Attractive Colors

Give your customers the option of a really tough screen door with our Heavy-Duty K.D. Sliding Screen Door Kits. These Kits have extruded aluminum frame members that will withstand years of frequent usage. Locking Latches and steel ball bearing Roller Assemblies are top quality.

Each individually packaged Kit contains: 1-3/4" (44.5 mm) extruded aluminum frame members; extruded corners; latching handle; top and bottom rollers; vinyl bug strip. Everything except the screen wire and .200" diameter retainer spline. All sizes can ship via U.P.S.

81" (2.06 M) HIGH HEAVY-DUTY 1-3/4" (44.5 MM) DOOR KITS

CAT. NO.	COLOR	MAXIMUM WIDTH	PACK QTY.
KDEX13430	Satin Anodized	31" (787 mm)	1
KDEX13436	Satin Anodized	37" (940 mm)	1
KDEX13448	Satin Anodized	49" (1245 mm)	1
KDEX13460	Satin Anodized	61" (1549 mm)	1
KDEX13430BRZ	Bronze	31" (787 mm)	1
KDEX13436BRZ	Bronze	37" (940 mm)	1
KDEX13448BRZ	Bronze	49" (1245 mm)	1
KDEX13460BRZ	Bronze	61" (1549 mm)	1
KDEX13430W	White	31" (787 mm)	1
KDEX13436W	White	37" (940 mm)	1
KDEX13448W	White	49" (1245 mm)	1
KDEX13460W	White	61" (1549 mm)	1

Minimum order: 1 each, All K.D. Screen Door Kits can be combined for quantity pricing







Heavy-Duty 1-3/4" Extruded Frame Members

Vinyl Bug Strip







Nylon Roller Assemblies

Stainless Steel Roller Assemblies

Extruded Aluminum Corners

Latching Handle

CRL Aloha Vinyl K.D. Sliding Screen Door Kits

- Corrosion Resistant White Vinyl Frame Will Withstand Extreme Salt-Air or Arid Environments
- Stainless Steel Rollers, Stainless Steel and Plastic Handle Assembly, Heavy Vinyl Corners
- Metal Reinforced Vertical Stiles Prevent Flexing

CRL Aloha Vinyl K.D. Sliding Screen Doors stand up to the extremes of salt-air environments and dry climates better than any standard aluminum screen door. High or low humidity levels, corrosive salt-air climates, or dusty and gritty elements present the perfect challenge for the Aloha Screen Door. The vertical stiles have a concealed metal reinforcement angle bar built in to prevent "flexing" during use to add years of reliable service. The stainless steel rollers have been positioned near the molded corners for optimum performance and more stability. Aloha Kits are individually packaged with everything you need, except the screen wire and .185" (4.7 mm) size retainer spline. All Kits can be shipped U.P.S.

ALOHA 2-1/4" (57.1 MM) DOOR KITS

crlaurence.com

KDEV21436W White 37" (940 mm) 81" (2.06 m) 1	CAT. NO.	COLOR	MAXIMUM WIDTH	HEIGHT	PACK QTY.
KDEV21448W White 49" (1245 mm) 81" (2.06 m) 1 KDEV21436X96W White 37" (940 mm) 97" (2.46 m) 1 KDEV21448X96W White 49" (1245 mm) 97" (2.46 m) 1	KDEV21448W KDEV21436X96W	White White	49" (1245 mm) 37" (940 mm)	81" (2.06 m) 97" (2.46 m)	1 1 1 1

Minimum order: 1 each, All K.D. Screen Door Kits can be combined for quantity pricing







Heavy-Duty 2-1/4" Extruded Vinvl Frame Members

Vinyl Bug Strip





Molded Corners

Latching Handle

CRL Deluxe 2" K.D. Sliding Screen Door Kits

• Deluxe Extruded Aluminum Frame for Years of All-Weather Durability

Satin Anodized. Bronze. and White Powder Coated Finishes in Four Widths

Our Deluxe 2" (51 mm) K.D. Sliding Screen Door Kits feature extruded frame members and corners, steel ball bearing rollers, an upgraded handle and latch, a bug strip, and full instructions. You add the screen wire and retainer spline to complete the package. All K.D. Kits are packed to ship via U.P.S.

DELUXE 2" (51 MM) DOOR KITS

DLLUXL 2 (31 MIM) D	JUII KII J	
CAT. NO.	COLOR	SIZE (W X H)
KDDLX30	Satin Anodized	31" x 81" (787 x 2057 mm)
KDDLX36	Satin Anodized	37" x 81" (940 x 2057 mm)
KDDLX48	Satin Anodized	49" x 81" (1244 x 2057 mm)
KDDLX60	Satin Anodized	61" x 81" (1549 x 2057 mm)
KDDLX36X96	Satin Anodized	37" x 97" (940 x 2464 mm)
KDDLX48X96	Satin Anodized	49" x 97" (1244 x 2464 mm)
KDDLX30W	White Powder Coat	31" x 81" (787 x 2057 mm)
KDDLX36W	White Powder Coat	37" x 81" (940 x 2057 mm)
KDDLX48W	White Powder Coat	49" x 81" (1244 x 2057 mm)
KDDLX60W	White Powder Coat	61" x 81" (1549 x 2057 mm)
KDDLX36X96W	White Powder Coat	37" x 97" (940 x 2464 mm)
KDDLX48X96W	White Powder Coat	49" x 97" (1244 x 2464 mm)
KDDLX30BRZ	Bronze Powder Coat	31" x 81" (787 x 2057 mm)
KDDLX36BRZ	Bronze Powder Coat	37" x 81" (940 x 2057 mm)
KDDLX48BRZ	Bronze Powder Coat	49" x 81" (1244 x 2057 mm)
KDDLX60BRZ	Bronze Powder Coat	61" x 81" (1549 x 2057 mm)
KDDLX36X96BRZ	Bronze Powder Coat	37" x 97" (940 x 2464 mm)
KDDLX48X96BRZ	Bronze Powder Coat	49" x 97" (1244 x 2464 mm)

(25 mm) -(51 mm) 3/8 (9.5 mm) Extrusion Profile

Minimum order: 1 each. All K.D. Screen Door Kits can be combined for quantity pricing.

CRL Champion Series 2-1/2" K.D. Sliding Screen Door Kits

Our Sturdiest Extruded Aluminum Frame Doors in Three Durable Finishes

• Extra Tough for Years of Frequent, Trouble-Free Use

Offer your customers a really tough screen door with our Champion Series. These kits feature 2-1/2" (63.5 mm) extruded frame members and corners, steel ball bearing rollers, heavy-duty pull handle and latch, a bug strip, and full instructions. It's everything you need (except the screen wire and retainer spline) to fabricate a long-lasting, trouble-free screen door. All K.D. Kits are packed to ship via U.P.S.

CHAMPION SERIES 2-1/2" (63.5 MM) DOOR KITS

CAT. NO.	COLOR	SIZE (W X H)
KDEX21230	Satin Anodized	32" x 82" (812 x 2082 mm)
KDEX21236	Satin Anodized	38" x 82" (965 x 2082 mm)
KDEX21248	Satin Anodized	50" x 82" (1270 x 2082 mm)
KDEX21260	Satin Anodized	62" x 82" (1574 x 2082 mm)
KDEX21236X96	Satin Anodized	38" x 97" (965 x 2463 mm)
KDEX21248X96	Satin Anodized	50" x 97" (1270 x 2463 mm)
KDEX21230W	White Powder Coat	32" x 82" (812 x 2082 mm)
KDEX21236W	White Powder Coat	38" x 82" (965 x 2082 mm)
KDEX21248W	White Powder Coat	50" x 82" (1270 x 2082 mm)
KDEX21260W	White Powder Coat	62" x 82" (1574 x 2082 mm)
KDEX21236X96W	White Powder Coat	38" x 97" (965 x 2463 mm)
KDEX21248X96W	White Powder Coat	50" x 97" (1270 x 2463 mm)
KDEX21230BRZ	Bronze Powder Coat	32" x 82" (812 x 2082 mm)
KDEX21236BRZ	Bronze Powder Coat	38" x 82" (965 x 2082 mm)
KDEX21248BRZ	Bronze Powder Coat	50" x 82" (1270 x 2082 mm)
KDEX21260BRZ	Bronze Powder Coat	62" x 82" (1574 x 2082 mm)
KDEX21236X96BZ	Bronze Powder Coat	38" x 97" (965 x 2463 mm)
KDEX21248X96BZ	Bronze Powder Coat	50" x 97" (1270 x 2463 mm)
Minimum order: 1 each. All K.D. Sc	reen Door Kits can be combined for quantity pricing.	



Safety Bars and Screen Door Closers

CRL Aluminum Security Bars for Sliding Glass Doors

- Three Finishes to Match Patio Door Frames
- 48" Long Bar Can Be Cut to Fit Most Any Door
- Swings to Vertical Locking Position When Not in Use

The state of the s		
CAT. NO.	COLOR	DOOR WIDTH
S4013	Aluminum	48" (1219 mm)
\$4154	Dark Bronze	48" (1219 mm)
\$4220	White	48" (1219 mm)
0 1	er and a second an	17



CRL Adjustable Safety Bars for Sliding Glass Doors

- Adjustable for Doors From 28" to 48" Wide
- Easy to Install With No Cutting Needed
- Aluminum or White Finishes Available



CAT. NO.	COLOR	DOOR WIDTH
U9920	Aluminum	28" to 48" (711 to 1219 mm)
U9921	White	28" to 48" (711 to 1219 mm)

One bar per pack. Minimum order: 1 pack. Finishes can be combined for quantity pricing

CRL Spring Type Screen Door Closers

- Easy to Install on Any Rolling Screen Door Up to 48" (1219 mm) Wide
- Plastic Housing Will Not Rust
- Adjustable Tension and Hold Open Feature
- Available in White or Dark Bronze



CAT. NO.	COLOR
B757	White
B784	Dark Bronze

One closer per pack. Minimum order: 1 pack. Finishes can be combined for quantity pricing

CRL "Kelly Klozer" Sliding Screen Door Closers

- Fits Doors Up to 60" Wide
- Available in Three Finishes

The CRL "Kelly Klozer" for Sliding Screen Doors will operate on right or left handed closing doors up to 60" (1.52 m) wide.

A durable spring and pneumatic mechanism allows the door to open fully and close slowly. Closing speed is controlled by means of a spring-tensioned adjustment valve. Installation requires two screws on the closer unit and two screws for the universal bracket. The closer can be mounted horizontally above the door, vertically adjacent to the jamb, or on the door itself. Kit comes with optional 1-1/4" (32 mm) ball bearing rollers, axle bolts, and top guides for existing doors which need replacement hardware. It is constructed of 1" (25 mm) diameter aluminum tube that may be painted to match any exterior.

CAT. NO.	COLOR	MAX. DOOR WIDTH
PL15535 PL15536	Satin Anodized Bronze Powder Coat	60" (1.52 m) 60" (1.52 m)
PL15537	White Powder Coat	60" (1.52 m)

One bar per pack. Minimum order: 1 pack. Finishes can be combined for quantity pricing

crlaurence.com

CRL Stainless Steel Patio Door Sill Track Covers

 Repairs Damaged or Corroded Patio Door Track Rails


Easy to Install

CRL Sill Track Covers are designed to repair damaged and corroded patio door tracks. Simply remove the door, place Sill Track 9/16" Cover over the threshold track, (14.3 mm) then re-install the door. The door rollers will glide smoothly and quietly as if brand new.

using large and small sill track covers

6702A 6701A Large Small

Typical installation



CAT. NO.	ТҮРЕ	LENGTH
6701A6	Small	72" (1.83 m)
6701A8	Small	96" (2.44 m)
6701A10	Small	120" (3.05 m)
6702A8	Large	96" (2.44 m)
6702A10	Large	120" (3.05 m)


Minimum order: 1 each. Sizes can be combined for quantity pricing. A packing charge will be added to orders of fewer than 10 combined track covers.

Y CRL

CRL Sliding Screen Door Grilles

- Protects Screen Cloth From Small Children and Pets
- Constructed From Heavy-Duty Steel
- Very Attractive and Easy to Install
- Available in Gray, White, and Bronze

These attractive CRL Sliding Screen Door Grilles are 33" (838 mm) tall, and have mounting tabs that extend 2" (51 mm) on either side of the grille to fit a range of door widths. They are made from heavy-duty steel with rattle-free interlock construction. The grille's Florentine pattern will not mar the view or the airflow. Three sizes are available to fit any sliding screen door from 29" to 49" (737 to 1245 mm) wide. Available in three long-life finishes. Takes only minutes to install.



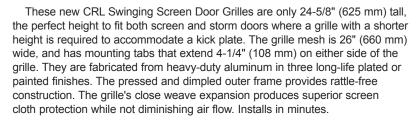


CAT. NO.	COLOR	WIDTH RANGE	GRILLE HEIGHT	PACK QTY.
PG26	Gray	29" to 31" (737 to 787 mm)	33" (838 mm)	6
PG30	Gray	35" to 37" (889 to 940 mm)	33" (838 mm)	6
PG40	Gray	47" to 49" (1194 to 1245 mm)	33" (838 mm)	6
PG26W	White	29" to 31" (737 to 787 mm)	33" (838 mm)	6
PG30W	White	35" to 37" (889 to 940 mm)	33" (838 mm)	6
PG40W	White	47" to 49" (1194 to 1245 mm)	33" (838 mm)	6
PG26BRZ	Bronze	29" to 31" (737 to 787 mm)	33" (838 mm)	6
PG30BRZ	Bronze	35" to 37" (889 to 940 mm)	33" (838 mm)	6
PG40BRZ	Bronze	47" to 49" (1194 to 1245 mm)	33" (838 mm)	6

Minimum order for shipment is six each; fewer than six may be purchased at the trade counter of any CRL Service Center. Sizes and finishes can be combined for quantity pricing

CRL Swinging Screen Door Grilles

- Close Weave Mesh Protects Screen Wire From Children and Pets
- Available in Long-Life Satin Anodized, White, and Bronze Finishes
- One Width Fits 30" to 36" Wide Doors



CAT. NO.	COLOR	WIDTH RANGE	GRILLE HEIGHT	PACK QTY.
PSG1	Satin Anodized	30" to 36" (762 to 914 mm)	27-1/2" (698 mm)	6
PSG1W	White	30" to 36" (762 to 914 mm)	27-1/2" (698 mm)	
PSG1BRZ	Bronze	30" to 36" (762 to 914 mm)	27-1/2" (698 mm)	

Minimum order for shipment is six each; fewer than six may be purchased at the trade counter of any CRL Service Center. Sizes and finishes can be combined for quantity pricing.





Screen Door Kits

CRL Euro Retractable Screen Door Kits

- Fast, Easy Installation Cut and Assemble on the Job Site
- Fits Most In Swinging and Out Swinging Doors up to 48" Wide
- Available in Two Standard Heights: 84" and 96"


The CRL Euro Retractable Screen Door utilizes unique design features and versatility to fit most applications. The top and bottom rails, jamb, and screen pocket are made from extruded aluminum. The vinyl end caps and handle have a UV additive for long life. Each door has easy-to-seethrough charcoal fiberglass screen mesh.

This door kit is non-handed, so it's easily field reversible for left or right openings. It can be mounted on the outside of the door for inswinging doors or inside of the door for outswinging doors. Two simple chop saw cuts size the door to desired height and width. Each kit comes complete with special clips for surface mounting the door to the exterior jamb.

The CRL Euro Retractable Screen single door design has a unique, comfortable and easy-to-use positive lift and latch handle that keeps the door firmly closed, even in windy areas. There's no need to break a magnetic field to release the door, an important advantage, especially for the elderly.

Screen mesh rides in a top and bottom rail with heavy wool pile both inside and out. The rails are deep enough to prevent the wind from blowing the mesh loose, and yet the mesh will pull loose if a person or animal inadvertently walks into it. If the mesh does get pulled from either the top or bottom track, simply unlatch the door, let the screen retract into the housing, then pull the door closed; the screen will automatically reset itself into the tracks. Should the screen ever become torn or damaged, we carry a simple-to-install Re-Screening Kit. All kits can be shipped U.P.S. For complete details, contact CRL Technical Sales, or go to crlaurence.com.

Available in Three Decorative Powder Coated Colors

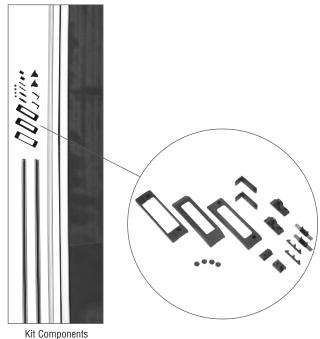


EURO RETRACTABLE SCREEN DOOR KITS

WHITE CAT. NO.	ALMOND CAT. NO.	BRONZE CAT. NO.	MAXIMUM DOOR HEIGHT
RDS84W	RDS84ALM	RDS84BRZ	84" (2.13 m)
RDS96W	RDS96ALM	RDS96BRZ	96" (2.44 m)

Minimum order: 1 each. Sizes and colors can be combined for quantity pricing





usalum.com

Window Screen Kits CRL Euro Retractable Window Screens

 Increase Your Screen Business by Offering **Retractable Window Screens**







CRL Euro Retractable Window Screens provide the solution for insect control in a complete, easy to install package. You have the option of selling the kits for "Do-It-Yourself" homeowners, or you can offer to make a one-trip service call to measure, cut, and install the screens at the customer's home. Average time to cut and install is less than 20 minutes per screen.

All CRL Euro Retractable Window Screens have a big maximum inside window height of 66" (1676 mm). Each Kit includes: easy-to-follow instructions, powder coated extruded aluminum lineals, durable 18 x 16 mesh charcoal fiberglass screen mesh. and quality mounting hardware. The CRL Euro Retractable Window Screen is held into the window jamb with a small screw in each of the two upper mounting pads (holding the cassette), and one in each of the two screen guide channels.

Use the Dealer Demonstration Display in your showroom or bring to your sales calls to effectively demonstrate the benefits of Retractable Screen products. The combination display features a Euro Retractable Window Screen on one side and a Euro Retractable Screen Door on the other side.

CAT. NO.	DESCRIPTION
ESWD2	Combo Window/Door Screen Demo Display
Minimum order: 1 each.	

EURO RETRACTABLE WINDOW SCREENS

CAT. NO.	COLOR	FITS MAX. INSIDE JAMB OPENING
RWS31W	White	31" (787 mm)
RWS39W	White	39" (990 mm)
RWS47W	White	47" (1194 mm)
RWS55W	White	55" (1397 mm)
RWS31ALM	Almond	31" (787 mm)
RWS39ALM	Almond	39" (990 mm)
RWS47ALM	Almond	47" (1194 mm)
RWS55ALM	Almond	55" (1397 mm)
RWS31BRZ	Bronze	31" (787 mm)
RWS39BRZ	Bronze	39" (990 mm)
RWS47BRZ	Bronze	47" (1194 mm)
RWS55BRZ	Bronze	55" (1397 mm)

Minimum order: 1 each. All Euro Window Screens can be combined for quantity pricing.








Dealer Demonstration Display





C.R. Laurence Offers the Largest Assortment of Door and Window **Screen Supplies and Replacement** Hardware Available

- Screen Wire, Screen Frame, Spline, and Tools
- Storm Door and Window Supplies
- Residential Window Hardware
- Patio Door Hardware
- Home Security Hardware
- Residential Window Hardware

The CRL83 Catalog features our large assortment of screen shop supplies, beginning with various screen wires and screen frames, along with all of the matching frame corners, splines and rolling tools. KD Sliding Screen Door Kits follow along with two popular screen frame systems for porch enclosures. Following the screening supplies are hundreds of screen and patio sliding door replacement hardware repair parts followed by shower door, closet door and glazing supplies. The most comprehensive and detailed catalog in the industry, the CRL83 is the best tool any screen shop or glazier could ask for.





CRL Fiberglass Screen Mesh

- Lightweight, Tough, and Durable Screen Mesh
- Industry Standard 18 x 16 Mesh, .011" (.28 mm) Diameter
- Rust and Corrosion Proof
- Won't Dent or Bend Out of Shape

ROLL LENGTH: 100 FEET (30.5 M)

CHARCOAL COLOR CAT. NO.	GRAY COLOR CAT. NO.	ROLL WIDTH	AREA PER ROLL SQUARE FEET/METERS
CF18	FG18	18" (457 mm)	150' (13.9 m)
CF20	FG20	20" (508 mm)	167' (15.5 m)
CF22	FG22	22" (559 mm)	183' (17.0 m)
CF24	FG24	24" (610 mm)	200' (18.6 m)
CF26	FG26	26" (660 mm)	217' (20.2 m)
CF28	FG28	28" (711 mm)	233' (21.6 m)
CF30	FG30	30" (762 mm)	250' (23.2 m)
CF32	FG32	32" (813 mm)	267' (24.8 m)
CF34	FG34	34" (864 mm)	283' (26.3 m)
CF36	FG36	36" (914 mm)	300' (27.9 m)
CF38	FG38	38" (965 mm)	317' (29.5 m)
CF40	FG40	40" (1016 mm)	333' (30.9 m)
CF42	FG42	42" (1067 mm)	350' (32.5 m)
CF48	FG48	48" (1219 mm)	400' (37.2 m)
CF54	FG54	54" (1372 mm)	450' (41.8 m)
CF60	FG60	60" (1524 mm)	500' (46.5 m)
CF72	FG72	72" (1829 mm)	600' (55.7 m)

Minimum order: 1 roll. All Screen Rolls can be combined for quantity pricing.

crlaurence.com

CRL Bulk Fiberglass Screen Mesh

 Same High Quality 18 x 16 Mesh in a Larger, More Economical Size Roll



ROLL LENGTH: 600 FEET (183 M)

CHARCOAL COLOR CAT. NO.	GRAY COLOR CAT. NO.	ROLL WIDTH	AREA PER ROLL Square Feet/Meters
CF24600	FG24600	24" (610 mm)	1200' (111.6 m)
CF36600	FG36600	36" (914 mm)	1800' (167.4 m)
CF48600	FG48600	48" (1219 mm)	2400' (223.2 m)

Minimum order: 1 roll. All Screen Rolls can be combined for quantity pricing



CRL Aluminum Screen Wire

- Prevents Screen Frame From Bowing In
- Easy to Install
- Three Finishes to Choose From
- 18" x 16" Mesh



BRIGHT CAT. NO.	BLACK CAT. NO.	CHARCOAL CAT. NO.	ROLL WIDTH	AREA PER ROLL Square Feet/Meters
AS18	BA18	CA18	18" (457 mm)	150' (13.9 m)
AS20	BA20	CA20	20" (508 mm)	166' (15.4 m)
AS22	BA22	CA22	22" (559 mm)	183' (17.0 m)
AS24	BA24	CA24	24" (610 mm)	200' (18.6 m)
AS26	BA26	CA26	26" (660 mm)	216' (20.1 m)
AS28	BA28	CA28	28" (711 mm)	233' (21.6 m)
AS30	BA30	CA30	30" (762 mm)	250' (23.2 m)
AS32	BA32	CA32	32" (813 mm)	266' (24.7 m)

Minimum order: 1 roll. All Screen Rolls can be combined for quantity pricing.



BRIGHT CAT. NO.	BLACK CAT. NO.	CHARCOAL CAT. NO.	ROLL WIDTH	AREA PER ROLL Square feet/meters
AS34	BA34	CA34	34" (864 mm)	283' (26.3 m)
AS36	BA36	CA36	36" (914 mm)	300' (27.9 m)
AS38	BA38	CA38	38" (965 mm)	316' (29.4 m)
AS40	BA40	CA40	40" (1016 mm)	333' (30.9 m)
AS42	BA42	CA42	42" (1067 mm)	350' (32.5 m)
AS48	BA48	CA48	48" (1219 mm)	400' (37.2 m)
AS54	BA54	CA54	54" (1372 mm)	450' (41.8 m)
AS60	BA60	CA60	60" (1524 mm)	500' (46.5 m)
AS72	BA72	CA72	72" (1829 mm)	600' (55.7 m)

Minimum order: 1 roll. All Screen Rolls can be combined for quantity pricing

CRL Heavy-Duty Fiberglass Screen Mesh

- 18 x 14 Mesh .013" Thread Diameter Charcoal Colored Screen Mesh
- Excellently Suited for Screened-In Patios

Our Heavy-Duty Fiberglass Screen Mesh is made from a sturdy .013" diameter thread. This 18 x 14 charcoal colored mesh is ideal for screened-in patios and screen rooms. It has great durability and resistance to the effects of the weather. Now in widths up to 96" for those big outdoor jobs.

HEAVY-DUTY FIBERGLASS SCREEN MESH - 18 X 14 MESH ROLL LENGTH: 100 FEET (30.5 M)

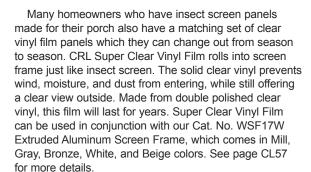
			AREA PER ROLL
CAT. NO.	COLOR	ROLL WIDTH	SQUARE FEET/METERS
ECW36	Charcoal	36" (914 mm)	300' (27.9 m)
ECW48	Charcoal	48" (1219 mm)	400' (37.2 m)
ECW60	Charcoal	60" (1524 mm)	500' (46.5 m)
ECW72	Charcoal	72" (1829 mm)	600' (55.7 m)
ECW84	Charcoal	84" (2134 mm)	700' (65.0 m)
ECW96	Charcoal	96" (2438 mm)	800' (74.3 m)

Minimum order: 1 roll. All Screen Rolls can be combined for quantity pricing.

NEW!

CRL Super Clear Vinyl Film

- Indoor Window Insulator Film
- Available in Two Thicknesses
- Convenient 50' (15 m) Rolls







SUPER CLEAR VINYL FILM ROLL LENGTH: 50 FEET (15 M)

CAT. NO.	THICKNESS	ROLL WIDTH	AREA PER ROLL Square Feet/Meters
VF1236	.012"	36" (914 mm)	150' (13.9 m)
VF1248	.012"	48" (1219 mm)	200' (18.6 m)
VF1254	.012"	54" (1372 mm)	225' (20.9 m)
VF1636	.016"	36" (914 mm)	150' (13.9 m)
VF1648	.016"	48" (1219 mm)	200' (18.6 m)
VF1654	.016"	54" (1372 mm)	225' (20.9 m)

Minimum order: 1 roll. Sizes can be combined for quantity pricing.



C.R. LAURENCE COMPANY

CRL Pet Resistant Screen Mesh

- New Affordable 50 Foot Rolls in Charcoal Color
- Ultra-Strong Vinyl-Coated Polyester Screening
- Charcoal and Gray Colors

PET RESISTANT SCREEN MESH

CHARCOAL	GRAY	WIDTH	ROLL
CAT. NO.	CAT. NO.		Length
PWS3650		36" (914 mm)	50' (15.2 m)
PWS4850		48" (1219 mm)	50' (15.2 m)
PWS6050	PWS36GRY	60" (1524 mm)	50' (15.2 m)
PWS36		36" (914 mm)	100' (30.5 m)
PWS48	PWS48GRY	48 (1219 mm)	100 (30.5 III) 100' (30.5 m)
PWS60		60" (1524 mm)	100' (30.5 m)

Minimum order: 1 roll. All Screen Rolls can be combined for quantity pricing.





CRL Pet Screen is an ultra-strong, pet resistant screen made from vinylcoated polyester, and with its 16 x 11 mesh it still allows excellent outward visibility. 50 and 100 linear feet per roll.



CRL 20 x 20 Invisible Clear Advantage **Fiberglass Insect Screen Mesh**

- .008" Thread Diameter Mesh
- Allows 50% More Light to Pass Through
- Dramatically Improves Air Flow
- Available in Four Widths

CRL's 20 x 20 fine mesh Clear Advantage Fiberglass Screen offers the maximum in insect protection, while the thin .008" diameter thread offers both increased visibility and air flow. Another benefit of the thinner thread is that the screen is nearly undetectable when viewed from the outside. CRL Clear Advantage offers all of these benefits, and yet there is no loss of strength. The bursting strength has been tested and surpasses the more common 18 x 16 mesh fiberglass screen.

CLEAR ADVANTAGE FIBERGLASS INSECT SCREEN MESH

CAT. NO.	COLOR	WIDTH	ROLL LENGTH
ADV24	Charcoal	24" (610 mm)	100' (30.5 m)
ADV30	Charcoal	30" (762 mm)	100' (30.5 m)
ADV36	Charcoal	36" (914 mm)	100' (30.5 m)
ADV48	Charcoal	48" (1219 mm)	100' (30.5 m)

Minimum order: 1 roll. All Screen Rolls can be combined for quantity pricing.



NOT TO SCALE

CRL 20 x 20 Micro-Weave Insect Screen Mesh

- .013" Thread Diameter Micro Mesh to Keep Out the Smallest Insects
- Vinyl-Coated for Long Life
- Popular for Screen Enclosures

CRL Micro-Weave Insect Screen Mesh is very popular in the South, and anywhere you find very tiny insects and gnats, sometimes referred to as "No-See-Ums". This mesh is made from a heavier .013" diameter vinyl coated fiberglass thread that is used extensively on screen enclosures and patios.

MICRO-WEAVE INSECT SCREEN MESH

crlaurence.com

CAT. NO.	COLOR	WIDTH	ROLL LENGTH
MWC36	Charcoal	36" (914 mm)	100' (30.5 m)
MWC48	Charcoal	48" (1219 mm)	100' (30.5 m)
MWC60	Charcoal	60" (1524 mm)	100' (30.5 m)
MWC96	Charcoal	96" (2438 mm)	100' (30.5 m)

Minimum order: 1 roll. All Screen Rolls can be combined for quantity pricing



CRL Solar Screen Mesh

- Helps Reduce Energy Costs
- Low Prices on All Colors and Sizes

Solar Screen Mesh cuts energy costs by reducing heat gain from direct sunlight. This unique weave is made of vinyl-coated fiberglass that screens out insects while allowing natural airflow. You can install it in any screen frame, but the most efficient use is with CRL's Cat. No. WSFS34 Standoff Frame, which holds the wire away from the glass, allowing the heat to dissipate.

SOLAR SCREEN MESH

CAT. NO.	COLOR	WIDTH	LENGTH
BSG24CH	Charcoal	24" (610 mm)	100' (30.5 m)
BSG24BRZ	Bronze	24" (610 mm)	100' (30.5 m)
BSG36CH	Charcoal	36" (914 mm)	100' (30.5 m)
BSG36BRZ	Bronze	36" (914 mm)	100' (30.5 m)
BSG36GRY	Gray	36" (914 mm)	100' (30.5 m)
BSG48CH	Charcoal	48" (1219 mm)	100' (30.5 m)
BSG48BRZ	Bronze	48" (1219 mm)	100' (30.5 m)
BSG48GRY	Gray	48" (1219 mm)	100' (30.5 m)
BSG60CH	Charcoal	60" (1524 mm)	100' (30.5 m)
BSG60BRZ	Bronze	60" (1524 mm)	100' (30.5 m)
BSG60GRY	Gray	60" (1524 mm)	100' (30.5 m)

Minimum order: 1 roll. All Screen Rolls can be combined for quantity pricing.

CRL Even-Weave Solar Screen Mesh

- Uniform 17 x 14 Weave
- Blocks Up to 80% of the Sun's Heat
- Made From Durable Polyester
- Available in Three Colors

Even-Weave Solar Screen Mesh is the latest generation of exterior shading products. The main difference between CRL Solar Screen and Even-Weave is that the 17 x 14 weave is uniform like an 18 x 16 mesh, and not a staggered weave like Solar Screen. This strong vinyl-coated polyester wire is UV protected, mildew and fade resistant, and is easily washed with soap and water.

EVEN-WEAVE SOLAR SCREEN MESH

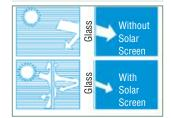
CAT. NO.	COLOR	WIDTH	LENGTH
SSW36BL	Black	36" (914 mm)	100' (30.5 m)
SSW36BRW	Brown	36" (914 mm)	100' (30.5 m)
SSW36STU	Stucco	36" (914 mm)	100' (30.5 m)
SSW48BL	Black	48" (1219 mm)	100' (30.5 m)
SSW48BRW	Brown	48" (1219 mm)	100' (30.5 m)
SSW48STU	Stucco	48" (1219 mm)	100' (30.5 m)
SSW60BL	Black	60" (1524 mm)	100' (30.5 m)
SSW60BRW	Brown	60" (1524 mm)	100' (30.5 m)
SSW60STU	Stucco	60" (1524 mm)	100' (30.5 m)

Minimum order: 1 roll. All Screen Rolls can be combined for quantity pricing.



54 x 18 Mesh

Solar Screen Absorbs and Dissipates as much as 70% of Transmitted Heat



Even-Weave Absorbs and Dissipates as much as 80% of Transmitted Heat





17 x 14 Mesh

CRL Screen Consultation Service



To fabricate screens in production-level quantities, working with the right tools and shop equipment will make the difference between a profitable screen and one that costs more than you anticipated.

CRL has decades of experience in the field of window and door screens and trained Technical Sales personnel to provide assistance in selecting the fabrication tools and supplies that will best suit your needs and fit your budget. Contact them at (800) 421-6144 in the U.S., (877) 421-6144 in Canada or (323) 588-1281 International. Ask for Door and Window Technical Sales at Ext. 7520. You can also send e-mail from the home page of **crlaurence.com**. Click on Contact Us, and then click on Technical Sales.

CRL Stainless Steel Screen Wire

- 304L Alloy 18 x 18 Stainless Steel Mesh
- Superior Insect Protection
- Black Powder Coated Finish

CRL Stainless Steel Screen Wire is made from a .0075" diameter 304L alloy stainless steel thread. The 18 x 18 mesh is much stronger than conventional screen cloth and offers superior insect protection. This mesh has a black powder coated finish to cut down on glare and provide added corrosion protection. Another added bonus to using stainless steel is that it can be used in direct contact with treated wood. 50 foot rolls are available in two standard widths.



STAINLESS STEEL SCREEN WIRE

CAT. NO.	COLOR	WIDTH	LENGTH
SSM36BL	Black	36" (914 mm)	50' (15.2 m)
SSM48BL	Black	48" (1219 mm)	50' (15.2 m)

Minimum order: 1 roll. All Screen Rolls can be combined for quantity pricing.

CRL Bronze Screen Wire

- Made from 90% Copper and 10% Zinc
- 18 x 14 Mesh .011" Thread Diameter
- Oxidizes to a Rich Bronze Color
- Excellent Strength and Durability for **Coastal and Desert Regions**

CRL Bronze Screen Wire has an 18 x 14 mesh and rolls into the screen frame just like aluminum screen. Although it has a shiny brass color when new, once exposed to weather it will slowly turn into a rich bronze color. Made to last for years, even in the harshest environments. Affordable and easy to handle 50 foot rolls are available in five widths.



CAT. NO.	COLOR	WIDTH	LENGTH
BRZW24	Bronze	24" (610 mm)	50' (15.2 m)
BRZW30	Bronze	30" (762 mm)	50' (15.2 m)
BRZW36	Bronze	36" (914 mm)	50' (15.2 m)
BRZW48	Bronze	48" (1219 mm)	50' (15.2 m)
BRZW60	Bronze	60" (1524 mm)	50' (15.2 m)

Minimum order: 1 roll. All Screen Rolls can be combined for quantity pricing

CRL Galvanized Steel Screen Wire

- Extra Strength Screen Wire is Stronger Than Aluminum in Every Application
- 18 x 14 Electro-Statically Galvanized Mesh

Use our Galvanized Screen Wire when you require extra strength. This is a tough .009 gauge, 18 x 14 mesh electro-statically galvanized mesh. 100 foot rolls are available in four widths. NOTE: This material is steel and therefore is subject to corrosion over time when used in exterior applications.



usalum.com



GALVANIZED SCREEN WIRE

COLOR	WIDTH	LENGTH
Gray	24" (610 mm)	100' (30.5 m)
Gray	30" (762 mm)	100' (30.5 m)
Gray	36" (914 mm)	100' (30.5 m)
Gray	48" (1219 mm)	100' (30.5 m)
	Gray Gray Gray	Gray 24" (610 mm) Gray 30" (762 mm) Gray 36" (914 mm)

Minimum order: 1 roll, All Screen Rolls can be combined for quantity pricing.



CRL Columbia Manufacturing Roll Forming Capabilities


- Custom Sized Shapes Made to Your Precise Specifications
- Roll Formed Aluminum From .018" to .039" or Steel From .015" to .018"
- Private Labeled Boxes Using Your Company's Artwork
- Production Capabilities up to 70,000 Linear Feet Per Day
- Stock Colors: Mill, White, Bronze, Gray, and Navajo
- Custom Colors Available on Request

CRL Columbia's 73,000 sq. ft. roll forming plant is located in Gardena, California and can provide you with a multitude of services to fit your window and door lineal requirements. Our 9 precision roll forming machines can continuously form both aluminum and steel material in whatever shape, color, and length needed and then package them in unmarked or printed boxes with your brand label.

Each of our machines uses precision formed roll tools made to your specification to produce quality finished parts with very short lead times.

To learn more about CRL Columbia Manufacturing roll forming capabilities and to receive a quotation for your job requirements, please contact us by e-mail at **customerservice@columbiamfg.com** or call us toll free at (800) 729-3667 and ask for extension 3973.









CRL Columbia Roll Formed Screen Frame and Corners

- Built-In Camber
- .020" Gauge Aluminum*
- Five Sizes
- Up To Five Finishes









Plastic Miter Cut Corners

Plastic Square Cut Corners











ROLL FORMED SCREEN FRAME CAT. NO.	FINISH	SIZE	QTY/CASE	ALUMINUM MITER CUT CORNERS CAT. NO.	PLASTIC MITER CUT CORNERS CAT. NO.	PLASTIC SQUARE CUT CORNERS CAT. NO.
WSF344M	Mill	3/4" x 1/4" (19.1 x 6.4 mm)	200	WSC104	- NEW!	SWSC14GRY
WSF344BRZ	Bronze	3/4" x 1/4" (19.1 x 6.4 mm)	200	WSC104	-	SWSC14BRZ
WSF344BGE	Beige	3/4" x 1/4" (19.1 x 6.4 mm)	200	WSC104	-	SWSC14BGE
WSF344W	White	3/4" x 1/4" (19.1 x 6.4 mm)	200	WSC104	-	SWSC14W
WSF345M	Mill	3/4" x 5/16" (19.1 x 7.9 mm)	144	WSC105	WSPC105	SWSC516GRY
WSF345GRY	Gray	3/4" x 5/16" (19.1 x 7.9 mm)	144	WSC105	WSPC105	SWSC516GRY
WSF345BRZ	Bronze	3/4" x 5/16" (19.1 x 7.9 mm)	144	WSC105	WSPC105	SWSC516BRZ
WSF345BGE	Beige	3/4" x 5/16" (19.1 x 7.9 mm)	144	WSC105	WSPC105	SWSC516BGE
WSF345W	White	3/4" x 5/16" (19.1 x 7.9 mm)	144	WSC105	WSPC105	SWSC516W
WSF346M	Mill	3/4" x 3/8" (19.1 x 9.5 mm)	128	WSC106	WSPC106	SWSC38GRY
WSF346GRY	Gray	3/4" x 3/8" (19.1 x 9.5 mm)	128	WSC106	WSPC106	SWSC38GRY
WSF346BRZ	Bronze	3/4" x 3/8" (19.1 x 9.5 mm)	128	WSC106	WSPC106	SWSC38BRZ
WSF346BGE	Beige	3/4" x 3/8" (19.1 x 9.5 mm)	128	WSC106	WSPC106	SWSC38BGE
WSF346W	White	3/4" x 3/8" (19.1 x 9.5 mm)	128	WSC106	WSPC106	SWSC38W
WSF347M	Mill	3/4" x 7/16" (19.1 x 11.1 mm)	104	WSC107	WSPC107	SWSC716GRY
WSF347GRY	Gray	3/4" x 7/16" (19.1 x 11.1 mm)	104	WSC107	WSPC107	SWSC716GRY
WSF347BRZ	Bronze	3/4" x 7/16" (19.1 x 11.1 mm)	104	WSC107	WSPC107	SWSC716BRZ
WSF347BGE	Beige	3/4" x 7/16" (19.1 x 11.1 mm)	104	WSC107	WSPC107	SWSC716BGE
WSF347W	White	3/4" x 7/16" (19.1 x 11.1 mm)	104	WSC107	WSPC107	SWSC716W
WSF17M	Mill	1" x 7/16" (25.4 x 11.1 mm)	84	WSC108	_	_
WSF17GRY	Gray	1" x 7/16" (25.4 x 11.1 mm)	84	WSC108	_	_
WSF17BRZ	Bronze	1" x 7/16" (25.4 x 11.1 mm)	84	WSC108	_	_
WSF17BGE	Beige	1" x 7/16" (25.4 x 11.1 mm)	84	WSC108	_	_
WSF17W	White	1" x 7/16" (25.4 x 11.1 mm)	84	WSC108	_	_

Minimum order: 1 each 12'-2" (3.7 m) stock length. All Screen Frame can be combined for quantity pricing. A packing charge will be added to orders of fewer then 12 stock lengths.

Minimum order: 100 corners. All Corners can be combined for quantity pricing.

^{*}Because of tolerances in coil stock and stretch in the roll-forming process, stock thicknesses can range from advertised thickness plus or minus .002".

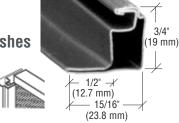
CRL Columbia High Quality Aluminum Specialty Screen Frames

Our Specialty Screen Frame and sections make it possible to install window screens in virtually all types of windows: casement, awning, project-out, and commercial. You can also use them for screened-in patios and porch enclosures.

CRL 1/2" Standoff **Frame**

Available in Three Finishes

The 1/2" standoff leg allows screen installation in windows where a screen wicket is used. This .025 mil thickness Frame uses our WSC111 or WSC113 Corners, and our SS175 Series Spline. 12' 2" (3.7 m) Stock Lengths.



See Wickets Page CL59

3/4

19 mm)

90 LENGTHS PER CASE

CAT. NO.	FINISH
WSFS12GRY	Gray
WSFS12BRZ	Bronze
WSFS12W	White

Minimum order: 1 stock length. All Screen Frame can be combined for quantity pricing. A packing charge will be added

CRL 3/4" Standoff

Available in Three Finishes

The 3/4" standoff leg allows screen installation in windows where a screen wicket is used. This .025 mil thickness Frame uses our WSC111 or WSC113 Corners, and our SS175 Series Spline. 12' 2" (3.7 m) Stock Lengths.



See Wickets Page CL59

90 LENGTHS PER CASE

CAT. NO.	FINISH
WSFS34GRY	Gray
WSFS34BRZ	Bronze
WSFS34W	White

Minimum order: 1 stock length. All Screen Frame can be combined for quantity pricing. A packing charge will be added to orders of fewer than 12 stock lengths

CRL 1/2" Lip Frame

 Available in **Three Finishes**

allows installation where no backing is available for a box-type frame, or for recessed mounting. This .025 mil thickness Frame

1-1/4" ⊬(31.8 mm) Our 1/2" face Lip Frame 1/2" (12.7 mm) 7/16"-(11.1 mm)

uses our WSC111 Miter-Cut Corners, and our SS175 Series Spline. 12' 2" (3.7 m) Stock Lengths.

CRL Standard 5/16" **Lip Frame**

Our WSFL7 Standard 5/16" Lip Frame allows for inset mounting within a frame. Spline opening is on the outside of the inset portion of the frame. This .020 mil thickness Frame uses our Cat.

No. WSC117 Miter-Cut Corners 120 LENGTHS PER CASE or Cat. No. SWSCL7 Square Lip Frame Corners and our 5C120 Series Spline. 12' 2" (3.7 m) Stock Lengths.

11/16" (17.5 mm) (25.4 mm) 5/16" (7.9 mm) ∠3/8". (9.5 mm)

CAT. NO.	FINISH
WSFL7BRZ	Bronze
WSFL7W	White

Minimum order: 1 stock length. All Screen Frame can be combined for quantity pricing. A packing charge will be added to orders of fewer than 12 stock lengths.

70 LENGTHS PER CASE

CAT. NO.	FINISH
WSFL1PGRY	Gray
WSFL1PBRZ	Bronze
WSFL1PW	White

Minimum order: 1 stock length. All Screen Frame can be combined for quantity pricing. A packing charge will be added to orders of fewer than 12 stock lengths.

SCREEN CORNERS FOR WSFL7

CAT. NO.	DESCRIPTION
WSC117	Plastic Miter Cut Corner
SWSCL7BRZ	Bronze Square Cut Corner
SWSCL7W	White Square Cut Corner

Minimum order: 100 each. Can be combined with other bulk screen hardware for quantity pricing.

CRL Reverse 5/16" Lip Frame

Our WSFL8 Reverse 5/16" Lip Frame allows for inset mounting within a frame. Spline opening is on the inside of the inset portion of the frame. This .020 mil thickness Frame uses our Cat. No. WSC117 Miter-Cut Corners or Cat. No. SWSCL8 Square Lip Frame Corner and our 5C120 Series Spline. 12' 2" (3.7 m) Stock Lengths.

120 LENGTHS PER CASE

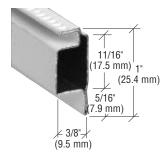
CAT. NO.	FINISH
WSFL8BRZ	Bronze
WSFL8W	White

Minimum order: 1 stock length. All Screen Frame can be combined for quantity pricing. A packing charge will be added to orders of fewe than 12 stock lengths

SCREEN CORNERS FOR WSFL8

DESCRIPTION
Plastic Miter Cut Corner
Bronze Square Cut Corner
White Square Cut Corner

Minimum order: 100 each. Can be combined with other bulk screen hardware for quantity pricing





CRL Andersen Window Screen Frame

Our 3/4" x 7/16" Screen Frame and Corners are available in matching Andersen Sandstone, Terratone, and White colors. Uses our SS175 or 5C175 Series Screen Spline. 12' 2" (3.7 mm) stock lengths.

40 LENGTHS PER CASE

CAT. NO.	FINISH
WSFA1SAN	Sandstone
WSFA1TER	Terratone
WSFA1W	White

Minimum order: 1 stock length. All Screen Frame can be combined for quantity pricing. A packing charge will be added to orders of fewer than 12 stock lengths.

FRAME CORNERS

CAT. NO.	FINISH
PL16263	Sandstone
PL16264	Terratone
PL16265	White
Minimum order: 1 nack	



CRL Plastic Wickets

Available in Gray, White, Bronze or Black

Our Plastic Wickets for screen frames allow for access to casement or awning window operators. They have a snap-type latch for sure closure. Install the same screen wire in these plastic wickets as the rest of your screen. CRL recommends using Cat. No. 5C135 Spline with aluminum wire and Cat. No. 5C175 Spline with fiberglass wire. 1 per package.

PLASTIC WICKETS

CAT. NO.	FINISH	WIRE TYPE
828M	Gray	No-Wire
828BRZ	Bronze	No-Wire
828W	White	No-Wire
828BL	Black	No-Wire
Minimum order: 1 each. All Alum	ninum Wickets can be combined for quantity pricing.	



CRL Aluminum Wickets

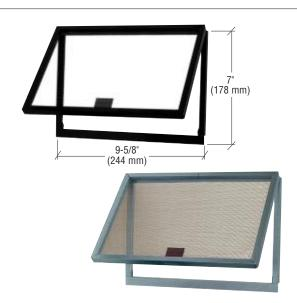
New Finishes in Either Pre-Screened or No-Wire Models

Now there's an even larger variety of our popular Screen Wickets. Choose from pre-screened or no-wire models in four finishes. All Wickets include a stainless steel latch, a plastic pull tab, and an aluminum continuous hinge.

ALUMINUM WICKETS

CAT. NO.	FINISH	WIRE TYPE
AW999M	Mill	No-Wire
AW999A	Clear Anodized	No-Wire
AW999BRZ	Bronze	No-Wire
AW999W	White	No-Wire
AW200MF	Mill	Charcoal Fiberglass
AW400AF	Clear Anodized	Charcoal Fiberglass
AW600BF	Bronze	Charcoal Fiberglass
AW800WF	White	Charcoal Fiberglass

Minimum order: 1 each. All Aluminum Wickets can be combined for quantity pricing



usalum.com

CRL 5/8" x 5/16" Roll Formed **Aluminum Spreader Bars**

- Prevents Screen Frame From Bowing In
- Easy to Install
- Four Finishes to Choose From

5/8" x 5/16" (15.9 x 7.9 mm) box type Spreader Bar made of .025 mil (.64 mm) thickness roll formed aluminum. Adds rigidity and strength to large size screens. Almost always installed across the mid-point of the screen's longest side. Installs with our Cat. No. WSC112 Spreader Bar Clips.


CAT. NO.	FINISH	STOCK LENGTH	QTY/CASE
WSSB58M	Mill	12' 2" (3.7 m)	50
WSSB58GRY	Gray	12' 2" (3.7 m)	50
WSSB58BRZ	Bronze	12' 2" (3.7 m)	50
WSSB58W	White	12' 2" (3.7 m)	50

Minimum order: 1 stock length. A Packing Charge will be added to orders of fewer than 12 stock lengths. Stock lengths longer than 98" (2.49 m) must ship common carrier, unless you specify we cut them for U.P.S. A Cutting Charge will apply. Finishes can be combined for quantity pricing.

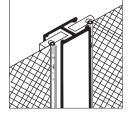


CRL 7/16" Extruded **Aluminum Splicing Bars**

Accepts All 7/16" (11.1 mm) Box **Type Screen Frame**



1" (25.4 mm) face width with 7/16" (11.1 mm) inside channel width "H" shaped screen Splicing Bar made from .045 mil (1.1 mm) thickness extruded aluminum. Used to splice two or more screens together. NOTE: Splicing Bar is not cambered.



CAT. NO.	FINISH	STOCK LENGTH	QTY/CASE
WSHB7A	Clear Anodized	12' 2" (3.7 m)	50

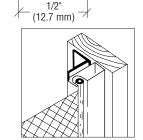
Minimum order: 1 stock length. A Packing Charge will be added to orders of fewer than 12 stock lengths. Stock lengths longer than 98" (2.49 m) must ship common carrier, unless you specify we cut them for U.P.S. A Cutting Charge will apply.

CRL 1/2" x 1/2" Roll Formed **Aluminum Angle Stops**

 Typical Applications **Include Using as a Back** Stop for Flush Screen Frame Installations

 Pre-Punched for **Fasteners**

1/2" x 1/2" (12.7 x 12.7 mm) Angle Stop is made of .025 mil (.64 mm) thickness roll formed aluminum. Pre-punched 1/8" (3.2 mm) holes every 6" (152 mm).




CAT. NO.	FINISH	STOCK LENGTH	QTY/CASE
WSAS12M	Mill	12' (3.6 m)	50

Minimum order: 1 stock length. A Packing Charge will be added to orders of fewer than 12 stock lengths. Stock lengths longer than 98" (2.49 m) must ship common carrier, unless you specify we cut them for U.P.S. A Cutting Charge will apply.

CRL Adjustable Window Screens

These CRL Adjustable Window Screens are made from 5/16" (7.9 mm) thick screen frame with square cut corners. The screen is charcoal fiberglass and is secured with black spline.

- Installs in Seconds Without Tools
- Fits Most Wood, Vinyl and Metal, Single and **Double Hung Windows**
- Adjustable Width



CAT. NO.	FINISH	HEIGHT	WIDTH RANGE
AWS2547M	Mill	20" (508 mm)	25" to 47" (635 to 1194 mm)
AWS2547BRZ	Bronze	20" (508 mm)	25" to 47" (635 to 1194 mm)
AWS2547W	White	20" (508 mm)	25" to 47" (635 to 1194 mm)

Minimum order: 1 each, Finishes can be combined for quantity pricing



500 Foot Rolls

CRL Screen Retainer Spline

- High Quality Vinyl Holds Screen Wire Securely
- Economical 15 Pound Bulk Rolls

CRL Screen Retainer Spline is a high quality serrated, hollow core vinyl for repairing, rescreening or fabricating window, door and patio screens. Black is best used with bronze frame and/or charcoal color screen wire; gray blends well with aluminum screening and frames. Bulk rolls are easy to handle and your best value.



BULK 15 POUND ROLLS

GRAY CAT. NO.	BLACK CAT. NO.	APPROX. SIZE	APPROX. FT./ROLL
SS125B	SSBL125B	.125"	2670' (813.8 m)
SS135B	SSBL135B	.135"	2190' (667.5 m)
SS150B	SSBL150B	.150"	1815' (553.2 m)
SS165B	SSBL165B	.165"	1500' (457.2 m)
SS170B	SSBL170B	.170"	1410' (429.8 m)
SS175B	SSBL175B	.175"	1320' (402.3 m)
SS180B	SSBL180B	.180"	1200' (365.8 m)
SS185B	SSBL185B	.185"	1140' (347.5 m)
SS190B	SSBL190B	.190"	1090' (332.2 m)
SS200B	SSBL200B	.200"	990' (301.8 m)
SS220B	SSBL220B	.220"	810' (246.9 m)
SS230B	SSBL230B	.230"	780' (237.7 m)
SS235B	_	.235"	750' (228.6 m)
SS250B	SSBL250B	.250"	650' (198.1 m)

Minimum order: 1 roll. Sizes and colors can be combined for quantity pricing.

CRL Foam Core Screen Spline

- New Sizes
- More Resilient and Versatile Than Vinyl

Foam Core Screen Spline has more compressibility than Vinyl Spline, and therefore will work in a broader range of spline groove widths. The .270 diameter is an excellent substitute for metal U-channel spline.

crlaurence.com



BLACK CAI. NO.	APPRUX. SIZE	FI./KULL
FSS120	.120"	500' (152.4 m)
FSS135	.135"	500' (152.4 m)
FSS145	.145"	500' (152.4 m)
FSS155	.155"	500' (152.4 m)
FSS160	.160"	500' (152.4 m)
FSS170	.170"	500' (152.4 m)
FSS180	.180"	500' (152.4 m)
FSS190	.190"	500' (152.4 m)
FSS200	.200"	500' (152.4 m)
FSS225	.225"	500' (152.4 m)
FSS235	.235"	500' (152.4 m)
FSS250	.250"	500' (152.4 m)
FSS270	.270"	500' (152.4 m)

Minimum order: 1 roll. Sizes can be combined for quantity pricing.

New Sizes

• Same High Quality Spline in Handy **500 Foot Rolls**

500 FOOT (15.4			
GRAY CAT. NO.	BLACK CAT. NO.	APPROX. SIZE	FT./ROLL
5C090	5CBL090	.090"	500' (152.4 m)
5C120	5CBL120	.120"	500' (152.4 m)
5C125	5CBL125	.125"	500' (152.4 m)
5C130	5CBL130	.130"	500' (152.4 m)
5C135	5CBL135	.135"	500' (152.4 m)
5C140	5CBL140	.140"	500' (152.4 m)
5C145	5CBL145	.145"	500' (152.4 m)
5C150	5CBL150	.150"	500' (152.4 m)
5C155	5CBL155	.155"	500' (152.4 m)
5C160	5CBL160	.160"	500' (152.4 m)
5C165	5CBL165	.165"	500' (152.4 m)
5C170	5CBL170	.170"	500' (152.4 m)
5C175	5CBL175	.175"	500' (152.4 m)
5C180	5CBL180	.180"	500' (152.4 m)
5C185	5CBL185	.185"	500' (152.4 m)
5C190	5CBL190	.190"	500' (152.4 m)
5C195	5CBL195	.195"	500' (152.4 m)
5C205	5CBL205	.205"	500' (152.4 m)
5C210	5CBL210	.210"	500' (152.4 m)
5C215	5CBL215	.215"	500' (152.4 m)
5C225	5CBL225	.225"	500' (152.4 m)
5C240	5CBL240	.240"	500' (152.4 m)
5C245	5CBL245	.245"	500' (152.4 m)
5C260	5CBL260	.260"	500' (152.4 m)
5C270	5CBL270	.270"	500' (152.4 m)

Minimum order: 1 roll. Sizes and colors can be combined for quantity pricing.

CRL Flat Vinyl Screen Spline

 Popular Spline for **Patio Enclosures**

Solid Flat Vinyl Screen Spline comes in two widths to fit most patio frame applications.



BLACK CAT. NO.	WIDTH	FT./ROLL
FS315BL	.315" (8 mm)	500' (152.4 m)
FS344BL	.344" (8.7 mm)	500' (152.4 m)

Minimum order: 1 roll. Sizes can be combined for quantity pricing.



CRL Screening Systems

CRL ScreenEze™ Screen System

- Stronger and More Durable than Ordinary Screen Systems
- Easy to Install No Stretching, No Staples, No Spline
- Safe, Versatile, and Cost Effective
- Painted Self-Drilling Screws Included

This patented ScreenEze™ System is an easy-to-install two-piece snap design which does not require spline or rolling tools. The base is extruded aluminum, and the snap cap is extruded vinyl. Simply attach the base along the entire edge of the inside or outside perimeter of your opening. Lay your screen wire on the face of the base angle and snap the vinyl onto one side. Then pull the wire across the opening, pulling just tight enough to take out the slack, and snap the vinyl cap onto the opposing side. As the vinyl cap depresses onto the base, the wire is pulled into the cap channel thereby stretching the wire. There's no need to worry about bending or bowing the base angle since it will be firmly attached to the frame opening with self-drilling screws 10" apart (painted screws are supplied). The ScreenEze™ System works with all 18 x 16, 18 x 14, and 20 x 20 mesh fiberglass screen wire. Angular openings are no problem, just measure the opening and miter the ends of the frame. As an added bonus, the screen wire can be removed during the cold winter months and replaced with clear vinyl to give an additional thermal break and air seal. Set Includes: Extruded Aluminum Angle, Vinyl Cap, and painted Screws. NOTE: Screen wire not included.









1. Position Vinyl Cap over the Aluminum Bead.

2. Snap Vinyl Cap onto the Aluminum Bead so it's fully seated.

SCREENEZE"

CAT. NO.	COLOR	LENGTH
SEZ96BRZ	Bronze	96" (2.4 m)
SEZ96S	Sand	96" (2.4 m)
SEZ96W	White	96" (2.4 m)

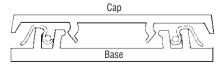
Minimum order: 1 set, Packing charge added to orders of less than 10 sets. Colors can be combined for quantity pricing.

CRL Screen Tight™ System

- Vinyl Screening System for Professionals and "Do-It Yourselfers"
- Low Maintenance, Never Needs Painting
- No Rusty Nails, Staples or Loose Screens


CRL Screen Tight™ Vinyl Screen Frame is a common sense approach to screening a porch or sun room area. The base attaches to existing 2x4 or 4x4 wood framing with wood screws, roof tacks, or staples. NOTE: Screen wire and spline not included.

CCDEEN TICUT™ COMPONENTS



- A. Base attaches to 2x4 or 4x4 wooden frame.
- **B.** Insert screen and spline into the spline groove.
- C. Cap snaps onto base.

SCHEEN HIGHT COMPONENTS					
DESCRIPTION	CAT. NO.	COLOR	LENGTH		
1-1/2" (38.1 mm) Wide Cap	CAP18BE8 CAP18W8	Beige White	96" (2.4 m) 96" (2.4 m)		
1-1/2" (38.1 mm) Wide Base	BAS188	Black	96" (2.4 m)		
3-1/2" (88.9 mm) Wide Cap	CAP38BE8 CAP38W8	Beige White	96" (2.4 m) 96" (2.4 m)		
3-1/2" (88.9 mm) Wide Base	BAS388	Black	96" (2.4 m)		



Minimum order is 5 lengths of one size and color. Colors can be combined for quantity pricing.

Design Your Own Custom Windows With CRL Grids and Muntin Bars

- Simulates French or Colonial Windows
- Exterior Applied Aluminum Grids
- Interior Applied Muntin Bars





This CRL Ribbed Aluminum Grid stock is designed to be installed onto existing glass windows to produce a French or Colonial window appearance. The Grid is applied to the window surface using Cat. No. RTV408C Clear Silicone as an adhesive.

CAT. NO.	COLOR
GR090BRZ	Bronze
GR092W	White

Minimum order: 50 each. Lengths can be shipped via UPS. Finishes and sizes can be combined for quantity pricing.

CRL Muntin Bars

- Fit Inside Spacer Frame to Create **Colonial-Style Insulating Glass Units**
- Easy to Fabricate

CRL Muntin Bars add a distinctive flair to your Insulating Glass units. They are ideal for the fabrication of Colonial-style windows. Muntin Bars are cut to size, and then assembled with CRL Muntin Bar Clips before being placed inside the unit.

For a professional 'crisscross' effect, use the CRL Manual Muntin Bar Notcher or the CRL Air Powered Muntin Bar Notcher and secure with the proper CRL Internal Muntin Joiners (see page CL64).

Stock lengths of Muntin Bars are 12' 8" (3.9 m). There are two available finishes that will complement the trim of almost any home.



usalum.com

WHITE	BRONZE	SIZE	QTY/CASE
CAT. NO.	CAT. NO.	Width X Height	
36006W	36006BRZ	13/16" x 3/16" (20.6 x 4.8 mm)	50
36009W	36009BRZ	9/16" x 3/16" (14.3 x 4.8 mm)	50
36012W	36012BRZ	5/8" x 3/16" (15.9 x 4.8 mm)	50
36004W	36004BRZ	3/4" x 3/16" (19 x 4.8 mm)	50

Minimum order: 1 stock length. A Packing Charge will be added to orders fewer than 20 combined lengths. Stock lengths longer than 98" (2.49 m) must ship common carrier, unless you specify we cut them for U.P.S. A Cutting Charge will apply. Sizes and colors can be combined for quantity pricing.






CRL Internal Muntin Joiner

• For Joining Notched Muntin Bars

The CRL Internal Muntin Joiner holds the notched bar intact during the grid and frame assembly. It makes assembling Muntin Bars easier and more manageable, especially for larger sized Insulating Glass units. Two sizes fit most applications.



Minimum order: 100 each. Must be ordered in increments of 100. All Muntin supplies can be combined for quantity pricing

CRL Flexible Muntin Locator

 Secures Sunburst and Wagon-Wheel Windows

Use the CRL Flexible Muntin Locator to secure sunburst and wagon-wheel windows in their frames. The flexible end pin helps eliminate unsightly gaps. They are an excellent aid in the fabrication of Insulating Glass units.





CAT. NO.	FITS BAR	QTY/BOX
AM06	36004/36006	100
AM12	36009/36012	100

Minimum order: 100 each. Must be ordered in increments of 100. All Muntin supplies can be combined for quantity pricing.

CRL Sunburst Muntin Joiner

- For Circle Top Windows
- Use With 36012 Muntin Bars Only

CRL Sunburst Muntin Joiners make half and full-circle windows easy to fabricate. The white, flexible nylon holds the muntin bar securely, producing great looking wagon-wheel windows. These Joiners are made for use with CRL 36012 Muntin Bars only.





CAT. NO.	FITS BAR	QTY/B0X
AM601	36012	100

Minimum order: 100 each. Must be ordered in increments of 100. All Muntin supplies can be combined for quantity pricing.

CRL Muntin Clips

- Designed to Work With CRL Muntin Bars
- Made From Durable Nylon









CAT. NO. 61071

CAT. NO. 61070

CAT. NO. 61072

CAT. NO. 61073

CRL Muntin Clips are designed to fit tightly in CRL Muntin Bars to properly secure the Muntin Assembly within the air space of an Insulating Glass unit.



CAT. NO.	FITS BAR	PRONGS	QTY/BOX
61071	36006	1	100
61070	36009	1	100
61072	36012	1	100
61073	36004	2	100

Minimum order: 100 each. Must be ordered in increments of 100. All Muntin supplies can be combined for quantity pricing



A TO Z PRODUCT INDEX

A	Н			
Adjustable Safety BarsC		CL60	Spline	CL61
Adjustable Window ScreensC			Spreader Bar	
Aloha Sliding Screen Door KitsC	, , ,		Screen Door	
Aluminum	Hinges		Closers	CL47
Angle StopC	•		Displays	
GridsC	_		Grilles	
Screen FrameCL57-C		CL 53	KitsCL	
Screen Frame CornersCL57-C			Retractable	,
Screen WireC			Sliding	
Splicing H-BarC		CI 44 CI 46	Screen Frame	OL41-GL40
				CL 57 CL 50
Spreader BarC			Aluminum	
WicketsC		UL27	Andersen	
Andersen Screen Frame and CornersC			Corners	
Anniston Steel Security Screen DoorsC			Lip Type	
Architectural Steel Sliding Screen DoorsC			Standoff Type	CL58
Ashville Wood Screen DoorsC			Screen Wire	
AstragalsC		CL44-CL46	Aluminum	
Atlas Steel Security Screen DoorsC	.23		Bronze	CL55
Atrium Steel Security Screen DoorsC	.23		Even-Weave Solar	
	Laredo Wood Screen Doors	CL38	Fiberglass	CL51-CL53
В	Lincoln Wood Screen Doors	CL38	Galvanized Steel	
Belvedere Steel Security Screen DoorsC	.21 Lip Type Screen Frame	CL58	Heavy-Duty	CL52
Bravo Hinged Steel Screen DoorsC			Micro-Weave Insect	
Bronze Screen WireC			Pet Resistant	
Bulk Fiberglass Screen WireC			Stainless Steel	
Dailt I iberglass objecti Wile	===	CI 10		
0	Magnum Steel Security Screen Doors		ScreenEze™ Patio Screen System	
C	Magnum Steel Security Sidelites		Screen Tight™ Patio Screen System .	
Calypso Steel Security Screen DoorsC			Security Screen Doors	
Carmel Wood Screen DoorsC	.39 Micro-Weave Insect Screen Wire	CL53	Serrated Screen Spline	CL61
Champion Series Sliding Screen Door KitsC	.46 Modesto Wood Screen Doors	CL38	Sierra Hinged Vinyl Screen Doors	CL35
Charleston Wood Screen DoorsC	.37 Monterey Wood Screen Doors	CL39	Sill Track Covers	CL47
Cherokee Steel Security Screen DoorsC	.25 Muntin Bars, Clips, Joiners, and Locator	'S	Sliding Glass Door Security Bars	CL47
Clear Vinyl FilmC	· · · · · · · · · · · · · · · · · · ·		Sliding Screen	
CM Supreme Steel Sliding Screen DoorsC			Door Grilles	CI 48
Colonial Hinged Steel Screen DoorsC			Door Kits	
=		CI 20	Doors	
Columbia Hinged Vinyl Screen DoorsC				
Columbia Manufacturing CapabilitiesC			Solar Screen Mesh	
Columbia Roll Formed Screen FrameC	•	CL27	Spindle Wood Screen Doors	CL38
Compass Steel Security Screen DoorsC	_		Spline	
CRL Security ScreenC	_02		Flat	CL61
	Oakhurst Hinged Steel Screen Doors	CL31	Foam Core	CL61
	One Way Security Screws and Tool	CL26	Serrated Screen	CL61
D	, ,		Spreader Bar	CL60
DeadboltsC	27 P		Square Cut Screen Corners	
	-21 -	CI 27	Stainless Steel Screen Wire	
Dealer DisplaysCL15-CL16, C			Standard Duty Sliding Screen Door K	
Deluxe Sliding Screen Door KitsC				
_	Patio Sliding Screen Doors	CL41-CL46	Standoff Screen Frame	CL58
E	Pet Resistant Screen Mesh	CL41-CL46 CL53	Standoff Screen FrameSteel Screen Wire	CL58 CL55
Elegance Wood Screen DoorsC	Pet Resistant Screen Mesh Pioneer KBS Hinged Steel Screen Doors	CL41-CL46 CL53 sCL29	Standoff Screen FrameSteel Screen WireSteel Security Screen Doors	CL58 CL55 CL17-CL26
	Pet Resistant Screen Mesh	CL41-CL46 CL53 sCL29 CL40	Standoff Screen Frame Steel Screen Wire Steel Security Screen Doors Steelbreeze Hinged Steel Screen Doo	CL58 CL55 CL17-CL26 orsCL30
Elegance Wood Screen DoorsC	Pet Resistant Screen Mesh	CL41-CL46 CL53 sCL29 CL40	Standoff Screen FrameSteel Screen WireSteel Security Screen Doors	CL58 CL55 CL17-CL26 orsCL30
Elegance Wood Screen Doors	Pet Resistant Screen Mesh	CL41-CL46 CL53 sCL29 CL40	Standoff Screen Frame Steel Screen Wire Steel Security Screen Doors Steelbreeze Hinged Steel Screen Doors Sunset Steel Security Screen Doors .	CL58 CL55 CL17-CL26 orsCL30
Elegance Wood Screen Doors	Pet Resistant Screen Mesh	CL41-CL46 CL53 sCL29 CL40	Standoff Screen Frame Steel Screen Wire Steel Security Screen Doors Steelbreeze Hinged Steel Screen Doo	CL58 CL55 CL17-CL26 orsCL30
Elegance Wood Screen Doors	Pet Resistant Screen Mesh	CL41-CL46 CL53 sCL29 CL40 CL53	Standoff Screen Frame Steel Screen Wire Steel Security Screen Doors Steelbreeze Hinged Steel Screen Doors Sunset Steel Security Screen Doors .	CL58CL55CL17-CL26 orsCL30CL22
Elegance Wood Screen Doors	Pet Resistant Screen Mesh	CL41-CL46 CL53 sCL29 CL40 CL53	Standoff Screen Frame Steel Screen Wire Steel Security Screen Doors Steelbreeze Hinged Steel Screen Doors Sunset Steel Security Screen Doors .	
Elegance Wood Screen Doors	Pet Resistant Screen Mesh	CL41-CL46 CL53 \$CL29 CL40 CL53	Standoff Screen Frame	
Elegance Wood Screen Doors	Pet Resistant Screen Mesh	CL41-CL46 CL53 \$CL29 CL40 CL53	Standoff Screen Frame Steel Screen Wire Steel Security Screen Doors Steelbreeze Hinged Steel Screen Doors Sunset Steel Security Screen Doors T T-Bar Wood Screen Doors Titan Vinyl Sliding Screen Doors	
Elegance Wood Screen Doors	Pet Resistant Screen Mesh	CL41-CL46 CL53 5CL29 CL40 CL53	Standoff Screen Frame Steel Screen Wire Steel Security Screen Doors Steelbreeze Hinged Steel Screen Doors Sunset Steel Security Screen Doors T T-Bar Wood Screen Doors Titan Vinyl Sliding Screen Doors	
Elegance Wood Screen Doors	Pet Resistant Screen Mesh	CL41-CL46CL53 6CL29CL53CL53CL40CL31CL42CL42CL61	Standoff Screen Frame Steel Screen Wire Steel Security Screen Doors Steelbreeze Hinged Steel Screen Doors Sunset Steel Security Screen Doors T T-Bar Wood Screen Doors Titan Vinyl Sliding Screen Doors V Verona Hinged Vinyl Screen Doors	
Elegance Wood Screen Doors	Pet Resistant Screen Mesh	CL41-CL46CL53 6CL29CL40CL53CL41CL41CL41CL42CL42CL49	Standoff Screen Frame Steel Screen Wire Steel Security Screen Doors Steelbreeze Hinged Steel Screen Doors Sunset Steel Security Screen Doors T T-Bar Wood Screen Doors Titan Vinyl Sliding Screen Doors V Verona Hinged Vinyl Screen Doors Vineyard Steel Security Screen Doors	
Elegance Wood Screen Doors	Pet Resistant Screen Mesh	CL41-CL46	Standoff Screen Frame Steel Screen Wire Steel Security Screen Doors Steelbreeze Hinged Steel Screen Doors Sunset Steel Security Screen Doors T T-Bar Wood Screen Doors Titan Vinyl Sliding Screen Doors V Verona Hinged Vinyl Screen Doors	
Elegance Wood Screen Doors	Pet Resistant Screen Mesh	CL41-CL46 	Standoff Screen Frame	
Elegance Wood Screen Doors	Pet Resistant Screen Mesh	CL41-CL46	Standoff Screen Frame	
Elegance Wood Screen Doors	Pet Resistant Screen Mesh	CL41-CL46	Standoff Screen Frame	
Elegance Wood Screen Doors	Pet Resistant Screen Mesh	CL41-CL46	Standoff Screen Frame	
Elegance Wood Screen Doors	Pet Resistant Screen Mesh	CL41-CL46	Standoff Screen Frame	
Elegance Wood Screen Doors	Pet Resistant Screen Mesh	CL41-CL46	Standoff Screen Frame	
Elegance Wood Screen Doors	Pet Resistant Screen Mesh	CL41-CL46	Standoff Screen Frame	
Elegance Wood Screen Doors	Pet Resistant Screen Mesh	CL41-CL46	Standoff Screen Frame	
Elegance Wood Screen Doors	Pet Resistant Screen Mesh	CL41-CL46	Standoff Screen Frame	
Elegance Wood Screen Doors	Pet Resistant Screen Mesh	CL41-CL46	Standoff Screen Frame	
Elegance Wood Screen Doors	Pet Resistant Screen Mesh	CL41-CL46	Standoff Screen Frame	
Elegance Wood Screen Doors	Pet Resistant Screen Mesh	CL41-CL46	Standoff Screen Frame	
Elegance Wood Screen Doors	Pet Resistant Screen Mesh	CL41-CL46	Standoff Screen Frame	
Elegance Wood Screen Doors	Pet Resistant Screen Mesh	.CL41-CL46	Standoff Screen Frame	



C.R. LAURENCE COMPANY

AN ISO9001:2008 CERTIFIED COMPANY

CAT. NO. SCR14

crlaurence.com

columbiamfg.com

usalum.com

SECURITY DOORS

DOOR & WINDOW SCREEN SYSTEMS

FEATURING:





U.S.A.

CORPORATE HEADQUARTERS LOS ANGELES, CALIFORNIA

2503 E. VERNON AVE. LOS ANGELES, CA 90058-1897 PHONE: (323) 588-1281 FAX: (323) 581-6522

LOS ANGELES, CALIFORNIA

2450 E. VERNON AVE. LOS ANGELES, CA 90058-1802 PHONE: (323) 268-4230 FAX: (866) 262-3299

ATLANTA, GEORGIA

600 WHARTON DR. ATLANTA, GA 30336-4040 PHONE: (404) 696-3445 FAX: (404) 696-3386

ATLANTA, GEORGIA

5530 WESTPARK DRIVE SW ATLANTA, GA 30336-2645 PHONE: (404) 344-3468 FAX: (404) 344-3412

BOSTON AREA

97 ROBERT TREAT PAINE DR. TAUNTON, MA 02780-1267 PHONE: (508) 880-5600 FAX: (508) 880-5775

CHICAGO AREA

2765 SPECTRUM DR. ELGIN, IL 60124-7841 PHONE: (847) 426-3800 FAX: (847) 426-0111

CHICAGO, ILLINOIS

6969 W. 73RD ST. CHICAGO, IL 60638-6025 PHONE: (708) 458-9070 FAX: (708) 458-7364

CLEVELAND AREA

31600 CARTER ST. SOLON, OH 44139-3551 PHONE: (440) 248-0003 FAX: (440) 248-0120

DALLAS, TEXAS 2080 LONE STAR DR. DALLAS, TX 75212-6390 PHONE: (214) 634-7305 FAX: (214) 631-6519

DALLAS, TEXAS 4841 LAKAWANA ST. DALLAS, TX 75247-6713 PHONE: (214) 638-8722 FAX: (214) 638-3299

DENVER, COLORADO

4770 JOLIÉT ST. DENVER, CO 80239-2513 PHONE: (303) 373-9988 FAX: (303) 373-0884

HOUSTON, TEXAS

4420 WINDFERN RD. HOUSTON, TX 77041-8918 PHONE: (713) 462-6300 FAX: (713) 462-6306

HOUSTON, TEXAS

5910 WEST BY NORTHWEST BL. HOUSTON, TX 77040-4949 PHONE: (713) 462-1766 FAX: (713) 462-1680

LAS VEGAS, NEVADA

4120 SOBB AVE LAS VEGAS, NV 89118-6857 PHONE: (702) 253-0211 FAX: (702) 253-0311

MIAMI AREA

14290 N.W. 4TH ST. SUNRISE, FL 33325-6226 PHONE: (954) 846-9233 FAX: (954) 846-9277

MIAMI, FLORIDA

7500 N.W. 69TH AVE. MIAMI, FL 33166-2543 PHONE: (305) 888-0077 FAX: (305) 884-3111

NEW YORK CITY AREA

SECAUCUS, NJ 07094-2006 PHONE: (201) 770-1077 FAX: (201) 770-1599

ORLANDO AREA

45150 US HIGHWAY 27 NORTH SUITE D DAVENPORT, FL 33897-4512 PHONE: (863) 424-4700 FAX: (863) 424-4646

ORLANDO, FLORIDA

6950 PRESIDENTS DR. ORLANDO, FL 32809-5668 PHONE: (407) 857-7900 FAX: (407) 857-7766

PHILADELPHIA AREA

1511 LANCER DR. MOORESTOWN, NJ 08057-4232 PHONE: (856) 727-1022 FAX: (856) 727-3299

PHOENIX, ARIZONA

640 S. 54TH AVE. PHOENIX, AZ 85043-4731 PHONE: (602) 269-7500 FAX: (602) 269-7600

ROCK HILL, SOUTH CAROLINA

720 CELRIVER RD. ROCK HILL, SC 29730-7419 PHONE: (803) 366-8326 FAX: (803) 366-5776

SAN DIEGO, CALIFORNIA

10280 CAMINO SANTA FE SAN DIEGO, CA 92121-3105 PHONE: (858) 678-8984 FAX: (858) 678-0486

SAN FRANCISCO/ OAKLAND AREA

33200 DOWE AVE. UNION CITY, CA 94587-2013 PHONE: (510) 475-1000 FAX: (510) 475-1404

SEATTLE AREA

23000 64TH AVE. S. KENT, WA 98032-1838 PHONE: (253) 850-5800 FAX: (253) 813-1818

ST. LOUIS AREA

11621 FAIRGROVE INDUSTRIAL BL. MARYLAND HEIGHTS, MO 63043-3437 PHONE: (314) 997-5112 FAX: (314) 997-7504

WAXAHACHIE. TEXAS

200 SINGLETON RD. WAXAHACHIE, TX 75165-5012 PHONE: (972) 937-9651 FAX: (972) 937-0405

Canada

VANCOUVER AREA 11920 HORSESHOE WAY

RICHMOND, BC V7A 4V5 PHONE: (604) 448-9344 FAX: (604) 448-9322

VANCOUVER AREA

5377 272ND ST. LANGLEY, BC V4W 1P1 PHONE: (604) 857-7766 FAX: (604) 857-1377

CALGARY, ALBERTA 4200 116 AVENUE SE CALGARY, AB T2Z 4B5 PHONE: (403) 250-5783 FAX: (403) 291-3260

CANADA HEADQUARTERS TORONTO AREA

65 TIGI COURT CONCORD, ON L4K 5E4 PHONE: (905) 303-7966 FAX: (905) 303-7965

MONTREAL AREA

8200, RUE DES BÂTISSEURS ANJOU, QC H1J 3B3 PHONE: (514) 352-3300 FAX: (514) 352-1017

C.R. LAURENCE CO., INC.

PO Box 58923, Los Angeles, CA 90058-0923

Phone: (800) 421-6144 Fax: (800) 262-3299 crlaurence.com

COLUMBIA MFG.

Phone: (800) 729-3667 Fax: (310) 323-9862 columbiamfg.com

U.S. ALUMINUM

Phone: (800) 262-5151 Fax: (866) 262-3299 usalum.com

© Copyright 2012, C.R. Laurence Co., Inc.