


# STANDOFF AND CLAMP HARDWARE













An ISO9001:2008 Certified Company

C.R. LAURENCE COMPANY

Worldwide Manufacturer and Supplier

Glazing, Architectural, Railing, Screen, Construction, Industrial, and Automotive Supplies

crlaurence.com usalum.com crl-arch.com

# WHAT'S NEW! IN THIS CATALOG

We encourage you to review all products that feature the **INDIVI** icon. These products are either completely new or have improved features that are being offered for the first time. You will also find that several of our products are now available in a larger variety of stock finishes. So be on the lookout for the **INDIVI** icon throughout this catalog.



# SINGLE SIDED ADJUSTABLE EDGE GRIPS

- Adjustable for Panel Thicknesses from 1/8" to 1/2" (3 to 12 mm)
- Available in Round and Square Cap and Polished 316 Stainless Steel



# DOUBLE SIDED ADJUSTABLE EDGE GRIPS

- Adjustable for Panel Thicknesses from 1/8" to 1/2" (3 to 12 mm)
- Available in Brushed and Polished 316 Stainless Steel





### **HEX HEAD CAPS**

- 1" and 1-1/4" (25.4 and 31.7 mm) Diameters
- Use with 4-Way Hubs for Multi-Panel Installation





See Page 30SC

4-WAY HUBS

- Hubs Accommodate Panel Thicknesses
- of 1/4" and 3/8" (6 and 10 mm) - Ideal for Mounting Decorative





# Three Easy Ways to Find Products Online



You are holding the SC18 Standoff and Clamp Hardware Catalog. It has been designed to work hand-in-hand with **crlaurence.com**. Our web site is the essential counterpart to this book, and below will show you exactly how to use the two together.

# Find Exactly What You Want, Faster Than Ever. crlaurence.com Has the Information You Need:

- Complete Online Catalog Library
- Product Information and Pricing
- Additional Sizes, Finishes, Models, and Configurations
- Spec Sheets, Safety, and Technical Documents
- Shipping and Freight Limitations
- Installation Instructions
- Drawings, Details, and Specifications
- Related Products and Hardware

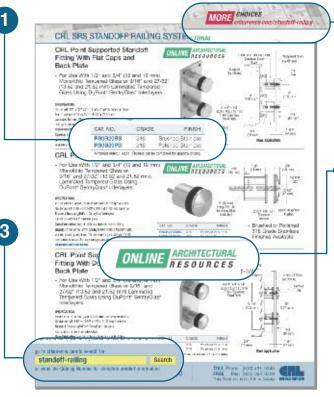
# **Product Number**

Throughout the book you'll find product numbers next to products and in product charts (appears as "CAT. NO."). Enter this number into the **crlaurence.com** search box and click "Search" to view complete product info, pricing, availability, additional finishes/sizes, details, and related items.

**Hint:** If viewing Catalog Pages online, simply Click on the Catalog Number.

# Keyword Search

The bottom left of each page lists unique search keywords to provide quick navigation once you're already at **crlaurence.com**. Type the keyword(s) into the **crlaurence.com** search box and click "**Search**" to be presented with a complete selection of products related to the catalog page you're on. **Tip:** Be sure to enter the text exactly as it appears on the page (including any hyphens).



# -Shortcuts



The top right of each catalog page has a shortcut URL (web address) that relates to the products on the catalog page you're looking at. Simply type the string of text beginning with **crlaurence.com** into your web browser's address bar and you'll jump to that specific expanded product offering on **crlaurence.com**.

**Hint:** If viewing Catalog Pages online, simply Click on "More Choices" Icon for related and expanded product offerings.

# Online Resources

When this Icon appears on a Product Page, it let's you know that more information is available from the Product Offer Page at **crlaurence.com**, such as MSDS, Technical Drawings, Spec Data, and 3-Part Specs.



Tip: If viewing Catalog Pages online, Simply click on "Online Architectural Resources" Icon. Click on "Online Installation Resources" Icon for Installation Instructions and/or Fabrication Information




# **CRL Standoff and Glass Connection Systems**

# CRL's Family of Standoff Products Can Be Used Independently or Together to Create Unique Designs

C.R. Laurence has more than Standoffs. We offer a complete family of Standoff related products. From our standard line of Round and Square Standoffs, to Custom Standoffs, Cap Assemblies, Tube Style Standoffs, Edge Grips, Slot Mount Standoffs, Accent Rings, Swivel Fittings, Framepegs, and Mounting Hardware, CRL has everything you will need to create innovative designs in architecture, store fixtures, signage, and furniture.

CRL's Standoff Display System provides architects and designers unlimited resources for retail store, commercial or restaurant applications. Most are available in Chrome, , Brass, Brushed Stainless, Satin Chrome, and Gun Metal finishes. The following pages will provide the information you will require to select the perfect Standoff products for your project.











go to crlaurence.com to search for



Search

TOLL Phone: (800) 421-6144
FREE Fax: (800) 262-3299
From Anywhere in the U.S. or Canada

**CRL USALUMINUM** 



# What Are Some of the Applications for CRL Standoff Systems?

- Typical Installation for 1-1/4" (31.7 mm) Diameter Standoff Base and Cap



Standoffs and Cap Assemblies are used to create innovative designs in commercial, retail or residential environments by combining glass and metal to connect panels, display merchandise, to mount signage or artwork to a wall, or to build unique displays. Standoffs can also be used to elevate a glass top above a reception desk, cocktail or lamp table, kitchen counter or bathroom sink. The uses for CRL Standoffs are virtually limitless.



# Which CRL Standoff System Should I Use?

CRL provides the most diverse selection of Standoff products available anywhere. Our 1/2" (12.7 mm) diameter Standoffs are a favorite for lighter weight glass displays or signage. 3/4" and 1" (19 and 25 mm) diameter Standoffs are the perfect design element for industrial projects such as exhibit building or retail display projects. CRL's 1-1/4" to 2" (31.7 to 50.8 mm) diameter Standoffs are designed to provide solutions for a vast variety of projects. Used to support heavier thicknesses of glass, the applications for this product are only limited by your imagination.



# CRL Custom Standoff Capabilities

CRL Custom Standoffs and Cap Assemblies are available in diameters and squares from 1/2" to 4" (12.7 to 102 mm), and in many popular finishes, including powder coating. Fabricated in CRL's California manufacturing facility, most Custom Standoff products are produced to your specifications and have short lead times. Refer to page 23SC for specific product information.

Due to the diversity of applications, weight limitations for Standoff Systems are dependent upon wall or substrate anchoring and material strengths.

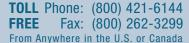


go to crlaurence.com to search for

standoffs

Search

02SC





or enter the Catalog Number for complete product information

# **CRL STANDOFF SYSTEMS**
















03SC





# CRL 1/2" (12.7 mm) Diameter Standoff System

- Available in Two Distinct 316 Stainless Steel Finishes to Accommodate Any Project Requirement
- Accomplish Your Design Objective by Selecting Any of Six Different Lengths



An assortment of lengths makes our 1/2" (12.7 mm) Standoff Base and Cap Assemblies the ideal solution for lighter weight glass displays or signage. Panels require 5/16" (8 mm) holes for assembly. Available finishes are Brushed Stainless and Polished Stainless.

NOTE: 1/2" (12.7 mm) Diameter Standoff Bases do not have internal threads. Attach Allen Screw, Hanger Bolt or Threaded Rod directly to the Cap Assembly for anchoring to substrate.

INSTALLATION

RESOURCES

# CRL 1/2" (12.7 mm) Diameter Standoff Bases

- Six Lengths Available in Two Finishes

LENGTH	BRUSHED 316 STAINLESS CAT. NO.	POLISHED 316 STAINLESS CAT. NO.
1/4" (6.3 mm)	S0B1214BS	S0B1214PS
1/2" (12.7 mm)	S0B1212BS	S0B1212PS
3/4" (19 mm)	S0B1234BS	S0B1234PS
1" (25.4 mm)	S0B121BS	S0B121PS
1-1/4" (31.7 mm)	S0B12114BS	S0B12114PS
1-1/2" (38.1 mm)	S0B12112BS	S0B12112PS

Minimum order: 1 each. All Standoffs can be combined for quantity pricing.

NOTE: Minimum material thickness for use with 1/2" (12.7 mm) Diameter Standoff Bases is 3/16" (4.7 mm).



1/4'











3/4" 1-1/4" 1-1/2

# **CRL Cap Assemblies for** 1/2" (12.7 mm) Standoffs



### Cap Assemblies Consist of:

1 Each 316 Stainless Steel Cap

- 1 Each Washer with 3/16" (4.7 mm) Diameter Hole (Cat. No. SW012S)
- 1 Each Washer with 1/4" (6.3 mm) Diameter Hole (Cat. No. SW012L)
- 1 Each 1-1/2" (38.1 mm) Stainless Steel Allen Screw

NOTE: Panels require 5/16" (8 mm) holes for assembly.

FINISH
Brushed 316 Stainless
Polished 316 Stainless

Stainless

Minimum order: 1 each. All Standoff Caps can be combined for quantity pricing





## CRL 1/2" (12.7 mm) Diameter Standoff Options







Tighten Cap down by using CRL Cat. No. 666564 Drill Bit or a 5/64" hex key. Insert into the side hole and tighten until snug. NOTE: Do not over tighten.

Due to the diversity of applications, weight limitations for Standoff Systems are dependent upon wall or substrate anchoring and material strengths.

## CRL Mounting Accessories for 1/2" (12.7 mm) Diameter Standoffs



Hanger Bolt Drivers make installing Hanger Bolts into wood studs a breeze.

### HANGER BOLT DRIVER

CAT. NO.	SIZE
165HB1024	10-24

Minimum order: 1 each.

Use Flat Washers with Hex Nuts when attaching Standoffs to panels or substrates

### FLAT WASHER

CAT. NO.	FINISH	SIZE
FW10S	Stainless	10-24

Minimum order: 10 each. Must be ordered in increments of 10.

Tee Nuts are mainly used in wood or plywood applications where it can be installed on the back side. Accepts Allen Screw or Threaded Rod.



### **TEE NUT**

CAT. NO.	FINISH	SIZE
TN1024Z	Zinc	10-24

Minimum order: 10 each. Must be ordered in increments of 10.



### HANGER BOLTS

CAT. NO.	FINISH	SIZE
HB10241Z	Zinc	10-24 x 1" (25.4 mm)
HB1024112Z	Zinc	10-24 x 1-1/2" (38.1 mm)
HB10242Z	Zinc	10-24 x 2" (50.8 mm)
HB1024212Z	Zinc	10-24 x 2-1/2" (63.5 mm)

Minimum order: 10 each. Must be ordered in increments of 10.

Lock Washers may be used with Hex Nuts for mounting Standoff assemblies.



### **LOCK WASHER**

CAT. NO.	FINISH	SIZE
LW10S	Stainless	10-24

Minimum order: 10 each. Must be ordered in increments of 10



### THREADED ROD

CAT. NO.	FINISH		SIZE	
TR1024X36S	Stainless	10-24	x 36" (914 mm)	

Minimum order: 1 each.

Hex Nuts are used with applicable Flat Washers and/or Lock Washers to attach Standoffs. or to reshape threads after cutting Threaded Rod or Allen Screws.

### **HEX NUT**

CAT. NO.	FINISH	SIZE
HN1024S	Stainless	10-24

Minimum order: 10 each. Must be ordered in increments of 10.

Nylock Hex Nuts may be used without Locking Washers for attachment to Allen Screws or Threaded Rod for 1/2" (12.7 mm) diameter

### NYLOCK HEX NUT

CAT. NO.	FINISH	SIZE
NLN1024S	Stainless	10-24

Minimum order: 10 each. Must be ordered in increments of 10.



### **ALLEN SCREWS**

CAT. NO.	FINISH	SIZE
AS102434	Stainless	10-24 x 3/4" (19 mm)
AS10241	Stainless	10-24 x 1" (25.4 mm)

Minimum order: 10 each. Must be ordered in increments of 10.

go to crlaurence.com to search for



Search

**05SC** 





Due to the diversity of applications, weight limitations for Standoff Systems

are dependent upon wall or substrate anchoring and material strengths.

> 3/4" (19 mm)

Diameter

# CRL 3/4" (19 mm) Diameter Standoff System

- Available in Many Distinct Finishes to Accommodate Any Project Requirement
- Accomplish Your Design Objective by Choosing Any of Eight Different Lengths





The vast variety of finishes and lengths gives our 3/4" (19 mm) Standoff Base and Cap Assemblies unlimited potential for medium weight glass displays or signage. Panels require 1/2" (12.7 mm) holes for assembly.



Residential Standoff Project Using 3/4" (19 mm) Custom Standoffs

# CRL 3/4" (19 mm) Diameter Standoff Bases

- Popular Decorator Finishes
- 316 Stainless Steel Can Be Used Indoors or Outdoors
- Available in Up to Eight Lengths
- Custom Lengths and Finishes Are Also Available

LENGTH	BRASS CAT. NO.	CHROME CAT. NO.	SATIN CHROME CAT. NO.	BRUSHED 316 STAINLESS CAT. NO.	POLISHED 316 STAINLESS CAT. NO.	GUN METAL CAT. NO.
1/4" (6.3 mm)				S0B3414BS	S0B3414PS	
1/2" (12.7 mm)				S0B3412BS	S0B3412PS	
3/4" (19 mm)	S0B3434BR	S0B3434CH	S0B3434SC	S0B3434BS	S0B3434PS	S0B3434GM
1" (25.4 mm)	S0B341BR	S0B341CH	S0B341SC	S0B341BS	S0B341PS	S0B341GM
1-1/2" (38.1 mm)	S0B34112BR	S0B34112CH	S0B34112SC	S0B34112BS	S0B34112PS	S0B34112GM
2" (50.8 mm)	S0B342BR	S0B342CH	S0B342SC	S0B342BS	S0B342PS	S0B342GM
4" (101.6 mm)	S0B344BR	S0B344CH	S0B344SC	S0B344BS	S0B344PS	S0B344GM
6" (152.4 mm)	S0B346BR	S0B346CH	S0B346SC	S0B346BS	S0B346PS	S0B346GM

Minimum order: 1 each. All Standoffs can be combined for quantity pricing.

NOTE: Minimum material thickness for use with 1/2" (12.7 mm) Diameter Standoff Bases is 3/16" (4.7 mm).

CRL's 3/4" (19 mm) diameter Standoff's are the perfect design element for projects such as retail displays or exhibit building. 3/4" (19 mm) diameter Bases and Cap Assemblies can also be ordered in custom sizes.



# CRL Cap Assemblies for 3/4" (19 mm) Diameter Standoffs

### - Available in Six Popular Finishes

CRL's 3/4" (19 mm) Caps are designed for our 3/4" (19 mm) Standoffs and are supplied with a 1/4"-20 x 1" (25.4 mm) Stainless Steel Allen Screw, one Washer with molded sleeve, and one plain Washer. A hole in the side of the Cap is provided for tightening or loosening the Cap to the Standoff Base. Panels require a 1/2" (12.7 mm) diameter hole for assembly.



### 3/4" (19 MM) ROUND CAP ASSEMBLY

CAT. NO.	FINISH
CAP34BR	Brass
CAP34CH	Chrome
CAP34SC	Satin Chrome
CAP34BS	Brushed 316 Stainless
CAP34PS	Polished 316 Stainless
CAP34GM	Gun Metal

Minimum order: 1 each. All Standoff Caps can be combined for

### 3/4" (19 MM) REPLACEMENT WASHERS

CAI. NO	. DESCRIPTION
HW058	Clear Washer
HW057	Clear Washer with Sleeve

Minimum order: 10 each

CAT NO

# **CRL Low Profile Cap Assemblies**

- Recommended for Desktops or Tables Where a Low Profile Design is Preferred
- Matches Our 3/4" (19 mm) Standoff Bases

CRL's Low Profile Cap Assemblies are perfect for applications where a low profile design is both practical and preferred. Supplied with the same components as our Standard Round Cap Assemblies, the Low Profile Caps are tightened by placing a flat neoprene pad on the surface of the Cap, applying pressure and turning until tight. Panels require a 1/2" (12.7 mm) diameter hole for assembly.

### 3/4" (19 MM) LOW PROFILE CAP ASSEMBLY

CAT. NO.	FINISH
LPC34BR	Brass
LPC34CH	Chrome
LPC34SC	Satin Chrome
LPC34BS	Brushed 316 Stainless
LPC34PS	Polished 316 Stainless
LPC34GM	Gun Metal

Minimum order: 1 each. All Standoff Caps can be combined for



go to crlaurence.com to search for

standoffs

Search

**06SC** 

DESCRIPTION






# CRL 3/4" (19 mm) Diameter Standoff Installation Steps









Set Fastener to Surface

Thread Base Onto Fastener

Align Glass on Standoff

Tighten Cap with Wrench

NOTE: Due to the diversity of applications, weight limitations for Standoff Systems are dependent upon wall or substrate anchoring and material strengths.

### **CRL Stainless Steel Standoff Trim Plates**

- Enhance the Beauty of Your Standoff Installations
- For Use With 3/4" or 1" (19 or 25 mm) Diameter Standoffs

CRL's Stainless Steel Trim Plates are ideal for either vertical or horizontal standoff base installations. The 316 alloy stainless steel Trim Plate provides both a decorative and functional transition between the standoff base and substrate by dispersing the weight of the glass over a 1-1/2" (38.1 mm) area to decrease the possibility of drywall indentations. Available in both brushed and polished finishes.





Base and Cap Assembly must be purchased separately

CAT. NO.	FINISH
S0TP1BS	Brushed 316 Stainless
S0TP1PS	Polished 316 Stainless

Minimum order: 1 each. Finishes can be combined for quantity pricing. Standoff Bases

# CRL Tube Adaptors for 3/4" (19 mm) Diameter Standoffs

CRL Tube Adaptors allow 3/4" (19 mm) Standoff Bases to be attached to 1-1/2" (38.1 mm) or 2" (50.8 mm) Post Tubing, Use a Cat. No. RN1420 Riv-Nut (see page 09SC) for securing the Standoff to the Tubing.







Attach Standoff Base

(9.5 mm)

- Adaptors Fit 1-1/2" (38.1 mm) and 2" (50.8 mm) Tubing

ADAPTOR FOR 1-1/2" TUBING CAT. NO.	ADAPTOR FOR 2" TUBING CAT. NO.	FINISH
3STA112BR	3STA2BR	Brass
3STA112CH	3STA2CH	Chrome
3STA112BS	3STA2BS	Brushed 316 Stainless
3STA112SC	3STA2SC	Satin Chrome

Minimum order: 1 each. All Tube Adaptors can be combined for quantity pricing


## CRL Accent Rings for 3/4" (19 mm) **Diameter Standoffs**

INSTALLATION RESOURCES

- Add a Decorative Accent to Signage or Display Standoffs
- Available in Chrome and Brass

CRL 3/4" (19 mm) Diameter Accent Rings are designed to be used with our 3/4" (19 mm) Diameter Standoff components. The Accent Rings can be placed either between the Standoff Cap and panel, or between the Standoff Base and panel to create an exciting and decorative new look to your signage or display project. Available in both Chrome and Brass finishes, our Accent Rings are most noticeable when mixed with other finishes such as a Brass Accent Ring with a Gun Metal Cap and Base, or a Chrome Accent Ring with a Satin Chrome Cap and Base. Just "mix and match" to obtain the look you want.





CAT. NO.	FINISH
AR34CH	Chrome
AR34BR	Brass

Minimum order: 1 each. All Accent Rings can be combined for quantity pricing.

go to crlaurence.com to search for



Search





# CRL 3/4" (19 mm) **Square Standoff Assemblies**

- Available in Brass, Chrome, and Satin Chrome



CRL's Square Standoff Assemblies are uniquely designed to provide a different style of mounting hardware. They use the same mounting accessories as our very popular 3/4" (19 mm) diameter Round Standoffs.

Due to the diversity of applications, weight limitations for Standoff Systems are dependent upon wall or substrate anchoring and material strengths.

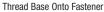





Set Fastener to Surface

Align Glass on Standoff







Tighten Secondary Cap and Install Top Cap

INSTALLATION

# CRL 3/4" (19 mm) Square Standoff Bases

### - Three Decorator Finishes

3/4" (19 mm) Square Standoff Bases are designed to be used for medium weight glass displays, exhibit or furniture projects. 3/4" (19 mm) Square Cap Assemblies give this system virtually unlimited potential. Available in standard lengths of 3/4" (19 mm), 1" (25.4 mm), 1-1/2" (38.1 mm), 2" (50.8 mm), and 4" (101.6 mm), Square Standoffs can also be ordered in custom sizes.

LENGTH	BRASS	CHROME	SATIN CHROME
	CAT. NO.	CAT. NO.	CAT. NO.
3/4" (19 mm)	SQ7575BR	SQ7575CH	SQ7575SC
1" (25.4 mm)	SQ751BR	SQ751CH	SQ751SC
1-1/2" (38.1 mm)	SQ75112BR	SQ75112CH	SQ75112SC
2" (50.8 mm)	SQ752BR	SQ752CH	SQ752SC
4" (101.6 mm)	SQ754BR	SQ754CH	SQ754SC

Minimum order: 1 each. All Standoffs can be combined for quantity pricing.

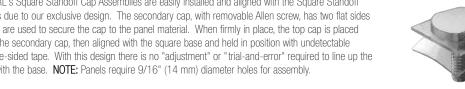
NOTE: Minimum material thickness for use with 3/4" (19 mm) Square Standoff Bases is 3/16" (4.7 mm).

# Available in Five 3/4" (19 mm) Standard Lengths 3/4" (19 mm) Dimensions 3/4" 1-1/2"

# CRL 3/4" (19 mm) Square Cap Assemblies

### - Available in Finishes to Match Our Square Bases

CRL's Square Standoff Cap Assemblies are easily installed and aligned with the Square Standoff Bases due to our exclusive design. The secondary cap, with removable Allen screw, has two flat sides which are used to secure the cap to the panel material. When firmly in place, the top cap is placed over the secondary cap, then aligned with the square base and held in position with undetectable double-sided tape. With this design there is no "adjustment" or "trial-and-error" required to line up the cap with the base. NOTE: Panels require 9/16" (14 mm) diameter holes for assembly.



### SQUARE CAP ASSEMBLIES

CAT. NO.	FINISH
SCAP75BR	Brass
SCAP75CH	Chrome
SCAP75SC	Satin Chrome

Minimum order: 1 each. Finishes can be combined for quantity pricing.

NOTE: Mounting accessories for 3/4" (19 mm) Square Standoffs are shown on page 09SC.

or enter the Catalog Number for complete product information

### REPLACEMENT PARTS

CAT. NO.	DESCRIPTION
HW060	Washer with Sleeve
HW061	Flat Washer
AS141	1" (25.4 mm) Allen Screw

1/4" (6.3 mm) ]

Minimum order: 10 each. Must be ordered in increments of 10





go to crlaurence.com to search for

standoffs

Search

08SC





# CRL Standoff System Accessories and Mounting Hardware for 3/4" (19 mm) Standoffs

Hex Nuts are used with applicable Flat Washers and/or Lock Washers to attach Standoffs, or to reshape threads after cutting Threaded Rod or Allen Screws.



### **HEX NUTS**

CAT. NO.	FINISH	SIZE
HN1420S	Stainless	1/4"-20
HN1420Z	Zinc	1/4"-20

Minimum order: 10 each. Must be ordered in increments of 10.

Nylock Hex Nuts may be used without Locking Washers for attachment to Allen Screws or Threaded Rod for 3/4" (19 mm) diameter Standoffs.



### NYLOCK HEX NUTS

CAT. NO.	FINISH	SIZE
NLN1420S	Stainless	1/4"-20
NLN1420Z	Zinc	1/4"-20

Minimum order: 10 each. Must be ordered in increments of 10.

Use Flat Washers with Hex Nuts when attaching Standoffs to panels or substrates.

Available in two finishes.



### FLAT WASHERS

CAT. NO.	FINISH	SIZE
FW14S	Stainless	1/4"-20
FW14Z	Zinc	1/4"-20

Minimum order: 10 each. Must be ordered in increments of 10.

Lock Washers may be used with Hex Nuts for mounting Standoff assemblies.



### LOCK WASHERS

CAT. NO.	FINISH	SIZE
LW14S	Stainless	1/4"-20
LW14Z	Zinc	1/4"-20

Minimum order: 10 each. Must be ordered in increments of 10.

Tee Nut is mainly used in wood or plywood applications where it can be installed on the back side. Accepts Allen Screw or Threaded Rod.



### **TEE NUT**

CAT. NO.	FINISH	SIZE
TN1420Z	Zinc	1/4"-20

Minimum order: 10 each. Must be ordered in increments of 10.

Hanger Bolt
Drivers make
installing Hanger
Bolts into wood
studs a breeze.



### HANGER BOLT DRIVER

CAT. NO.	SIZE
165HB416	1/4"-20

Minimum order: 1 each

Hanger Bolts are available in both stainless and zinc, and can be used in wood, or with plastic anchors.

### HANGER BOLTS

CAT. NO.	FINISH	SIZE
HB14112S	Stainless	1/4"-20 x 1-1/2" (38.1 mm)
HB14112Z	Zinc	1/4"-20 x 1-1/2" (38.1 mm)
HB14212S	Stainless	1/4"-20 x 2-1/2" (63.5 mm)
HB14212Z	Zinc	1/4"-20 x 2-1/2" (63.5 mm)

Minimum order: 1 each for Stainless; 10 each for Zinc.

Stainless Steel Allen Screws are available in incremental lengths from 3/4" (19 mm) to 2" (50.8 mm) for 3/4" (19 mm) diameter Standoffs.



### ALLEN SCREWS

CAT. NO.	FINISH	SIZE
AS1434	Stainless	1/4"-20 x 3/4" (19 mm)
AS141	Stainless	1/4"-20 x 1" (25.4 mm)
AS14114	Stainless	1/4"-20 x 1-1/4" (31.7 mm)
AS14112	Stainless	1/4"-20 x 1-1/2" (38.1 mm)
AS14134	Stainless	1/4"-20 x 1-3/4" (44.4 mm)
AS142	Stainless	1/4"-20 x 2" (50.8 mm)

Minimum order: 10 each. Must be ordered in increments of 10.



### THREADED RODS/ACORN NUT

CAT. NO.	FINISH	SIZE
TR1420X36S	Stainless	1/4"-20 x 36" (914 mm)
TR1420X36Z	Zinc	1/4"-20 x 36" (914 mm)
ACN1420	Nickel	1/4"-20 Acorn Nut

Minimum order: 1 each for Rods; 10 each for Nuts.

Use the Concrete Anchor when securing the Standoff Base to a cement or stone wall. Requires 5/16" (8 mm) diameter hole in concrete.



### CONCRETE ANCHOR

CAT. NO.	SIZE
CA1420	1/4"-20

Minimum order: 1 each.

Use Riv-Nut to attach 3STA112 or 3STA2 Standoff Tube Adaptors to 1-1/2" (38.1 mm) and 2" (50.8 mm) diameter Tubing. Cat. No. 34604 H.D. Thread Setter used for installation.





### RIV-NUT

CAT. NO.	FINISH	SIZE
RN1420	Zinc	1/4"-20

Minimum order: 10 each. Must be ordered in increments of 10.



The Standoff Wrench allows a quick and efficient method for tightening and loosening the Standard Cap Assembly of 3/4" (19 mm), 1" (25 mm), and 1-1/4" (31.7 mm) diameter Round Standoffs. Overall size is 4-1/2" (114.3 mm).

### STANDOFF WRENCH

CAT. NO.		FOR DIAMETERS
SOW	3/4"	, 1", and 1-1/4" (19, 25, and 31.7 mm)

Minimum order: 1 each.



### ADJUSTABLE STRAP WRENCH

CAT. NO.	FOR DIAMETERS
ASW12	3/4" to 4" (19 to 102 mm)
ASW12	3/4" to 4" (19 to 102 mm

Minimum order: 1 each.

go to crlaurence.com to search for



Search

09SC



# laurence.com/standoffs

# CRL 1" (25 mm) Diameter Standoff System

- Accomplish Your Design Objective by Choosing Any of Eight Different Lengths
- Available in Brushed or Polished 316 Stainless Finishes

The vast variety of finishes and lengths gives our 1" (25 mm) Standoff Base and Cap Assemblies unlimited potential for medium weight glass displays or signage. Panels require 1/2" (12.7 mm) holes for assembly.



# CRL 1" (25 mm) Diameter Standoff Bases

- Brushed or Polished 316 Stainless Steel Finishes
- Can Be Used Indoors or Outdoors

CRL's 1" (25 mm) diameter Standoffs are the perfect design element for projects such as retail displays or exhibit building. 1" (25 mm) diameter Bases and Cap Assemblies can also be ordered in custom sizes.

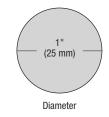
LENGTH	BRUSHED 316 STAINLESS CAT. NO.	POLISHED 316 STAINLESS CAT. NO.
LENGIH	CAI. NO.	CAI. NO.
1/4" (6.3 mm)	S0B1014BS	S0B1014PS
1/2" (12.7 mm)	S0B1012BS	S0B1012PS
3/4" (19 mm)	S0B1034BS	S0B1034PS
1" (25.4 mm)	S0B101BS	S0B101PS
1-1/2" (38.1 mm)	S0B10112BS	S0B10112PS
2" (50.8 mm)	S0B102BS	S0B102PS
4" (101.6 mm)	S0B104BS	S0B104PS
6" (152.4 mm)	S0B106BS	S0B106PS

Minimum order: 1 each. All Standoffs can be combined for quantity pricing. NOTE: Minimum material thickness for use with 1/2" (12.7 mm) Diameter Standoff Bases is 3/16" (4.7 mm).

- Custom Finishes Available Upon Request

Available in Eight Lengths





Due to the diversity of applications, weight limitations for Standoff Systems are dependent upon wall or substrate anchoring and material strengths.



NEW!

# CRL Cap Assemblies for 1" (25 mm) Diameter Standoffs

CRL's 1" (25 mm) Caps for Standoffs are supplied with a 1/4"-20 x 1" (25.4 mm) Stainless Steel Allen Screw

and Washers.

### INSTALLATION RESOURCES

### 1" (25 MM) ROUND CAP ASSEMBLY

CAT. NO.	FINISH
CAP1BS	Brushed 316 Stainless
CAP1PS	Polished 316 Stainless
CWK1	Replacement Vinyl Washer Set
Minimum order: 1 each.	All Standoff Caps can be combined for quantity pricing.



1/2" (12.7 mm) Hole Required

Recommended for Desktops or Tables Where a Low Profile Design is Preferred

1" (25 MM) LOW PROFILE CAP ASSEMBLY

CAT. NO.	FINISH
LPC1BS	Brushed 316 Stainless
LPC1PS	Polished 316 Stainless
CWK1	Replacement Vinyl Washer Set

Minimum order: 1 each. All Standoff Caps can be combined for quantity pricing.



1/2" (12.7 mm) Hole Required

For Use With

(10 or 12 mm)

3/8" or 1/2"

## **CRL Stainless Steel** Standoff Trim Plates

CRL's Stainless Steel Trim Plates provide both a decorative and functional transition between the standoff base and substrate by dispersing the weight of the glass over a 1-1/2" (38.1 mm) area to decrease the possibility of drywall indentations.

CAT. NO.	FINISH
S0TP1BS	Brushed 316 Stainless
S0TP1PS	Polished 316 Stainless

Minimum order: 1 each. Finishes can be combined for quantity pricing. Standoff Bases are not included.

- For Use With 3/4" or 1" (19 or 25 mm) Diameter Standoffs



# CRL 1/4"-20 Flush Mount Cap **Assemblies**

CRL's Flush Mount Cap Assembly is designed to be used with CRL 1" (25 mm) Standoff Bases. It can also be used on CRL Shower Door Handles with a 1/4"-20 thread to make them single-sided.

	-
CAT. NO.	FINISH
CAPF1420BS	Brushed 316 Stainless
CAPF1420PS	Polished 316 Stainless

Minimum order: 1 each. Finishes can be combined for quantity pricing. Standoff Bases are not included. 28 mm Countsunk Hole Required Use Cat. No. SW19 Spanner Wrench to Install (Sold Separately).



Glass

1-1/4

(32 mm

go to crlaurence.com to search for

standoffs

Search

**10SC** 





# CRL Standoff System Accessories and Mounting Hardware for 1" (25 mm) Standoffs

Hex Nuts are used with applicable Flat Washers and/or Lock Washers to attach Standoffs, or to reshape threads after cutting Threaded Rod or Allen Screws.



### **HEX NUTS**

CAT. NO.	FINISH	SIZE
HN1420S	Stainless	1/4"-20
HN1420Z	Zinc	1/4"-20

Minimum order: 10 each. Must be ordered in increments of 10.

Nylock Hex Nuts may be used without Locking Washers for attachment to Allen Screws or Threaded Rod for 3/4" (19 mm) diameter Standoffs.



### NYLOCK HEX NUTS

CAT. NO.	FINISH	SIZE
NLN1420S	Stainless	1/4"-20
NLN1420Z	Zinc	1/4"-20

Minimum order: 10 each. Must be ordered in increments of 10.

Use Flat Washers with Hex Nuts when attaching Standoffs to panels or substrates.

Available in two finishes.



### **FLAT WASHERS**

CAT. NO.	FINISH	SIZE
FW14S	Stainless	1/4"-20
FW14Z	Zinc	1/4"-20

Minimum order: 10 each. Must be ordered in increments of 10.

Lock Washers may be used with Hex Nuts for mounting Standoff assemblies.



### LOCK WASHERS

CAT. NO.	FINISH	SIZE
LW14S	Stainless	1/4"-20
LW14Z	Zinc	1/4"-20

Minimum order: 10 each. Must be ordered in increments of 10.

Tee Nut is mainly used in wood or plywood applications where it can be installed on the back side. Accepts Allen Screw or Threaded Rod.



### **TEE NUT**

CAT. NO.	FINISH	SIZE
TN1420Z	Zinc	1/4"-20

Minimum order: 10 each. Must be ordered in increments of 10.

Hanger Bolt Drivers make installing Hanger Bolts into wood studs a breeze.



### HANGER BOLT DRIVER

CAT. NO.	SIZE
165HB416	1/4"-20

Minimum order: 1 each

Hanger Bolts are available in both stainless and zinc, and can be used in wood, or with plastic anchors.

### HANGER BOLTS

CAT. NO.	FINISH	SIZE
HB14112S	Stainless	1/4"-20 x 1-1/2" (38.1 mm)
HB14112Z	Zinc	1/4"-20 x 1-1/2" (38.1 mm)
HB14212S	Stainless	1/4"-20 x 2-1/2" (63.5 mm)
HB14212Z	Zinc	1/4"-20 x 2-1/2" (63.5 mm)

Minimum order: 1 each for Stainless; 10 each for Zinc.

Stainless Steel Allen Screws are available in incremental lengths from 3/4" (19 mm) to 2" (50.8 mm) for 1" (25 mm) diameter Standoffs.



### ALLEN SCREWS

CAT. NO.	FINISH	SIZE
AS1434	Stainless	1/4"-20 x 3/4" (19 mm)
AS141	Stainless	1/4"-20 x 1" (25.4 mm)
AS14114	Stainless	1/4"-20 x 1-1/4" (31.7 mm)
AS14112	Stainless	1/4"-20 x 1-1/2" (38.1 mm)
AS14134	Stainless	1/4"-20 x 1-3/4" (44.4 mm)
AS142	Stainless	1/4"-20 x 2" (50.8 mm)

Minimum order: 10 each. Must be ordered in increments of 10.



### THREADED RODS/ACORN NUT

CAT. NO.	FINISH	SIZE
TR1420X36S	Stainless	1/4"-20 x 36" (914 mm)
TR1420X36Z	Zinc	1/4"-20 x 36" (914 mm)
ACN1420	Nickel	1/4"-20 Acorn Nut

Minimum order: 1 each for Rods; 10 each for Nuts.

Use the Concrete Anchor when securing the Standoff Base to a cement or stone wall. Requires 5/16" (8 mm) diameter hole in concrete.



### CONCRETE ANCHOR

CAT. NO.	SIZE
CA1420	1/4"-20

Minimum order: 1 each.

Use Riv-Nut to attach 3STA112 or 3STA2 Standoff Tube Adaptors to 1-1/2" (38.1 mm) and 2" (50.8 mm) diameter Tubing. Cat. No. 34604 H.D. Thread Setter used for installation.



# ONLINE INSTALLATION

### RIV-NUT

CAT. NO.	FINISH	SIZE
RN1420	Zinc	1/4"-20

Minimum order: 10 each. Must be ordered in increments of 10.



The Standoff Wrench allows a quick and efficient method for tightening and loosening the Standard Cap Assembly of 3/4" (19 mm), 1" (25 mm), and 1-1/4" (31.7 mm) diameter Round Standoffs. Overall size is 4-1/2" (114.3 mm).

### STANDOFF WRENCH

CAT. NO.	FOR DIAMETERS
S0W	3/4", 1", and 1-1/4" (19, 25, and 31.7 mm)

Minimum order: 1 each.



### ADJUSTABLE STRAP WRENCH

CAT. NO.	FOR DIAMETERS
ASW12	3/4" to 4" (19 to 102 mm)
ASW12	3/4" to 4" (19 to 102 mm

Minimum order: 1 each.

go to crlaurence.com to search for



Search

11SC






# CRL 1-1/4" (31.7 mm) Diameter Standoff System

- Available in Many Distinct Finishes to Accommodate Any Project Requirement
- Accomplish Your Design Objective by Choosing Any of Eight Different Lengths



Create a combination of different looks with our 1-1/4" (31.7 mm) Standoff System by designing a series of displays or architectural projects utilizing our vast array of Bases.



Standoffs Used for Railing Projects

## CRL 1-1/4" (31.7 mm) Diameter Standoff Bases

### - Six Popular Decorator Finishes



You can create a combination of different looks with our 1-1/4" (31.7 mm) Standoff System. The variety of Bases and Caps allows you to design a series of retail, commercial or residential projects. Panels require 5/8" (16 mm) holes for assembly. Custom lengths and finishes are available by requesting a quote from our Technical Sales Department.





REPLACEMENT CLEAR VINYL WASHERS

CAT. NO.	WASHER SIZE (O.D. X I.D.)
SW114S	1-1/4" (31.7 mm) x 5/16" (7.9 mm)
SW114L	1-1/4" (31.7 mm) x 7/16" (11.1 mm)
SM716	9/16" (14.3 mm) x 7/16" (11.1 mm)

Minimum order: 10 each. Must be ordered in increments of 10.



Due to the diversity of applications, weight limitations for Standoff Systems are dependent upon wall or substrate anchoring and material strengths.

LENGTH	BRASS CAT. NO.	CHROME CAT. NO.	CHROME CAT. NO.	STAINLESS CAT. NO.	STAINLESS CAT. NO.	METAL CAT. NO.
1/4" (6.3 mm)	S0B11414BR	S0B11414CH	S0B11414SC	S0B11414BS	S0B11414PS	S0B11414GM
1/2" (12.7 mm)	S0B11412BR	S0B11412CH	S0B11412SC	S0B11412BS	S0B11412PS	S0B11412GM
3/4" (19 mm)	S0B11434BR	S0B11434CH	S0B11434SC	S0B11434BS	S0B11434PS	S0B11434GM
1" (25.4 mm)	S0B1141BR	S0B1141CH	S0B1141SC	S0B1141BS	S0B1141PS	S0B1141GM
1-1/2" (38.1 mm)	S0B114112BR	S0B114112CH	S0B114112SC	S0B114112BS	S0B114112PS	S0B114112GM
2" (50.8 mm)	S0B1142BR	S0B1142CH	S0B1142SC	S0B1142BS	S0B1142PS	S0B1142GM
4" (101.6 mm)	S0B1144BR	S0B1144CH	S0B1144SC	S0B1144BS	S0B1144PS	S0B1144GM
6" (152.4 mm)	S0B1146BR	S0B1146CH	S0B1146SC	S0B1146BS	S0B1146PS	S0B1146GM

Minimum order: 1 each. All Standoffs can be combined for quantity pricing. NOTE: Minimum material thickness for use with 1-1/4" (31.7 mm) diameter Standoff Bases is 1/4" (6.3 mm) when used with Standard and Low Profile Caps, and 3/8" (9.5 mm) when used with Flush Mount Cap.

# CRL Accent Rings for 1-1/4" (31.7 mm) Diameter Standoffs

- Add a Decorative Accent to Signage or Display Standoffs
- Available in Chrome and Brass

CRL 1-1/4" (31.7 mm) Accent Rings are designed to be used with our 1-1/4" (31.7 mm) Diameter Standoff components. Accent Rings can be placed either between the Standoff Cap and the panel, or between the Standoff Base and the panel to create a decorative new look to your signage or display projects.

Available in both Chrome and Brass finishes, Accent Rings are most noticeable when mixed with other finishes, such as a Brass Accent Ring with a Gun Metal Cap and Base, or a Chrome Accent Ring with a Satin Chrome Cap and Base. Just "mix and match" to obtain the look you want. The 1-1/4" (31.7 mm) diameter Accent Ring is countersunk to accept the Cap Assembly, and is supplied with a clear vinyl washer to protect the glass.





CAT. NO.	FINISH
AR114CH	Chrome
AR114BR	Brass

Minimum order: 1 each. All Accent Rings can be combined for quantity pricing.

go to crlaurence.com to search for



Search

12SC







# CRL 1-1/4" (31.7 mm) Diameter Standoff Installation Steps









Set Fastener to Surface

Thread Base Onto Fastener

Align Glass on Standoff

Tighten Cap with Wrench

NOTE: Due to the diversity of applications, weight limitations for Standoff Systems are dependent upon wall or substrate anchoring and material strengths.

# CRL Cap Assemblies for 1-1/4" (31.7 mm) Diameter ONLINE

**Standoffs** Designed to be used with CRL's 1-1/4" (31.7 mm) Standoff Bases, Standard Cap Assemblies are available in matching finishes, and are easily tightened when being installed into Bases by using our Cat. No. SOW Standoff Wrench.

CAT. NO.	FINISH
CAP114BR	Brass
CAP114BS	Brushed 316 Stainless
CAP114PS	Polished 316 Stainless
CAP114CH	Chrome
CAP114SC	Satin Chrome
CAP114GM	Gun Metal

NOTE: Panels require 5/8" (16 mm) holes for assembly.



### Cap Assemblies Consist of:

- 1 Each Cap
- 1 Each 1" (25.4 mm) Stainless Steel (Cat. No. AS5161) Allen Screw 2 Each Washers
- (Cat. Nos. SW114L and SW114S) Minimum order: 1 each. All Standoff Caps can be combined for quantity pricing. 1 Each Vinyl Sleeve (Cat. No. SM716)

# CRL Stainless Steel Standoff Trim Plates

- Enhance the Beauty of Your Standoff Installations
- For Use With 1-1/4" (31.7 mm) Diameter Standoffs

CRL's Stainless Steel Trim Plates are ideal for either vertical or horizontal standoff base installations. The 316 alloy stainless steel Trim Plate provides both a decorative and functional transition between the standoff base and substrate by dispersing the weight of the glass over a 1-3/4" (44.4 mm) area to decrease the possibility of drywall indentations. Available in both brushed and polished finishes.

CAT. NO.	FINISH
S0TP114BS	Brushed 316 Stainless
S0TP114PS	Polished 316 Stainless
Minimum order: 1 each.	Finishes can be combined for quantity

pricing. Standoff Bases are not included



Base and Cap Assembly must be purchased

# CRL Low Profile Cap Assemblies

Our Low Profile Cap Assemblies, which measure 1/8" (3.2 mm) in height, are used for desktops or furniture where a low profile design is preferred. Low Profile Caps are tightened by placing a flat neoprene or rubber pad in the palm of your hand, then applying pressure and turning. **NOTE:** Panels require 5/8" (16 mm) holes for assembly.



CAT. NO.	FINISH
LPC114BR	Brass
LPC114BS	Brushed 316 Stainless
LPC114PS	Polished 316 Stainless
LPC114CH	Chrome
LPC114SC	Satin Chrome
LPC114GM	Gun Metal
Minimum order: 1 each	All Standoff Cans can be combined for quantity pricing

**Cap Assemblies Consist of:** 

1 Each Cap

- 1 Each 3/4" (19 mm) Stainless Steel Allen Screw (Cat. No. AS51634)
- 1 Each Large Hole Vinyl Washer with Sleeve (Cat. No. SW114L)
- 1 Each Small Hole Vinyl Washer (Cat. No. SW114S)

# CRL Flush Mount Cap Assembly

CRL's Flush Mount Cap Assembly is designed to be used with 1-1/4" (31.7 mm) Standoff Bases in applications where the Standoff Cap must be flush with the surface of the glass. The Flush Cap comes with a 22 mm, 5/16"-18 Socket Head Screw with washers. The Flush Cap measures 1-1/8" (28.6 mm) in diameter. Minimum material thickness is 3/8" (9.5 mm). An optional 1-3/8" (35 mm) Screw is available for use with thicker materials. Minimum order is one each.



CAT. NO. CAPF114BS Flush Cap

NOTE: **Fabrication Requirements** for Flush Cap: 3/4" Diameter Hole; 1-1/2" Countersink (to desired depth) Using Cat. No. BDC112 Diamond Countersink



CAT. NO. CAP35S

1-3/8" (35 mm) Screw

INSTALLATION

RESOURCES

# CRL Tube Adaptors for 1-1/4" (31.7 mm) Diameter Standoffs

- Adaptors Fit 1-1/2" (38.1 mm) and 2" (50.8 mm) Tubing

CRL Tube Adaptors allow 1-1/4" (31.7 mm) Standoffs and Slot Mount Standoffs to be attached to 1-1/2" (38.1 mm) or 2" (50.8 mm) Post Tubing. Use a Cat. No. ZRNUT Riv-Nut (see page 15SC) to secure the Standoff to the Tubing.



Slide on Adaptor Over Attach Standoff Base 5/16"- 18 Allen Screw



(12.7 mm)

ADAPTOR FOR ADAPTOR FOR 2" TUBING 1-1/2" TUBING CAT. NO. CAT. NO. **FINISH** STA112BR STA2BR Brass STA112CH STA2CH Chrome STA112BS STA2BS Brushed 316 Stainless STA112SC STA2SC Satin Chrome

**ONLINE** 

Minimum order: 1 each. All Tube Adaptors can be combined for quantity pricing

go to crlaurence.com to search for



Search

**13SC** 





# CRL 1-1/4" (31.7 mm) **Square Standoff Assemblies**

- Uniquely Styled
- Available in Three Popular Finishes



CRL's Square Standoff Assemblies create a new and contemporary look that is certain to achieve maximum attention. Available in Brass, Chrome, and Satin Chrome, they use the same mounting accessories as our very popular 1-1/4" (31.7 mm) diameter Round Standoffs. Panels require 5/8" (16 mm) diameter holes for assembly.

Due to the diversity of applications, weight limitations for Standoff Systems are dependent upon wall or substrate anchoring and material strengths.






Set Fastener to Surface




Thread Base Onto Fastener



Align Glass on Standoff





Tighten Secondary Cap and Install Top Cap

# CRL 1-1/4" (31.7 mm) **Square Standoff Bases**

- New Standoff Configuration for Special Projects

CRL's 1-1/4" (31.7 mm) Square Standoff Bases are the perfect component for countertops, desks or furniture design. The five available lengths are adequate for most projects, but if custom lengths are required you can contact our Technical Sales Department for a quote.

	BRASS	CHROME	SATIN CHROME
LENGTH	CAT. NO.	CAT. NO.	CAT. NO.
3/4" (19 mm)	SQ12575BR	SQ12575CH	SQ12575SC
1" (25.4 mm)	SQ1251BR	SQ1251CH	SQ1251SC
1-1/2" (38.1 mm)	SQ125112BR	SQ125112CH	SQ125112SC
2" (50.8 mm)	SQ1252BR	SQ1252CH	SQ1252SC
4" (101.6 mm)	SQ1254BR	SQ1254CH	SQ1254SC

Minimum order: 1 each. All Standoffs can be combined for quantity pricing.

NOTE: Minimum material thickness for use with 1-1/4" Square Standoff Bases is 1/4" (6.3 mm).

ONLINE INSTALLATION RESOURCES 1-1/4" (31.7 mm) 1-1/4" - Available in Five (31.7 mm) Standard Lengths Dimensions

1-1/2"

# CRL 1-1/4" (31.7 mm) Square Cap Assemblies

- Use With 1-1/4" (31.7 mm) Square Bases or as Decorative Wall Fasteners

Our 1-1/4" (31.7 mm) Square Standoff Cap Assemblies can be used with Square Bases or independently to attach panels or artwork to a wall. The Cap Assembly comes with a detachable 5/16"-18 x 1" Allen screw that requires a 5/8" (16 mm) hole for assembly. With this unique design there is no "adjustment" or "trial-and-error" required to line up the cap with the base.



Minimum order: 1 each. Finishes can be combined for quantity pricing. NOTE: Mounting accessories for 1-1/4" (31.7 mm) Square Standoffs are shown on page 15SC REPLACEMENT PARTS



Minimum order: 10 each. Must be ordered in increments of 10.





go to crlaurence.com to search for

SCAP125CH

SCAP125SC

FINISH

Brass

Chrome

Satin Chrome

1/4" (6.3 mm)





# CRL Standoff System Accessories and Mounting Hardware for 1-1/4" (31.7 mm) Standoffs

Hex Nuts are used with applicable Flat Washers and/or Lock Washers to attach Standoffs, or to reshape threads after cutting Threaded Rod or Allen Screws.



### **HEX NUTS**

CAT. NO.	FINISH	SIZE
HN51618S	Stainless	5/16"-18
HN51618Z	Zinc	5/16"-18

Minimum order: 10 each. Must be ordered in increments of 10.

Nylock Hex Nuts may be used without Locking Washers for attachment to Allen Screws or Threaded Rod for 1-1/4" (31.7 mm) diameter Standoffs.



### NYLOCK HEX NUTS

CAT. NO.	FINISH	SIZE
NLN51618S	Stainless	5/16"-18
NLN51618Z	Zinc	5/16"-18

Minimum order: 10 each. Must be ordered in increments of 10.

Use Flat Washers with Hex Nuts when attaching Standoffs to panels or substrates.

Available in two finishes.



### **FLAT WASHERS**

CAT. NO.	FINISH	SIZE
FW516S	Stainless	5/16"-18
FW516Z	Zinc	5/16"-18

Minimum order: 10 each. Must be ordered in increments of 10.

Lock Washers may be used with Hex Nuts for mounting Standoff assemblies.



### LOCK WASHERS

CAT. NO.	FINISH	SIZE
LW516S	Stainless	5/16"-18
LW516Z	Zinc	5/16"-18

Minimum order: 10 each. Must be ordered in increments of 10.

Tee Nut is mainly used in wood or plywood applications where it can be installed on the back side. Accepts Allen Screw or Threaded Rod.



### **TEE NUT**

CAT. NO.	FINISH	SIZE
TN51618Z	Zinc	5/16"-18

Minimum order: 10 each. Must be ordered in increments of 10

Hanger Bolt Drivers make installing Hanger Bolts into wood studs a breeze.



### HANGER BOLT DRIVER

CAT. NO.	SIZE
165HB516	5/16"-18

Ainimum order: 1 each.



### HANGER BOLTS

CAT. NO.	FINISH	SIZE
HB516112S	Stainless	5/16"-18 x 1-1/2" (38.1 mm)
HB516112Z	Zinc	5/16"-18 x 1-1/2" (38.1 mm)
HB516212S	Stainless	5/16"-18 x 2-1/2" (63.5 mm)
HB516212Z	Zinc	5/16"-18 x 2-1/2" (63.5 mm)

Minimum order: 1 each for Stainless; 10 each for Zinc.

Stainless Steel Allen Screws are available in incremental lengths from 3/4" (19 mm) to 2" (50.8 mm) for 1-1/4" (31.7 mm) diameter Standoffs.



### ALLEN SCREWS

CAT. NO.	FINISH	SIZE
AS51634	Stainless	5/16"-18 x 3/4" (19 mm)
AS5161	Stainless	5/16"-18 x 1" (25.4 mm)
AS516114	Stainless	5/16"-18 x 1-1/4" (31.7 mm)
AS516112	Stainless	5/16"-18 x 1-1/2" (38.1 mm)
AS516134	Stainless	5/16"-18 x 1-3/4" (44.4 mm)
AS5162	Stainless	5/16"-18 x 2" (50.8 mm)
AS5163	Stainless	5/16"-18 x 3" (76.2 mm)

Minimum order: 10 each. Must be ordered in increments of 10.



### THREADED RODS/ACORN NUT

CAT. NO.	FINISH	SIZE
TR51618X36S	Stainless	5/16"-18 x 36" (914 mm)
TR51618X36Z	Zinc	5/16"-18 x 36" (914 mm)
ACN51618	Nickel	5/16"-18 Acorn Nut

Minimum order: 1 each for Rods; 10 each for Nuts.

Use the Concrete Anchor when securing the Standoff Base to a cement or stone wall. Requires 3/8" (9.5 mm) hole in concrete.



### **CONCRETE ANCHOR**

CAT. NO.	SIZE
CA51618	5/16"-18

Minimum order: 1 each.

Use Riv-Nut to attach STA112 or STA2 Standoff Tube Adaptors to 1-1/2" (38.1 mm) and 2" (50.8 mm) diameter Tubing. Cat. No. 34604 H.D. Thread Setter used for this installation.



# ONLINE INSTALLATION

### RIV-NUT

CAT. NO.	FINISH	SIZE
ZRNUT	7inc	5/16"-18

Minimum order: 10 each. Must be ordered in increments of 10



The Standoff Wrench allows a quick and efficient method for tightening and loosening the Standard Cap Assembly of  $3/4"\ (19\ mm),$  1" (25 mm), and 1-1/4" (31.7 mm) diameter Round Standoffs. Overall size is 4-1/2" (114.3 mm).

### STANDOFF WRENCH

CAT. NO	. FOR DIAMETERS
S0W	3/4", 1", and 1-1/4" (19, 25, and 31.7 mm)

Minimum order: 1 each.



### ADJUSTABLE STRAP WRENCH

CAT. NO.	FOR DIAMETERS
ASW12	3/4" to 4" (19 to 102 mm)

Minimum order: 1 each.

go to crlaurence.com to search for



Search

**15SC** 





# CRL 1-1/2" (38.1 mm) Diameter 316 Stainless Steel Standoff System

- Available in Brushed and Polished 316 Stainless Steel in Six Standard Lengths
- Secured With 3/8"-16 Threaded Stud
- Custom Sizes and Finishes Are Also Available



CRL's 1-1/2" (38.1 mm) Diameter Standoffs are perfect for attaching heavy glass, granite, and marble to the top of cabinetry. They are available in Brushed or Polished 316 Stainless in a range of standard lengths from 1/2" to 4" (12.7 to 101.6 mm).

Our ability to produce custom size Standoffs in different sizes, thread configurations, and finishes means you can always have the Standoff you need to suit your customer's requirements. See page 23SC for Custom Standoff information.



# CRL 1-1/2" (38.1 mm) **Diameter Standoff Bases**



CRL's 1-1/2" (38.1 mm) Diameter Standoff Bases are 3/8"-16 threaded at both ends up to 1" (25.4 mm) deep. They can be mounted using 3/8"-16 thread Allen Screws, Threaded Rods, or Hanger Bolts shown on page 18SC. Six standard lengths from 1/2" to 4" (12.7 to 101.6 mm) are stocked in Brushed or Polished 316 Stainless. Cap Assemblies (shown below) must be ordered separately.

### 1-1/2" (38.1 MM) DIAMETER STANDOFF BASES

LENGTH	BRUSHED 316 STAINLESS CAT. NO.	POLISHED 316 STAINLESS CAT. NO.
1/2" (12.7 mm) 3/4" (19 mm) 1" (25.4 mm) 1-1/2" (38.1 mm) 2" (50.8 mm) 4" (101.6 mm)	\$0B11212B\$ \$0B11234B\$ \$0B1121B\$ \$0B112112B\$ \$0B1122B\$ \$0B1122B\$	\$0B11212PS \$0B11234PS \$0B1121PS \$0B112112PS \$0B1121PS \$0B1122PS \$0B1124PS

Minimum order: 1 each. All Standoff Bases can be combined for quantity pricing.



Due to the diversity of applications, weight limitations for Standoff Systems are dependent upon wall or substrate anchoring and material strengths.

- Two 316 Stainless Finishes
- Six Standard Lengths







1-1/2"



# **CRL Cap Assemblies** for 1-1/2" (38.1 mm) **Diameter Standoffs**

- Two 316 Stainless Finishes

CRL's 1-1/2" (38.1 mm) Standoff Caps are supplied with a 3/8"-16 x 1" (25.4 mm) Stainless Steel Allen Screw, one Washer with molded sleeve, and one plain Washer. A hole in the side of the Cap is provided for tightening and loosening the Cap to the Standoff Base. Brushed or Polished 316 Stainless finishes to match our 1-1/2" (38.1 mm) Diameter Standoff Bases.

**NOTE:** Panels require a 5/8" (16 mm) diameter hole for assembly.

### 1-1/2" (38.1 MM) ROUND CAP ASSEMBLY

CAT. NO.	FINISH
CAP112BS	Brushed 316 Stainless
CAP112PS	Polished 316 Stainless

Minimum order: 1 each. All Standoff Caps can be combined for quantity pricing.



INSTALLATION

DESCRIPTION CAT. NO. CWK112 Vinyl Washer Set

Minimum order: 1 pack

# CRL Flush Mount Cap Assembly

CRL's Flush Mount Cap Assembly is designed to be used with 1-1/2" (38.1 mm) Standoff Bases in applications where the Standoff Cap must be flush with the surface of the class. The Flush Cap comes with a 22 mm. 3/8"-16 Socket Head Screw with washers. The Flush Cap measures 1-3/8" (35 mm) in diameter. Minimum material thickness is 3/8" (9.5 mm). An optional 1-1/2" (38.1 mm) Screw is available for use with thicker materials. Minimum order is one each.





**Fabrication Requirements** for Flush Cap: 1" Diameter Hole; 1-1/2" Countersink (to desired depth) Using Cat. No. BDC112 Diamond Countersink



INSTALLATION

RESOURCES

go to crlaurence.com to search for

standoffs

Search

**16SC** 






# CRL 1-1/2" (38.1 mm) Diameter Clad Aluminum Standoffs

- Clad in Brushed and Polished 316 Stainless Steel in Five Standard Lengths
- Secured With 3/8"-16 Threaded Stud
- Lightweight and Versatile

CRL's 1-1/2" (38.1 mm) Clad Aluminum Standoffs have an aluminum core and are beautifully clad in 316 stainless steel. This results in a lightweight product which can be used for most interior applications requiring Standoffs and Cap Assemblies. The Bases are available clad in both Brushed and Polished 316 Stainless, and range in length from 1" to 6" (25.4 to 152.4 mm). These Standoffs are ideal for almost any horizontal application requiring the attachment of glass or granite tops to cabinetry or lighter weight panels to vertical substrates.

**NOTE:** Clad Aluminum Standoffs are not recommended for exterior or architectural applications.



# CRL 1-1/2" (38.1 mm) **Diameter Clad Aluminum** Standoff Bases

Due to the diversity of applications, weight limitations for Standoff Systems are dependent upon wall or substrate anchoring and material strengths.

USE MONOLITHIC

CRL's 1-1/2" (38.1 mm) Diameter Clad Aluminum Standoff Bases have 3/8"-16 threads. 1" and 1-1/2" (25.4 and 38.1 mm) lengths are drilled and tapped through; the 2" (50.8 mm) to 6" (152.4 mm) lengths have 1" (25.4 mm) deep threads at both ends. They can be mounted using 3/8"-16 threaded Allen Screws, Threaded Rods, or Hanger Bolts shown on page 18SC. Five standard lengths from 1" to 6" (25.4 to 152.4 mm) are stocked in Brushed or Polished 316 Stainless. Cap Assemblies (shown below)

must be ordered separately.



### 1-1/2" (38.1 MM) DIAMETER STANDOFF BASES

LENGTH	BRUSHED 316 STAINLESS CAT. NO.	POLISHED 316 STAINLESS CAT. NO.
1" (25.4 mm)	ACSB1121BS	ACSB1121PS
1-1/2" (38.1 mm)	ACSB112112BS	ACSB112112PS
2" (50.8 mm)	ACSB1122BS	ACSB1122PS
4" (101.6 mm)	ACSB1124BS	ACSB1124PS
6" (152.4 mm)	ACSB1126BS	ACSB1126PS

Minimum order: 1 each. All Standoff Bases can be combined for quantity pricing.



- Clad in Two 316 Stainless Finishes
- Five Standard Lengths











CRL Cap Assemblies for 1-1/2" (38.1 mm) Diameter Clad

**Aluminum Standoffs** ONLINE INSTALLATION

- Two 316 Stainless Finishes

CRL's 1-1/2" (38.1 mm) Caps for Clad Aluminum Standoffs are supplied with a 3/8"-16 x 1" (25.4 mm) Stainless Steel Allen Screw, one Washer with molded sleeve, and one plain Washer. A hole in the side of the Cap is provided for tightening or loosening the Cap to the Standoff Base. Available in Brushed or Polished 316 Stainless finishes to match our 1-1/2" (38.1 mm) Standoff Bases. NOTE: Panels require a 5/8" (16 mm) diameter hole for assembly.



### 1-1/2" (38.1 MM) ROUND CAP ASSEMBLY

CAT. NO.	FINISH
	Brushed 316 Stainless Polished 316 Stainless
ACCOUNTER	i Olisi lea 3 i O Stali lless

Minimum order: 1 each. All Standoff Caps can be combined for quantity pricing.

or enter the Catalog Number for complete product information

### 1-1/2" (38.1 MM) REPLACEMENT WASHERS

CAT. NO.	DESCRIPTION
CWK112	Vinyl Washer Set

Minimum order: 1 pack

# **CRL Low Profile Cap Assemblies**

- Recommended for Desktops or Tables Where a Low Profile Design is Preferred
- Matches Our 1-1/2" (38.1 mm) Stainless Steel and Clad Aluminum Standoff Bases

CRL's 316 Stainless Steel Low Profile Cap Assemblies are perfect for applications where a low profile design is both practical and preferred. Supplied with a same components as our Standard Cap Assemblies, the Low Profile Caps are tightened by placing a flat neoprene pad on the surface of the Cap, applying pressure and turning until tight. NOTE: Panels require a 5/8" (16 mm) diameter hole for assembly.



CAT. NO.	FINISH
LPC112BS LPC112PS	Brushed 316 Stainless Polished 316 Stainless
LPC112PS	Polished 316 Stainless

Minimum order: 1 each. All Standoff Caps can be combined for quantity pricing.

go to crlaurence.com to search for

standoffs

Search





# **CRL Standoff System Accessories and** Mounting Hardware for 1-1/2" (38.1 mm) Standoffs

Hanger Bolt Drivers make installing

HANGER BOLT DRIVER

CAT. NO.

165HB616

Minimum order: 1 each

Hanger Bolts into wood studs a breeze.

A STATE OF THE STA

SIZE

3/8" - 16





Use the Concrete Anchor when securing the Standoff Base to a cement or stone wall. Requires 7/16" (11 mm) diameter hole in concrete.

### CONCRETE ANCHOR

CAT. NO.	SIZE
CA3816	3/8"-16

Minimum order: 1 each.

Hanger Bolts are available in both stainless and zinc, and can be used in wood, or with plastic anchors.

### HANGER BOLTS

CAT. NO.	FINISH	SIZE
HB38112S	Stainless	3/8"-16 x 1-1/2" (38.1 mm)
HB38112Z	Zinc	3/8"-16 x 1-1/2" (38.1 mm)
HB38212S	Stainless	3/8"-16 x 2-1/2" (63.5 mm)
HB38212Z	Zinc	3/8"-16 x 2-1/2" (63.5 mm)

Minimum order: 1 each for Stainless; 10 each for Zinc.

Stainless Steel Allen Screws are available in incremental lengths from 1" (25.4 mm) to 2" (50.8 mm) for 1-1/2" (38.1 mm) diameter Standoffs.

### ALLEN SCREWS

CAT. NO.	FINISH	SIZE
AS381	Stainless Steel	3/8"-16 x 1" (25.4 mm)
AS38114	Stainless Steel	3/8"-16 x 1-1/4" (31.7 mm)
AS38112	Stainless Steel	3/8"-16 x 1-1/2" (38.1 mm)
AS38134	Stainless Steel	3/8"-16 x 1-3/4" (44.4 mm)
AS382	Stainless Steel	3/8"-16 x 2" (50.8 mm)

Minimum order: 10 each, Must be ordered in increments of 10

Full 36" (914 mm) lengths of stainless or zinc Threaded Rod will permit you to cut Rod to desired length.

### THREADED RODS

CAT. NO.	FINISH	SIZE
TR3816X36S	Stainless	3/8"-16 x 36" (914 mm)
TR3816X36Z	Zinc	3/8"-16 x 36" (914 mm)

Minimum order: 1 each

Vinyl Washers for 1-1/2" (38.1 mm) diameter Standoffs. Set consists of two washers, one with a sleeve.



### VINYL WASHERS

CAT. NO.	DESCRIPTION
CWK112	Washer Set for 1-1/2" (38.1 mm) Standoffs
Minimum order: 1 pack	

Hex and Nylock Hex Nuts are used with Allen Screws or Threaded Rod for securing 1-1/2" (38.1 mm) diameter Standoffs.







### HEX AND NYLOCK HEX NUTS

CAT. NO.	FINISH	TYPE	SIZE
HN3816S	Stainless	Hex	3/8"-16
HN3816Z	Zinc	Hex	3/8"-16
NLN3816S	Stainless	Nylock	3/8"-16
NLN3816Z	Zinc	Nylock	3/8"-16

Minimum order: 10 each, Must be ordered in increments of 10

Flat and Lock Washers are used when attaching Standoffs to panels or substrates. Available in two finishes.



### FLAT AND LOCK WASHERS

CAT. NO.	FINISH	TYPE	SIZE
FW38S	Stainless	Flat	3/8"-16
FW38Z	Zinc	Flat	3/8"-16
LW38S	Stainless	Lock	3/8"-16
LW38Z	Zinc	Lock	3/8"-16

Minimum order: 10 each. Must be ordered in increments of 10.

Acorn Nuts are commonly used on Threaded Rods to protect the thread during installation. Tee Nuts are mainly used in wood or plywood applications where they can be installed on the back side. Tee Nuts accept Allen Screws or Threaded Rod.





Acorn Nut Tee Nut

CAT. NO.	FINISH	TYPE	SIZE
ACN3816S	Stainless	Acorn	3/8"-16
ACN3816Z	Zinc	Acorn	3/8"-16
TN3816Z	Zinc	Tee	3/8"-16

Minimum order: 10 each. Must be ordered in increments of 10.

The Standoff Wrench provides a quick and efficient method of tightening and loosening the Cap Assembly of Round Standoffs from 1-1/2" (38.1 mm) to 2" (50.8 mm) in diameter.

**ACORN AND TEE NUTS** 



### STANDOFF WRENCH

CAT. NO.	FOR DIAMETERS
SSW12	1-1/2" to 2" (38.1 to 50.8 mm)


Minimum order: 1 each

Adjustable Strap Wrench for tightening or loosening 3/4" to 4" (19 to 102 mm) diameter Standoff Bases. Overall handle size is 4" (102 mm).



CAT. NO.	FOR DIAMETERS	
ASW12	3/4" to 4" (19 to 102 mm)	

Minimum order: 1 each







**18SC** 



















# CRL 2" (50.8 mm) Diameter 316 Stainless Steel Standoff System

- Available in Brushed and Polished 316 Stainless Steel in Six Standard Lengths
- Secured With 3/8"-16 Threaded Stud
- Custom Sizes and Finishes Are Also Available



CRL's 2" (50.8 mm) Diameter Standoffs are available in Brushed or Polished 316 Stainless in a range of standard lengths from 1/2" to 4" (12.7 to 101.6 mm). They are frequently used to attach heavy glass, granite, and marble to cabinet tops and kitchen islands, a very popular trend in modern homes.

CRL has the ability to produce custom size Standoffs in different sizes, thread configurations, and finishes. This means you can always have the Standoff you need to suit your customer's requirements. See page 23SC for more information on Custom Standoffs.



# CRL 2" (50.8 mm) Diameter Standoff Bases



CRL's 2" (50.8 mm) Diameter Standoff Bases can be mounted using the 3/8"-16 thread Allen Screws, Threaded Rods, or Hanger Bolts shown on page 22SC. They are 3/8"-16 threaded up to 1" (25.4 mm) deep at both ends, and stocked in six standard lengths from 1/2" to 4" (12.7 to 101.6 mm) in Brushed or Polished 316 Stainless. Cap Assemblies (shown below) must be ordered separately.

### 2" (50.8 MM) DIAMETER STANDOFF BASES

LENGTH	BRUSHED 316 STAINLESS CAT. NO.	POLISHED 316 STAINLESS CAT. NO.
1/2" (12.7 mm) 3/4" (19 mm) 1" (25.4 mm) 1-1/2" (38.1 mm) 2" (50.8 mm) 4" (101.6 mm)	\$0B212B\$ \$0B234B\$ \$0B21B\$ \$0B2112B\$ \$0B22B\$ \$0B24B\$	\$0B212P\$ \$0B234P\$ \$0B21P\$ \$0B2112P\$ \$0B22P\$ \$0B24P\$

Minimum order: 1 each. All Standoff Bases can be combined for quantity pricing



Due to the diversity of applications, weight limitations for Standoff Systems are dependent upon wall or substrate anchoring and material strengths.

- Two 316 Stainless Finishes

- Six Standard Lengths



3/41

1/2"







CRL Cap Assemblies for 2" (50.8 mm)

Diameter Standoffs

- Two 316 Stainless Finishes

CRL's 2" (50.8 mm) Standoff Caps are supplied with a 3/8"-16 x 1" (25.4 mm) Stainless Steel Allen Screw, one Washer with molded sleeve, and one plain Washer. They come in Brushed or Polished 316 Stainless finishes to match our 2" (50.8 mm) Diameter Standoff Bases. A hole in the side of the Cap is provided for tightening the Cap to the Standoff Base. **NOTE:** Panels require a 5/8" (16 mm) diameter hole for assembly.

### 2" (50.8 MM) ROUND CAP ASSEMBLY

CAT. NO.	FINISH
CAP2BS	Brushed 316 Stainless
CAP2PS	Polished 316 Stainless

Minimum order: 1 each. All Standoff Caps can be combined for quantity pricing.

or enter the Catalog Number for complete product information



2" (50.8 MM)
REPLACEMENT WASHERS
CAT. NO. DESCRIPTION
CWK2 Vinyl Washer Set

Minimum order: 1 pack

NOTE: Panels require a 5/8" (16 mm) diameter hole for assembly.

2" (50.8 MM) LOW PROFILE CAP ASSEMBLY

Cap, applying pressure and turning until tight.

CRL's 316 Stainless Steel Low Profile Cap

profile design is both practical and preferred.

Assemblies are perfect for applications where a low

Supplied with a same components as our Standard

Cap Assemblies, the Low Profile Caps are tightened by placing a flat neoprene pad on the surface of the

CAT. NO. FINISH

LPC2BS Brushed 316 Stainless
LPC2PS Polished 316 Stainless

Minimum order: 1 each. All Standoff Caps can be combined for quantity pricing

go to crlaurence.com to search for

standoffs

Search

**20SC** 

**TOLL** Phone: (800) 421-6144 **FREE** Fax: (800) 262-3299 From Anywhere in the U.S. or Canada



CRL Low Profile Cap Assemblies

- Recommended for Desktops or Tables Where a Low Profile Design is Preferred

- Matches Our 2" (50.8 mm) Standoff Bases



# CRL 2" (50.8 mm) Diameter Clad Aluminum Standoffs

USE MONOLITHIC TEMPERED GLASS

RESOURCES

Due to the diversity of applications, weight limitations for Standoff Systems

are dependent upon wall or substrate anchoring and material strengths.

- Clad in Brushed and Polished 316 Stainless Steel in Five Standard Lengths
- Secured With 3/8"-16 Threaded Stud
- Lightweight and Versatile

CRL's 2" (50.8 mm) Clad Aluminum Standoffs have an aluminum core and are beautifully clad in 316 stainless steel. This results in a lightweight product which can be used for most interior applications requiring Standoffs and Cap Assemblies. The Bases are available clad in both Brushed and Polished 316 Stainless, and range in length from 1" to 6" (25.4 to 152.4 mm). These Standoffs are ideal for almost any horizontal application requiring the attachment of glass or granite tops to cabinetry or lighter weight panels to vertical substrates. **NOTE:** Clad Aluminum Standoffs are not recommended for exterior or architectural applications.



# CRL 2" (50.8 mm) Diameter Clad Aluminum Standoff Bases

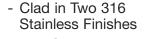
CRL's 2" (50.8 mm) Diameter Clad Aluminum Standoff Bases have 3/8"-16 threads. 1" and 1-1/2" (25.4 and 38.1 mm) lengths are drilled and tapped through; the 2" (50.8 mm) to 6" (152.4 mm)

lengths have 1" (25.4 mm) deep threads at both ends. They can be mounted using 3/8"-16 threaded Allen Screws, Threaded Rods, or Hanger Bolts shown on page 22SC. Five standard lengths from 1" to 6" (25.4 to 152.4 mm) are stocked in Brushed or Polished 316 Stainless. Cap Assemblies (shown below) must be ordered separately.

### 2" (50.8 MM) DIAMETER STANDOFF BASES

LENGTH	BRUSHED 316 STAINLESS CAT. NO.	POLISHED 316 STAINLESS CAT. NO.
1" (25.4 mm)	ACSB21BS	ACSB21PS
1-1/2" (38.1 mm)	ACSB2112BS	ACSB2112PS
2" (50.8 mm)	ACSB22BS	ACSB22PS
4" (101.6 mm)	ACSB24BS	ACSB24PS
6" (152.4 mm)	ACSB26BS	ACSB26PS
Minimum order: 1 each. All Standoff Bases ca	an be combined for quantity pricing.	





 Five Standard Lengths







0

# CRL Cap Assemblies for 2" (50.8 mm) Diameter Clad Aluminum Standoffs





CRL's 2" (50.8 mm) Caps for Clad Aluminum
Standoffs are supplied with a 3/8"-16 x 1" (25.4 mm)
Stainless Steel Allen Screw, one Washer with molded
sleeve, and one plain Washer. A hole in the side of the
Cap is provided for tightening or loosening the Cap to
the Standoff Base. Available in Brushed or Polished 316
Stainless finishes to match our 2" (50.8 mm) Standoff
Bases. **NOTE:** Requires drilling a 5/8" (16 mm) diameter
hole in the panel for assembly.



### 2" (50.8 MM) ROUND CAP ASSEMBLY

CAT. NO. FINISH

ACSC2BS Brushed 316 Stainless

ACSC2PS Polished 316 Stainless

2" (50.8 MM) REPLACEMENT WASHERS

CAT. NO. DESCRIPTION
CWK2 Vinyl Washer Set
Minimum order: 1 pack.

Minimum order: 1 each. All Standoff Caps can be combined for quantity pricing.

# CRL Low Profile Cap Assemblies

- Recommended for Desktops or Tables Where a Low Profile Design is Preferred
- Matches Our 2" (50.8 mm) Standoff Bases

CRL's 316 Stainless Steel Low Profile Cap Assemblies are perfect for applications where a low profile design is both practical and preferred. Supplied with a same components as our Standard Cap Assemblies, the Low Profile Caps are tightened by placing a flat neoprene pad on the surface of the Cap, applying pressure and turning until tight. **NOTE:** Requires drilling a 5/8" (16 mm) diameter hole in the panel for assembly.



### 2" (50.8 MM) LOW PROFILE CAP ASSEMBLY

CAT. NO.	FINISH
LPC2BS	Brushed 316 Stainless
LPC2PS	Polished 316 Stainless

Minimum order: 1 each. All Standoff Caps can be combined for quantity pricing

go to crlaurence.com to search for

standoffs

Search

21SC





# **CRL Standoff System Accessories and** Mounting Hardware for 2" (50.8 mm) Standoffs





Use the Concrete Anchor when securing the Standoff Base to a cement or stone wall. Requires 7/16" (11 mm) diameter hole in concrete.

### **CONCRETE ANCHOR**

CAT. NO.	SIZE
CA3816	3/8"-16

Minimum order: 1 each

Hanger Bolts are available in both stainless and zinc, and can be used in wood, or with plastic anchors.

CAT. NO.	SIZE
165HB616	3/8" - 16

Hanger Bolt Drivers make installing

HANGER BOLT DRIVER

Hanger Bolts into wood studs a breeze.

Minimum order: 1 each



### HANGER BOLTS

CAT. NO.	FINISH	SIZE
HB38112S	Stainless	3/8"-16 x 1-1/2" (38.1 mm)
HB38112Z	Zinc	3/8"-16 x 1-1/2" (38.1 mm)
HB38212S	Stainless	3/8"-16 x 2-1/2" (63.5 mm)
HB38212Z	Zinc	3/8"-16 x 2-1/2" (63.5 mm)

Minimum order: 1 each for Stainless; 10 each for Zinc.

Stainless Steel Allen Screws are available in incremental lengths from 1" (25.4 mm) to 2" (50.8 mm) for 2" (50.8 mm) diameter Standoffs.



### **ALLEN SCREWS**

FINISH	SIZE
Stainless Steel	3/8"-16 x 1" (25.4 mm)
Stainless Steel	3/8"-16 x 1-1/4" (31.7 mm)
Stainless Steel	3/8"-16 x 1-1/2" (38.1 mm)
Stainless Steel	3/8"-16 x 1-3/4" (44.4 mm)
Stainless Steel	3/8"-16 x 2" (50.8 mm)
	Stainless Steel Stainless Steel Stainless Steel Stainless Steel

Minimum order: 10 each. Must be ordered in increments of 10.

Full 36" (914 mm) lengths of stainless or zinc Threaded Rod will permit you to cut Rod to desired length.



### THREADED RODS

CAT. NO.	FINISH	SIZE
TR3816X36S	Stainless	3/8"-16 x 36" (914 mm)
TR3816X36Z	Zinc	3/8"-16 x 36" (914 mm)

Minimum order: 1 each

Vinyl Washers for 2" (50.8 mm) diameter Standoffs. Set consists of two washers, one with a sleeve.



### VINYL WASHERS

CAT. NO.	DESCRIPTION
CWK2	Washer Set for 2" (50.8 mm) Standoffs

Minimum order: 1 pack

Hex and Nylock Hex Nuts are used with Allen Screws or Threaded Rod for securing 2" (50.8 mm) diameter Standoffs.







Nylock Hex Nut

### HEX AND NYLOCK HEX NUTS

CAT. NO.	FINISH	TYPE	SIZE
HN3816S	Stainless	Hex	3/8"-16
HN3816Z	Zinc	Hex	3/8"-16
NLN3816S	Stainless	Nylock	3/8"-16
NLN3816Z	Zinc	Nylock	3/8"-16

Minimum order: 10 each, Must be ordered in increments of 10.

Flat and Lock Washers are used when attaching Standoffs to panels or substrates. Available in two finishes.





### FLAT AND LOCK WASHERS

CAT. NO.	FINISH	TYPE	SIZE
FW38S	Stainless	Flat	3/8"-16
FW38Z	Zinc	Flat	3/8"-16
LW38S	Stainless	Lock	3/8"-16
LW38Z	Zinc	Lock	3/8"-16

Minimum order: 10 each. Must be ordered in increments of 10.

Acorn Nuts are commonly used on Threaded Rods to protect the thread during installation. Tee Nuts are mainly used in wood or plywood applications where they can be installed on the back side. Tee Nuts accept Allen Screws or Threaded Rod.





Acorn Nut

Tee Nut

CAT. NO.	FINISH	TYPE	SIZE
ACN3816S	Stainless	Acorn	3/8"-16
ACN3816Z	Zinc	Acorn	3/8"-16
TN3816Z	Zinc	Tee	3/8"-16

Minimum order: 10 each, Must be ordered in increments of 10.

The Standoff Wrench provides a quick and efficient method of tightening and loosening the Cap Assembly of Round Standoffs from 1-1/2" (38.1 mm) to 2" (50.8 mm) in diameter.



### STANDOFF WRENCH

**ACORN AND TEE NUTS** 

CAI. NO.	FOR DIAMETERS
SSW12	1-1/2" to 2" (38.1 to 50.8 mm)

Minimum order: 1 each

Adjustable Strap Wrench for tightening or loosening 3/4" to 4" (19 to 102 mm) diameter Standoff Bases. Overall handle size is 4" (102 mm).



CAT. NO.	FOR DIAMETERS
ASW12	3/4" to 4" (19 to 102 mm)

Minimum order: 1 each

go to crlaurence.com to search for



Search

**22SC** 





# **CRL Custom Manufactured Standoff Service**

- Machined to Your Specifications in Lengths Up to 48" (1219 mm)
- Choose From a Variety of Round and Square Bar Stock Dimensions
- Available in the Following Finishes:
   Polished Stainless, Brushed Stainless,
   Polished Brass, Satin Brass, Sandblasted
   Stainless Steel, and Powder Paint
- Custom Plated Finishes Are Also Available
- Miter Cut or Angled Edges Available
- Welded Flanges or Plates Available
- Timely Delivery



CRL Custom Standoff Fittings may require machining, welding, bending, and special finishing. This can all be accomplished with our in-house equipment for the fastest delivery time in the industry. Not only will we bring your design to reality, but our Technical Sales staff is here to assist you with alternate designs or suggestions. We work every day with our customers to fulfill their class attachment needs. Fax or e-mail your Custom Standoff requirements to CRL Technical Sales and we will quickly respond with a guotation.

\* NOTE: If diameter is equal to, or less than 2-1/2" (63.5 mm) or square is equal to, or less than 3" (76.2 mm), the maximum length is 48" (1219 mm). If diameter is between 3" and 4" (76.2 to 102 mm), the maximum length is 10" (254 mm).



Custom Cap Diameters



**Custom Base Diameters** 



\*Custom Base Lengths



Bending (on Selected Diameters)



Welding on All Diameters



Custom Square Caps



**Custom Square Base Widths** 



\*Custom Square Base Lengths



**Precision Machining** 



**Custom Counter** 



**Custom Table Top** 



**Custom Railing** 




# CRL 1-1/4" (31.7 mm) Diameter Stud Mount Standoff Bases





- Brushed 316 Stainless Steel Available in Two Lengths
- Easily Attached or Removed From a Wall Mounted Stud

CRL Stud Mount Standoffs are designed for easy removal from the wall without dismantling from the panel or glass. Commonly used in areas that conceal inspection hatches or machinery that requires scheduled maintenance. Simply loosening the Allen set screw allows for easy removal. Panels require a 5/8" (16 mm) hole for assembly. Does not include a Cat. No. CAP114BS Standoff Cap (see page 13SC). Designed to be used with our 1-1/4" (31.7 mm) Diameter Standoff components (see page 15SC).



# CRL 1-1/4" (31.7 mm) Diameter Stud Mount Standoff Installation Steps

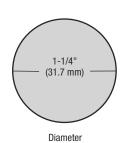


Standoff



Stud Mounted

Standoff




are dependent upon wall or substrate anchoring and material strengths.

CAT. NO. LENGTH **FINISH** SMS114112BS 1-1/2" (38.1 mm) Brushed 316 Stainless **SMS1142BS** 2" (50.8 mm) Brushed 316 Stainless

Minimum order: 1 each. All Standoffs can be combined for quantity pricing. NOTE: Minimum material thickness for use with 1-1/4" (31.7 mm) diameter Standoff Bases is 1/4" (6.3 mm) when used with Standard and Low Profile Caps, and 3/8" (9.5 mm) when used with Flush Mount Cap.







Place Base onto Stud and Fasten with Allen Set Screw



Align Glass on Standoff



Due to the diversity of applications, weight limitations for Standoff Systems

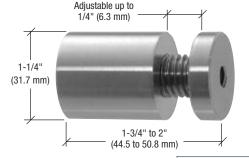
Insert Cap and Tighten with Wrench

# CRL 1-1/4" (31.7 mm) Diameter Adjustable Standoff Base

- Allows 1/4" (6.3 mm) Adjustment for Irregular Walls
- Eliminates Washers to Accomplish an Even Sightline
- Brushed 316 Stainless Steel



The CRL Adjustable Standoff is primarily designed for use on uneven walls or surfaces. When the adjustment collar is in the compressed position the base measures 1-3/4" (44.5 mm) in length. When the collar is backed out an additional 1/4" (6.3 mm) is gained for a 2" (50.8 mm) length. Any length in-between is possible simply by rotating the collar to the desired measurement and securing it with the Allen set screw. Panels require a 5/8" (16 mm) hole for assembly. Does not include a Cat. No. CAP114BS Standoff Cap (see page 13SC). Designed to be used with our 1-1/4" (31.7 mm) Diameter Standoff components (see page 15SC).





Due to the diversity of applications, weight limitations for Standoff Systems are dependent upon wall or substrate anchoring and material strengths.

CAT. NO. LENGTH ASB114134BS Adjustable 1-3/4" to 2" Brushed 316 Stainless

Minimum order: 1 each. All Standoffs can be combined for quantity pricing. **NOTE**: Minimum material thickness for use with 1-1/4" (31.7 mm) diameter Standoff Bases is 1/4" (6.3 mm) when used with Standard and Low Profile Caps, and 3/8" (9.5 mm) when used with Flush Mount Cap.

go to crlaurence.com to search for

standoffs

**24SC** 





# CRL Tube Style Standoff Base and Cap Assembly



- Convenient Compact Design Includes Base, Cap, Stud, and Washers
- Two Diameters 5/8" (15.9 mm) and 1" (25.4 mm)
- Available in Two Finishes: Chrome and Satin Chrome







5/8" (15.9 mm) Diameter Shown in Satin Chrome Finish



(25.4 mm) diameter Standoffs come complete with 1" (25.4 mm) long Base, Threaded Insert, and Cap with welded stud including clear washers and vinyl sleeve. Tube Style Standoffs are ideal for exhibit building, decorative acrylic panels, signage or lightweight glass displays. Designed primarily for the installation of vertical panels or displays, Tube Style Standoffs can also be used for horizontal applications such as elevating a glass top on a table or desk. Required Panel Fabrication: 5/8" (15.9 mm) diameter Standoffs require 9/32" (7 mm) holes for installation; 1" (25.4 mm)

Available in chrome or satin chrome finishes, CRL's Tube Style Standoffs are very unique. The 5/8" (15.9 mm) and 1"

diameter Standoffs require 7/16" (11 mm) drilled holes. The maximum recommended panel thickness is 3/8" (9.5 mm).

Installation is quick and easy. Using the Cat. No. 8X2FHPSMS Screw, simply attach Threaded Insert to substrate, screw-on Standoff Base, install Cap Assembly through the panel and you're done.

CAT. NO.	DIAMETER	LENGTH	FINISH
TS58CH	5/8" (15.9 mm)	1" (25.4 mm)	Chrome
TS58SC	5/8" (15.9 mm)	1" (25.4 mm)	Satin Chrome
TS1CH	1" (25.4 mm)	1" (25.4 mm)	Chrome
TS1SC	1" (25.4 mm)	1" (25.4 mm)	Satin Chrome



1" (25.4 mm) Diameter Shown in Chrome Finish

### Installation



Minimum order: 1 each. All Standoffs can be combined for quantity pricing.

Set Threaded Insert to Wall



Place Base onto Threaded Insert and Fasten



Tighten Base with Cat. No. ASW12 Wrench

Installation Options and Accessories



Align Hole in Panel and Install Cap Assembly



Tighten Cap with Cat. No. SOW Wrench

# Due to the diversity of applications, weight limitations for Standoff Systems are dependent upon wall or substrate anchoring and material strengths. Cap Assembly Washer



CAT. NO. 70231 Toggle Bolt

Used for installations into wallboard, wood or steel up to 2-1/2" (63.5 mm) thick

Plastic Anchor

For use in concrete, brick or stone



### CAT. NO. HR12X112 CAT. NO. T11011

TOGGLER® Anchor For attaching Standoffs into drywall, panels, plaster walls or hollow core doors



# CAT. NO. ASW12

Adjustable Strap Wrench For tightening or loosening Standoff Bases



### CAT. NO. 8X2FHPSMS

Phillips Screw For installation of Threaded Insert into anchor or wood blocking



### CAT. NO. SOW

Standoff Wrench For tightening or loosening Standoff Caps

TOGGLER is a registered trademark of Mechanical Plastics Corp.





Vinyl Sleeve

# CRL SPECIALTY STANDOFF SYSTEMS



# **CRL Adjustable Height Standoff Caps**

- Allows 1/4" (6 mm) Adjustment for Irregular Mounting Surfaces
- For 3/8" to 1/2" (10 to 12 mm) Tempered Glass
- Available in Four Sizes
- Standoff Bases Sold Separately

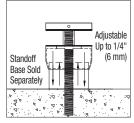
CRL Adjustable Height Standoff Caps are the perfect hardware when it is imperative that glass panels are installed so that they are plumb and in line with one another. Small imperfections on the mounting surface or slightly bowed glass may result in vertical misalignment of the standoffs and difficulties in lining up the panels. Shimming the glass can sometimes be used to alleviate these problems however, it's not a very accurate method and often requires that the mounted glass panel must be taken off its connectors. These CRL Adjustable Height Standoff Caps allow for 1/4" (6 mm) alignment with just a simple turn of a screw without having to take down the glass panel.

The complete assembly fits over a Standoff Base (sold separately). Custom finishes are available on request. Assembly consists of: one Cap, one Adjustable Collar, One special Internal Screw, two clear Washers, and one Grommet to protect the glass. 3/4" (19 mm) fitting requires a 1/2" (12.7 mm) hole in the glass. 1-1/4", 1-1/2", and 2" (31.7, 38.1, and 50.8 mm) fittings require a 5/8" (16 mm) hole in the glass.











Due to the diversity of applications, weight limitations for Standoff Systems are dependent upon wall or substrate anchoring and material strengths.

FOR STANDOFF BASE DIAMETER	BRASS CAT. NO.	CHROME CAT. NO.	SATIN CHROME CAT. NO.	BRUSHED STAINLESS CAT. NO.	POLISHED STAINLESS CAT. NO.	GUN METAL CAT. NO.
3/4" (19 mm)	ADJCAP34BR	ADJCAP34CH	ADJCAP34SC	ADJCAP34BS	ADJCAP34PS	ADJCAP34GM
1-1/4" (31.7 mm)	ADJCAP114BR	ADJCAP114CH	ADJCAP114SC	ADJCAP114BS	ADJCAP114PS	ADJCAP114GM
1-1/2" (38.1 mm)				ADJCAP112BS	ADJCAP112PS	
2" (50.8 mm)				ADJCAP2BS	ADJCAP2PS	

Minimum order: 1 each. Sizes can be combined for quantity pricing.



Set Fastener to Surface




Thread Base onto Fastener and Internal Screw on Top of Base



Place Adjustable Collar onto Base



Align Glass on Standoff Base with Collar



Turn Screw Counter Clockwise to Raise or Clockwise to Lower Collar for Leveling



Tighten Cap with Cat. No. SSW12 Wrench

# CRL Adjustable Standoff

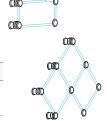
- Accommodates 3/16" to 3/8" (5 to 10 mm) Thick Panels
- Available in Chrome and Satin Chrome Finishes

Similar to CRL's Edge Grips, our 1" (25.4 mm) diameter Adjustable Standoff is the ideal solution for mounting name plates, signage or decorative panels to the wall without drilling holes in the panel. The Standoff has a 5/8" (15.9 mm) long internal adjustable "+" which is designed to support the corners of 3/16" to 3/8" (5 to 10 mm) thick panels. Each Adjustable Standoff can grip and support up to four corners. Available in chrome and satin chrome, the Standoff comes with a screw, anchor, and Allen wrench.

CAT. NO.	DIAMETER	FINISH
AS1CH	1" (25.4 mm)	Chrome
AS1SC	1" (25.4 mm)	Satin Chrome

Minimum order: 1 each. Finishes can be combined for quantity pricing

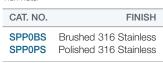




# **CRL Post Mounted Standoff**

- Designed for Use With 3/8", 1/2", and 5/8"
   (10, 12, and 16 mm) Tempered Glass
- Made of 316 Alloy Stainless Steel
- Brushed and Polished Stainless Finishes
- Flush Mount Cap


The CRL Post Mounted Standoff is extremely versatile and can be mounted to a structural post or frame member to transfer loads or used as a traditional Standoff installed into a base to support a glass top. Glass fabrication consists of a 1-1/16" (26.3 mm) countersunk hole for each glass fastening point. The Standoff Base measures 1-1/8" (28.5 mm) diameter by 2-3/8" (60 mm) tall. The standoff comes with a flush cap, base, a 3-3/4" (95 mm) by 5/8" (16 mm) all thread, and three hex nuts.















# CRL Slot Mount Standoffs

- Designed to Hold 1/4" (6.3 mm), 3/8" (9.5 mm) or 1/2" (12.7 mm) Thick Panels
- No Drilling Required for Installation

CRL's Slot Mount Standoffs are designed to be mounted either vertically or horizontally, and can be used for installing partition panels, shelving or signage without drilling holes in the material. Nylon tip set screws hold panels firmly in place without damaging panel material or glass (set screw thread size is M10X1.5 pitch). These 1-1/4" (31.7 mm) diameter Standoff Bases are available in brass, chrome, satin chrome, brushed 316 stainless, and gun metal finishes. CRL's Standoff System Accessories can also be used for various mounting and installation options, (see page 15SC).













1/2" 1-1/4" (12.7 mm)(31.7 mm) Diameter (25.4 mm) 1-5/8" (41.2 mm) 5/16"-18 Thread

RESOURCES

Set Fastener into Surface

Thread Onto Fastener

or Install on Standoff Base

MATERIAL THICKNESS	BRASS CAT. NO.	CHROME CAT. NO.	SATIN CHROME CAT. NO.	BRUSHED 316 STAINLESS CAT. NO.	GUN METAL CAT. NO.
1/4" (6.3 mm) 3/8" (9.5 mm)	SM14BR SM38BR	SM14CH SM38CH	SM14SC SM38SC	SM14BS SM38BS	SM14GM SM38GM
1/2" (12.7 mm)	SM12BR	SM12CH	SM12SC	SM12BS	SM12GM

Minimum order: 1 each. All Standoffs can be combined for quantity pricing

### - Five Decorator Finishes

### Slot Mount Standoff **Assemblies Consist of:**

- 1 Fach Standoff
- 1 Each Nylon Tip Set Screw
- 1 Each Clear "L" Gasket

Due to the diversity of applications, weight limitations for Standoff Systems are dependent upon wall or substrate anchoring and material strengths.

# **CRL Stainless** Steel Standoff

- Used to Mount Glass Panels to Walls, Brackets or Columns
- 1-3/16" (30.1 mm) Diameter
- Durable High Tech Finish



This CRL Stainless Steel Standoff Assembly is very popular in architectural applications to secure a lite of glass to a threaded metal bracket or column without the use of a frame. The glass is fabricated with the required holes, and then secured with the Standoff to create a frameless appearance. The Cat. No. SW30 Spanner Wrench is used to secure the Cap Assembly to the Standoff Base.

The Stainless Steel Standoff is designed to be used with panels ranging in thickness from 1/4" to 1/2" (6.3 to 12.7 mm). The maximum recommended panel size for 1/2" (12 mm) glass is 39" x 79" (990 x 2006 mm), with a maximum weight per attachment point of 55 pounds (25 kg). A 5/8" (16 mm) drilled hole is required for installation.

NOTE: The SS30 Standoff is not compatible with other CRL Standoff Systems.

### The SS30 Standoff Assembly Consists of:

1 Cap - 1/4" (6.3 mm) Thick; 1 Base - 3/8" (9.5 mm) Thick;

1 Allen Screw - M8 Metric Thread x 1-3/4" (44 mm) Long with 1.25 thread pitch; 2 Vinyl Washers - 1-3/16" (30 mm) Diameter; 1 Vinyl Sleeve - 3/16" (5 mm) Long.

Due to the diversity of applications, weight limitations for Standoff Systems are dependent upon wall or substrate anchoring and material strengths.





CAT. NO.	DESCRIPTION
SS30	Stainless Steel Standoff
SW30	Spanner Wrench

Minimum order: 1 each. All Standoffs can be combined for quantity pricing.

go to crlaurence.com to search for



Search

**27SC** 



# **CRL SPECIALTY STANDOFF SYSTEMS**



# CRL Edge Grip Display System



**EG14** for 1/4" (6.3 mm) Thick Panels



**EG38** for 3/8" (9.5 mm) Thick Panels



**EG12** for 1/2" (12.7 mm) Thick Panels

- Designed to Hold Glass, Acrylic, Metal or Wood Panels in Thicknesses of 1/4" (6.3 mm), 3/8" (9.5 mm), or 1/2" (12.7 mm)
- No Drilling Required in Glass or Panel Materials

CRL's Edge Grips provide additional flexibility in attaching decorative panels or signage to walls or substrates. The Edge Grip allows material to be held to the wall without drilling holes in the face material. This allows for quick installation or adjustment of panels mounted in Edge Grips. 1-1/4" (31.7 mm) diameter Edge Grips are available in brass, chrome, satin chrome, brushed 316 stainless, and gun metal finishes, and are compatible with CRL Standoffs. We recommend CRL Edge Grips be used at the top, bottom, and sides of heavier panels for maximum support. Use Cat. No. 12X112PHPSMS Screws to attach Edge Grips directly into **EDGE GRIPS** 

wood blocking. NOTE: Edge Grips only recommended for installation of square or rectangular panels.

CAT. NO.	DESCRIPTION
EGCS	5/16"-18 Socket Head Cap Screw
EGNS	3/16"-32 Nylon Tipped Allen Screw

Minimum order: 1 each

### **Edge Grip Specs**

Diameter: 1-1/4" (31.7 mm) EG14 Length: 1-1/16" (27 mm) EG38 Length: 1-1/8" (28.6 mm) EG12 Length: 1-3/16" (30.1 mm)

BRASS



Edge Grips are perfect for signs or posters

SATIN

**CHROME** 

Edge Grips shown in use on display columns commonly found in museums, at trade shows, etc.

**BRUSHED 316** 

**STAINLESS** 



**METAL** 

REPLACEMENT	SCREWS	FOR	EDGE	GRIPS

REPLACEMENT SCR	EWS FOR EDGE GRIPS	THICKNESS	CAT. NO.	CAT. NO.	CAT. NO.	CAT. NO.	CAT. NO.
CAT. NO.	DESCRIPTION	1/4" (6.3 mm) 3/8" (9.5 mm)	EG14BR EG38BR	EG14CH EG38CH	EG14SC EG38SC	EG14BS EG38BS	EG14GM EG38GM
EGCS	5/16"-18 Socket Head Cap Screw	1/2" (12.7 mm)	EG12BR	EG12CH	EG12SC	EG12BS	EG12GM
EGNS	3/16"-32 Nylon Tipped Allen Screw	Cover Disk*	EGD1SKBR	EGD1SKCH	EGD1SKSC	EGD1SKBS	EGD1SKGM
Minimum and an it and		Minimum order: 1 each	All Edge Grins can be co	mbined for quantity prici	na *One Cover Disk co	mes with each Edge Grin	

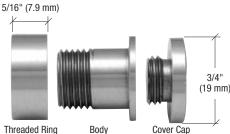
MATERIAL

Additional Cover Disks sold separately.

CHROME

# **CRL Panel Mount Standoff**

- For 1/4" to 3/8" (6 mm to 10 mm Thick) Panels
- Available in Brushed and Polished Stainless Steel









Made from 316 stainless steel, CRL's Panel Mount Standoffs are a quick and easy method to mount 1/4" to 3/8" (6 to 10 mm) glass, signage or decorative panels to any substrate. Requiring a 9/16" (14 mm) diameter hole for installation, these attractive, 3-part Standoffs will secure your decorative panel or nameplate to a wall in a matter of minutes. Simply install the Standoff Body through the drilled hole in the panel, screw the 5/16" (7.9 mm) thick Threaded Ring onto the Standoff Body and place the panel in the desired location. Using customer supplied fasteners, install screws into the Standoff Body securing it to the substrate. To complete the install, screw on the Cover Caps. Available in brushed or polished stainless steel. NOTE: CRL recommends using Cat. No. 8X112FHPSMS Screw for installation to substrate.

CAT. NO.	FINISH
S0PMBS	Brushed 316 Stainless
S0PMPS	Polished 316 Stainless

Minimum order: 1 each. All Standoffs can be combined for quantity pricing

or enter the Catalog Number for complete product information

# **CRL Framepegs**

- Perfect for Hanging Lightweight Mirrors, Signs, Artwork
- Available in Aluminum or Acrylic







Acrylic Style Framepegs

CRL Framepegs are a new and easy-to-use method of displaying art objects, mirrors, signage or posters without drilling holes in the items being displayed. Framepegs are ideal for either retail or residential applications, and can accept panels or objects up to 1/4" (6.3 mm) thick, with a maximum weight of 33 pounds (15 kg). Available in 6061-T6 aluminum or clear acrylic material, Framepegs can be used individually as a hook, in pairs to support an item at the bottom, or at both the top and bottom to provide maximum support. CRL Framepegs ship in a pack of four each with wall anchors and installation instructions.

CAT. NO.	DIAMETER	DESCRIPTION
FPAL4	3/4" (19 mm)	Aluminum Set of 4
FPAC4	7/8" (22.2 mm)	Acrylic Set of 4

Minimum order: 1 pack. Sizes can be combined for quantity pricing











# CRL Adjustable Edge Grips

- Adjustable for Panel Thicknesses From 1/4" to 1/2" (6 to 12 mm)
- 1-1/4" (31.7 mm) Diameter
- Available in Brushed and Polished 316 Stainless Steel





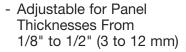


CRL's Adjustable Edge Grips have a removable Cap to allow adjusting this versatile fitting for panel thicknesses from 1/4" to 1/2" (6 to 12 mm). The Edge Grip can easily be installed to any substrate by using the screw and anchor which is included in the pack. The Adjustable Edge Grip provides quick installation and adjustment to safely secure panels. We recommended CRL Edge Grips be used at the top, bottom, and sides of heavier panels for maximum support.

CAT. NO.	BARREL HEIGHT	FINISH
AEG114BS	5/8" (16 mm)	Brushed 316 Stainless
AEG114PS	5/8" (16 mm)	Polished 316 Stainless

Minimum order: 1 each. All Edge Grips can be combined for quantity pricing.

CRL Single Sided Adjustable Edge Grips



- For Use in Both Vertical or Horizonal Applications
- 1" and 1-1/4" (25.4 and 31.7 mm) Diameters
- Available in Brushed and Polished 316 Stainless Steel





CRL's Single Sided Adjustable Edge Grips provide the flexibility for either vertical or horizonal applications. Designed to accommodate panel thicknesses of 1/8" to 1/2" (3 to 12 mm). Install panels on a vertical substrate or elevate a glass top on a side or sofa-back table; the uses for this Edge Grip are limitless. Vinyl washers with mounting screw and anchor included.

CAT. NO.	DIAMETER	BARREL HEIGHT	FINISH
ABEG1BS	1" (25.4 mm)	1-1/4" (31.7 mm)	Brushed 316 Stainless
ABEG1PS	1" (25.4 mm)	1-1/4" (31.7 mm)	Polished 316 Stainless
ABEG114BS	1-1/4" (31.7 mm)	1-1/2" (38.1 mm)	Brushed 316 Stainless
ABEG114PS	1-1/4" (31.7 mm)	1-1/2" (38.1 mm)	Polished 316 Stainless

Minimum order: 1 each. All Edge Grips can be combined for quantity pricing.

# CRL Square Cap Adjustable Edge Grips

- Adjustable for Panel Thicknesses From 1/8" to 1/2" (3 to 12 mm)
- For Use in Both Vertical or Horizonal Applications
- 1" and 1-1/4" (25.4 and 31.7 mm) Diameters
- Available in Brushed and Polished 316 Stainless Steel



NEW!

CRL's Square Cap Adjustable Edge Grips are identical to the Single Sided Adjustable Edge Grip except for the Square Cap design feature. Available in both 1" and 1-1/4" (25.4 and 31.7 mm) diameter base configurations, these Edge Grips can accommodate panels ranging in thicknesses of 1/8" to 1/2" (3 to 12 mm). Used to install artwork or decorative panels on walls or support horizontal panels in furniture applications. Vinyl washers with mounting screw and anchor included.

CAT. NO.	DIAMETER	BARREL HEIGHT	FINISH
SAEG1BS	1" (25.4 mm)	1-1/4" (31.7 mm)	Brushed 316 Stainless
SAEG1PS	1" (25.4 mm)	1-1/4" (31.7 mm)	Polished 316 Stainless
SAEG114BS	1-1/4" (31.7 mm)	1-1/2" (38.1 mm)	Brushed 316 Stainless
SAEG114PS	1-1/4" (31.7 mm)	1-1/2" (38.1 mm)	Polished 316 Stainless

Minimum order: 1 each. All Edge Grips can be combined for quantity pricing.

CRL Double Sided Adjustable Edge Grips



- Adjustable for Panel Thicknesses From 1/8" to 1/2" (3 to 12 mm)
- For Use in Both Vertical or Horizonal Applications
- 1" and 1-1/4" (25.4 and 31.7 mm) Diameters
- Available in Brushed and Polished 316 Stainless Steel



CRL's Double Sided Adjustable Edge Grips provide the flexibility for a variety of applications. Designed to accommodate panel thicknesses of 1/8" to 1/2" (3 to 12 mm), CRL Double Sided Adjustable Edge Grips can also be used with our Single Sided Adjustable Edge Grips to construct large displays or signage projects. Vinyl washers with mounting screw and anchor included.

CAT. NO.	DIAMETER	BARREL HEIGHT	FINISH
DAEG1BS	1" (25.4 mm)	1-1/4" (31.7 mm)	Brushed 316 Stainless
DAEG1PS	1" (25.4 mm)	1-1/4" (31.7 mm)	Polished 316 Stainless
DAEG114BS	1-1/4" (31.7 mm)	1-1/2" (38.1 mm)	Brushed 316 Stainless
DAEG114PS	1-1/4" (31.7 mm)	1-1/2" (38.1 mm)	Polished 316 Stainless

Minimum order: 1 each. All Edge Grips can be combined for quantity pricing.







# **CRL SPECIALTY STANDOFF SYSTEMS**



# **CRL Hex Head Caps**

- 1" and 1-1/4" (25.4 and 31.7 mm) Diameters
- Flush Surfaces on Both Sides
- Use With 4-Way Hubs for Multi-Panel Installation
- Available in Brushed and Polished 316 Stainless Steel

CRL 1" and 1-1/4" diameter Hex Head Caps can be used with CRL's Round or Square Standoff Bases or used to mount signage or decorative panels directly to a wall or any flat surface. They are the ideal solution for the installation of acrylic or wood panels. The Hex Head Caps are flat on both sides and do not have a "collar" on the opposite side. Refer to pages 11SC and 15SC for installation accessories.





CAT. NO. **HCAP1BS** 5/16" (8 mm) Hole Required

CAT. NO. HCAP114PS

3/8" (10 mm) Hole Required



CAT. NO.	DIAMETER	THREAD SIZE	FINISH
HCAP1BS	1" (25.4 mm)	1/4"-20	Brushed 316 Stainless
HCAP1PS	1" (25.4 mm)	1/4"-20	Polished 316 Stainless
HCAP114BS	1-1/4" (31.7 mm)	5/16"-18	Brushed 316 Stainless
HCAP114PS	1-1/4" (31.7 mm)	5/16"-18	Polished 316 Stainless

Minimum order: 1 each. All Standoff Caps can be combined for quantity pricing

# CRL 4-Way Hubs

- Hubs Accommodate Panel Thicknesses of 1/4" and 3/8" (6 and 10 mm)
- Ideal for Mounting Decorative Panels or Signage
- Available in Brushed and Polished 316 Stainless Steel



CAT. NO. 4W11414BS

NEW!



CAT. NO. 4W11438PS

These 1-1/4" (31.7 mm) diameter Hubs, used with Cat. No. 4WCAP114, allow you to install 1/4" or 3/8" (6 or 10 mm) thick panels at any angle and securely fasten them to a wall or any flat surface. Acrylic, wood or glass material is attractively displayed and the 4-Way Hub is completely hidden. Use your choice of fasteners from page 15SC.

CAT. NO.	THICKNESS	FINISH
4W11414BS	1/4" (6 mm)	Brushed 316 Stainless
4W11414PS	1/4" (6 mm)	Polished 316 Stainless
4W11438BS	3/8" (10 mm)	Brushed 316 Stainless
4W11438PS	3/8" (10 mm)	Polished 316 Stainless

Minimum order: 1 each. Sizes can be combined for quantity pricing.

# CRL 1-1/4" (31.7 mm) Diameter 4-Way Flat Cap

- Used With CRL's 4-Way Hubs
- Flat on Both Sides
- Available in Brushed and Polished 316 Stainless Steel





CRL's 1-1/4" (31.7 mm) diameter 4-Way Flat Cap is designed to be used with our 4-Way Hubs. Designed with "flat" sides, the Cap completely covers the 4-Way Hub presenting a clean, high tech appearance for wall mounted multi-panel or name plate displays. Tapped with 5/16"-18 threads on one side, the 4-Way Flat Cap utilizes our standard 1-1/4" (31.7 mm) Standoff Accessory installation hardware such as Allen Screws and Hanger Bolts (see page 15SC).

CAT. NO.	FINISH
4WCAP114BS	Brushed 316 Stainless
4WCAP114PS	Polished 316 Stainless

Minimum order: 1 each. All Standoff Caps can be combined for quantity pricing. NOTE: 4-Way Hubs are sold separately

# **CRL Panel Clips**

- For 1/8", 3/16", and 1/4" (3, 5, and 6 mm) Thick Panels
- Available in 1" and 1-1/4" (25.4 and 31.7 mm) Diameters
- Supplied With Mounting Screw
- Available in Brushed and Polished 316 Stainless Steel

These CRL Panel Clips can be used to easily install artwork or decorative panels to a substrate. Available in both 1" and 1-1/4" (25.4 and 31.7 mm) diameters, the Clips come with a mounting screw and vinyl gaskets that safely secure the panels. The Cover Disk snuggly fits into the front of the Clip and conceals the mounting screw. The versatile Clip can be used on a wide variety of materials.





CAT. NO.	DIAMETER	FINISH
APC1BS	1" (25.4 mm)	Brushed 316 Stainless
APC1PS	1" (25.4 mm)	Polished 316 Stainless
APC114BS	1-1/4" (31.7 mm)	Brushed 316 Stainless
APC114PS	1-1/4" (31.7 mm)	Polished 316 Stainless

Minimum order: 1 each. Sizes can be combined for quantity pricing

go to crlaurence.com to search for

standoffs

**30SC** 

TOLL Phone: (800) 421-6144 Fax: (800) 262-3299 From Anywhere in the U.S. or Canada



or enter the Catalog Number for complete product information



# **CRL UV Threaded Adapters**

- Allow You to Glue Standoffs, Knobs, Pulls, and Towel Bars to Glass Without Drilling Holes
- Fabricated From 316 Stainless Steel
- Available in Seven Diameters



CAT. NO.	DIAMETER	THREAD SIZE
UV6169*	5/8" (16 mm)	M4
UV34ADP	3/4" (19 mm)	1/4"-20 UNC
UV1ADP	1" (25.4 mm)	1/4"-20 UNC
UV1316ADP	1-3/16" (30.2 mm)	1/4"-20 UNC
UV114ADP	1-1/4" (31.8 mm)	5/16"-18 UNC
UV112ADP	1-1/2" (38.1 mm)	3/8"-16 UNC
UV2ADP	2" (50.8 mm)	3/8"-16 UNC

Minimum order: 1 each, \*UV6169 is 1 pack (4 per pack). Sizes can be combined for quantity pricing.







# **CRL UV Adjustable** Standoff Base



- Adjusts to **Uneven Surfaces**
- Use for Glass Cabinets or Furniture Legs
- Brushed Stainless Steel Finish
- M6 x 1" (25 mm) Threaded Rod for Length Adjustment



CAT. NO.	DIAMETER	ADJUSTABLE LENGTH
UVAS0B1	1-5/8" (41.3 mm)	1-15/16" to 2-1/8" (49.2 to 54 mm)

Minimum order: 1 each

# **CRL UV Glass Shelf Supports**

Perfect for all glass bookcases, etageres or cabinets, these CRL Glass Shelf Supports are fabricated from 1-9/16" (40 mm) diameter stainless steel tubing for strength and corrosion resistance. Available in four lengths, they are supplied complete with two 2" (51 mm) bonding plates and threaded rod. For Replacement Caps order Cat. No. UV611CAP.

CAT. NO.	DESCRIPTION	LENGTH
UV6111	Shelf Support	4-3/4" (120 mm)
UV6112	Shelf Support	8-5/8" (220 mm)
UV6113	Shelf Support	12-9/16" (320 mm)
UV6114	Shelf Support	16-1/2" (420 mm)
UV611CAP	Replacement Cap	

Minimum order: 1 each. Sizes can be combined for quantity pricing.



**CRL UV Vertical Countertop Support** 

- Base Easily Mounts Mechanically to the Countertop
- Choose From Three Beautiful Finishes to Match Decor
- Easy to Install and Maintain

CAT. NO.	FINISH
UV0130	Chrome
UV0131	Satin Chrome
UV0132	Satin Nickel

Minimum order: 1 each.



**CRL UV Angled Countertop Support** 

- Projects the Surface Outward for Extra Clearance
- Allows Precise Adjustment After UV Bonding for a Perfect Fit
- Hollow Tube Can Be Cut Down in Field

CAT. NO.	FINISH
UV0135	Chrome
UV0136	Satin Chrome
UV0137	Satin Nickel

Minimum order: 1 each



go to crlaurence.com to search for



Search


**TOLL** Phone: (800) 421-6144 Fax: (800) 262-3299

From Anywhere in the U.S. or Canada




# CRL STANDOFF SYSTEMS













# **CRL Stainless Steel Supports** for Granite, Marble, and Other Counter Materials

- Unique, Elegantly Styled Mounting System Provides Maximum Support
- Custom Sizes and Finishes Available

CRL's Stainless Steel Supports for granite, Corian®, wood, tile, concrete, and stone. New and innovative designs for kitchen and bathroom counters and tables, which make the room look unique and elegant.

The most recent kitchen designs feature stainless steel appliances and fixtures. CRL's Brushed Stainless Steel Supports are designed to combine all the contemporary features in the room to provide a coordinated appearance, CRL's Steel Supports are also designed for easy installation and each pack contains all the required hardware to install the Support. Custom lengths and finishes are available by special quote.

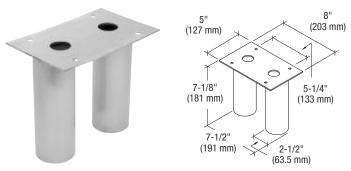
For additional information, contact CRL Technical Sales at (800) 421-6144 in the U.S., (877) 421-6144 from Canada, or (323) 588-1281 International, and ask for Ext. 5275. You can also e-mail us at **crlaurence.com/support**.





# **CRL Round Stainless Steel Post Supports**

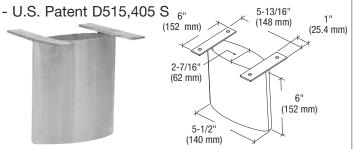
- Integrated Design and Appearance Combined With Quality Construction Throughout



CRL's Round Stainless Steel Post Supports feature a welded mounting plate for added strength. The contemporary design gives kitchen or family room counters a unique appearance. The sturdy 7-1/8" (181 mm) high by 2-1/2" (63.5 mm) diameter tubing is easily installed and will highlight counter tops made of granite, Corian® or other materials. Minimum order is one each. CAT. NO. SPS6R

# **CRL Vertical Stainless Steel Supports**

- Designed for Ease of Installation



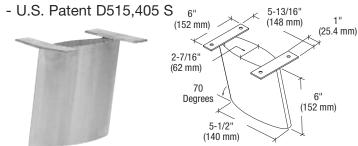
CRL's traditional Vertical Stainless Steel Supports are 6" (152 mm) high by 5-1/2" (140 mm) wide, and can be installed directly onto a wood or stone base. Supports easily hold another stone slab over the bottom surface. These beautifully designed Supports easily integrate with stainless steel kitchen appliances and surfaces. Minimum order is one each.



CAT. NO. SCS6V

# CRL Angled Stainless Steel Supports

- Elegantly Styled and Sturdy



CRL's Angled Stainless Steel Supports have the same height and width dimensions as the Vertical Support, but project at a 2" (51 mm) angle from bottom to top for installation of cantilevered stone bar tops. These elegantly styled Supports will provide the finishing touch for custom granite counters. Minimum order is one each.



CAT. NO. SCS6A

All Stainless Steel Counter Top Supports can be combined for quantity pricing.

Corian is a registered trademark of E.I. du Pont de Nemours and Company.

go to crlaurence.com to search for

standoffs

Search

33SC





# **CRL Standoff Railing System**


- For Use With 1/2" and 3/4" (12 and 19 mm) Monolithic Tempered Glass or 9/16" and 27/32" (13.52 and 21.52 mm) Laminated Tempered Glass Using DuPont® SentryGlas® Interlayers
- Designed for Guard Rail, Stairway or Ramp Areas in Exterior and Interior Applications
- Two Architectural Finishes Available
- Powder Coated Finishes are Also Available
- Compact Design for Minimal Obstruction
- Meets or Exceeds A.D.A. Requirements
- Custom Engineering and Fabrication Available


C.R. Laurence Company is now manufacturing our own Standoff Railing System. By specializing in the design and manufacturing of this innovative system, we offer you the ability to create custom railings that will address project-specific criteria. Product development is an ongoing process at CRL. Rest assured that the products we offer will represent the current evolution of the railing industry.

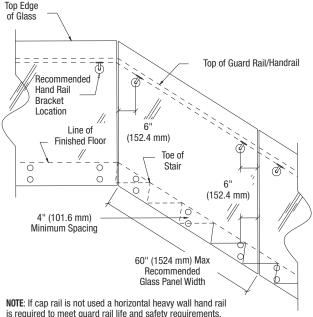
For a full line of Cap Rails, Hand Rails, and Hand Rail Brackets, visit

### crlaurence.com/railing-systems.









# CRL Point Supported Standoff Base and Flat Cap

- For Use With 1/2" and 3/4" (12 and 19 mm) Monolithic Tempered Glass or 9/16" and 27/32" (13.52 and 21.52 mm) Laminated Tempered Glass Using DuPont® SentryGlas® Interlayers
- Brushed or Polished 316 Grade Stainless Finishes Available

### SPECIFICATIONS:

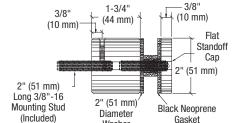
For use with 1/2" or 3/4" (12 or 19 mm) Monolithic Tempered Glass. Also for use with 9/16" or 27/32" (13.52 or 21.52 mm) Laminated Tempered Glass using DuPont® SentryGlas® Interlayers (Do not use with raw or annealed glass)

Glass Fabrication: One 3/4" (19 mm) Diameter Hole Per Fitting

Spacing: Maximum horizontal spacing between fittings depends on its use and mounting conditions. The minimum height spacing is 4" (102 mm) center-to-center. Full engineering reports are available at crlaurence.com/engineering.

or enter the Catalog Number for complete product information





Washer

CAT. NO.	GRADE	FINISH
RS0B2134BS	316	Brushed Stainless
RS0B2134PS	316	Polished Stainless

Minimum order: 1 each. Finishes can be combined for quantity pricing.

Dupont and SentryGlas are registered trademarks of E.I. du Pont de Nemours and Company.



RESOURCES

## CRL SRS STANDOFF RAILING SYSTEM



#### CRL Point Supported Standoff Fitting With Flat Caps and **Back Plate**

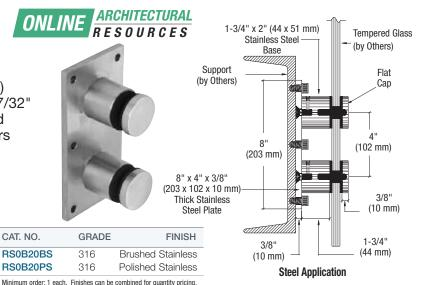
- For Use With 1/2" and 3/4" (12 and 19 mm) Monolithic Tempered Glass or 9/16" and 27/32" (13.52 and 21.52 mm) Laminated Tempered Glass Using DuPont® SentryGlas® Interlayers

#### SPECIFICATIONS:

For use with 1/2" or 3/4" (12 or 19 mm) Monolithic Tempered Glass. Also for use with 9/16" or 27/32" (13.52 or 21.52 mm) Laminated Tempered Glass using DuPont® SentryGlas® Interlayers. (Do not use with raw or annealed glass)

Glass Fabrication: Two 3/4" (19 mm) Diameter Holes Per Fitting Spacing: Maximum horizontal spacing between fittings depends on its use and mounting conditions. Full engineering reports are

available at crlaurence.com/engineering.



#### CRL Point Supported Standoff Base and Domed Cap

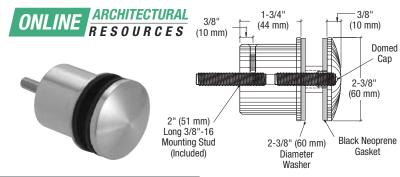
- For Use With 1/2" and 3/4" (12 and 19 mm) Monolithic Tempered Glass or 9/16" and 27/32" (13.52 and 21.52 mm) Laminated Tempered Glass Using DuPont® SentryGlas® Interlayers

#### SPECIFICATIONS:

For use with 1/2" or 3/4" (12 or 19 mm) Monolithic Tempered Glass. Also for use with 9/16" and 27/32" (13.52 and 21.52 mm) Laminated Tempered Glass using DuPont® SentryGlas® Interlayers

(Do not use with raw or annealed glass)

Glass Fabrication: One 3/4" (19 mm) Diameter Hole Per Fitting Spacing: Maximum horizontal spacing between fittings depends on its use and mounting conditions. The minimum height spacing is 4" (102 mm) center-to-center. Full engineering reports are available at crlaurence.com/engineering.



CAT. NO.	GRADE	FINISH
RS0B2135BS	316	Brushed Stainless
RS0B2135PS	316	Polished Stainless

Minimum order: 1 each. Finishes can be combined for quantity pricing.

- Brushed or Polished 316 Grade Stainless Finishes Available

#### **CRL Point Supported Standoff** Fitting With Domed Caps and **Back Plate**

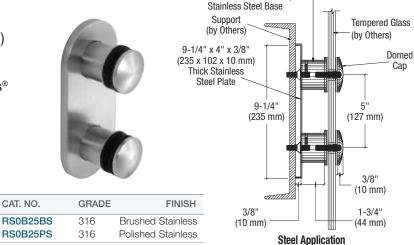
- For Use With 1/2" and 3/4" (12 and 19 mm) Monolithic Tempered Glass or 9/16" and 27/32" (13.52 and 21.52 mm) Laminated Tempered Glass Using DuPont® SentryGlas® Interlayers

#### SPECIFICATIONS:

For use with 1/2" or 3/4" (12 or 19 mm) Monolithic Tempered Glass. Also for use with 9/16" or 27/32" (13.52 or 21.52 mm) Laminated Tempered Glass using DuPont® SentryGlas® Interlayers (Do not use with raw or annealed glass)

Glass Fabrication: Two 3/4" (19 mm) Diameter Holes Per Fitting Spacing: Maximum horizontal spacing between fittings depends on its use and mounting conditions. Full engineering reports are available at crlaurence.com/engineering.

#### ARCHITECTURAL RESOURCES



-3/4" x 2" (44 x 51 mm)

Minimum order: 1 each. Finishes can be combined for quantity pricing.

Dupont and SentryGlas are registered trademarks of E.I du Pont de Nemours and Company.

go to crlaurence.com to search for



Search

From Anywhere in the U.S. or Canada

**TOLL** Phone: (800) 421-6144 Fax: (800) 262-3299

## CRL SRS STANDOFF RAILING SYSTEM



#### **CRL Adjustable Strap Wrench**



Our Adjustable Strap Wrench is the perfect tool for anyone installing Standoff Bases or polished threaded tubing. The strap is easily adjustable from 3/4" to 4" (19 to 102 mm) diameter using a conveniently located thumb lever in the handle. Minimum order is one each.



CAT. NO. ASW12

#### CRL Cap Wrench for CRL's Glass Rail Standoff Fittings

- For 1-1/2" and 2" (38 and 51 mm) Diameter Round Standoffs



This convenient Cap Wrench provides a guick and efficient method of tightening and loosening the Cap Assembly of Round Standoffs from 1-1/2" to 2" (38 to 51 mm) in diameter.

CAT. NO. SSW12

2-3/8" (60 mm)

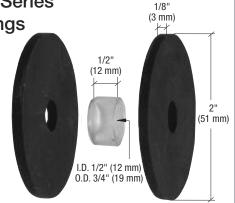
#### **CRL Replacement Gasket** Set for RS0B Series

Standoff Fittings

#### **Each Gasket Set Includes:**

- 1 Each Grommet
- 2 Fach Black Neoprene Gaskets

Replacement Gasket sets are designed for use with CRL's Point Supported Standoff Fittings.



CAT. NO.	WORKS WITH
RS0BRG1	RS0B20, RS0B2134
RS0BRG2	RS0B25, RS0B2135

Minimum order: 1 each

#### **CRL** Replacement Standoff Caps for **Point Supported Standoff Fittings**

#### **Each Cap Assembly Includes:**

- 1 Each Cap
- 1 Each 3/8"-16 Allen Screw
- 1 Each Grommet

CAT. NO.

RCAP2BS

RCAP2PS

RCAP3BS

RCAP3PS

- 2 Each Black Neoprene Gaskets

Replacement Caps are designed for use with CRL's Point Supported Standoff Fittings. 316 alloy stainless steel.



2" (51 mm)

(51 mm)

DESCRIPTION	
Flat Cap for RS0B20BS/RS0B2134BS	
Flat Cap for RS0B20PS/RS0B2134PS	
Dome Cap for RS0B25BS/RS0B2135BS	
Ome Con for DCOD25DC/DCOD2125DC	

Minimum order: 1 each. Sizes can be combined for quantity pricing.

**Brushed Stainless** 

Polished Stainless

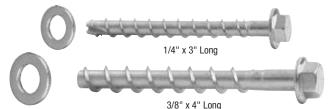
**Brushed Stainless** 

Polished Stainless

**FINISH** 

#### Hilti® KWIK HUS-EZ Screw Anchors

- Heat Treated Carbon Steel
- ONLINE
- Great for Railing and Windscreen Applications



CAT. NO.	DESCRIPTION	QTY/BOX
WBA14X3	1/4" x 3" (6 x 76 mm) Screw Anchor	50
WBAW14*	1/4" (6 mm) Washer for WBA14X3	50
WBA38X4	3/8" x 4" (10 x 102 mm) Screw Anchor	50
WBAW38*	3/8" (10 mm) Washer for WBA38X4	50
Minimum order is 50 each. Must be ordered in increments of 50. *Must be used with Anchors to achieve the required attachment strength.		ve the

**CRL Standoff Railing Spacers** 

- Designed for Shimming and Field Alignment of SRS Standoff System
- Available in Two Thicknesses 1/16" and 1/8" (1.6 and 3.2 mm)
- 316 Stainless Steel Alloy

These CRL Standoff Railing Spacers solve the problem on construction projects where uneven substrate attachment is needed for RSOB Standoffs. Spacers are available in two different thicknesses to allow for minor adjustment, and can be stacked for best fitment. 10 per pack.

CAT. NO.	THICKNESS	FINISH
RS0BS16BS	1/16" (1.6 mm)	Brushed 316 Stainless
RS0BS16PS	1/16" (1.6 mm)	Polished 316 Stainless
RS0BS18BS	1/8" (3.2 mm)	Brushed 316 Stainless
RS0BS18PS	1/8" (3.2 mm)	Polished 316 Stainless

Minimum order: 1 pack

Hilti is a registered trademark of Hilti Aktiengesellschaft Corporation.



Search

**36SC** 





## **CRL Standoff Railing Attachment Fasteners**



#### **KWIK BOLT 3**

CAT. NO.	GRADE	SIZE
EBA336	18-8 Stainless	3/8" x 4" (102 mm)
EBA337	Carbon Steel	3/8" x 4" (102 mm)

Minimum order: 1 each. Sizes can be combined for quantity pricing

Dual-threaded Hanger Bolts are available in 304 stainless and can be used in wood substrates.



#### HANGER BOLTS

CAT. NO.	GRADE	SIZE
HB38112S	304 Stainless	3/8"-16 x 1-1/2" (38 mm)
HB38212S	304 Stainless	3/8"-16 x 2-1/2" (64 mm)

Minimum order: 1 each. Sizes can be combined for quantity pricing.

These Hex and Nylock Hex Nuts are used with Allen Screws or Threaded Rod for securing 1-1/2" (38 mm) diameter Standoffs.





Hex Nut

Nylock Hex Nut

#### HEX AND NYLOCK HEX NUTS

CAT. NO.	GRADE	TYPE	SIZE
HN3816S	304 Stainless	Hex	3/8"-16
NLN3816S	304 Stainless	Nylock	3/8"-16

Minimum order: 10 each. Must be ordered in increments of 10. Sizes can be combined for quantity pricing.

Flat and Lock Washers are used when attaching Standoffs to panels or substrates.



Flat Washer



Lock Washer

#### FLAT AND LOCK WASHERS

CAT. NO.	GRADE	TYPE	SIZE
FW38S LW38S	304 Stainless 304 Stainless	Flat Lock	3/8"-16 3/8"-16
LVVOOO	304 Stainless	LUCK	3/8 - 10

Minimum order: 10 each. Must be ordered in increments of 10. Sizes can be combined for quantity pricing

Hilti is a registered trademark of Hilti Aktiengesellschaft Corporation.

or enter the Catalog Number for complete product information

Socket Flat Head Cap Screws are used to secure RSOB Series Standoffs to a steel substrate.



#### SOCKET FLAT HEAD CAP SCREW

CAT. NO.	GRADE	SIZE
SHCSF3816X1	18-8 Stainless	3/8"-16 x 1" (25 mm)
	ust be ordered in increments of 10. Cap Screws for quantity pricing.	

Socket Head Cap Screws are used to secure RS0B20 Standoffs to a steel substrate with a minimum of 3/8" (10 mm) of thread engagement.



#### SOCKET HEAD CAP SCREWS

CAT. NO.	GRADE	SIZE
SHCS38X34	304 Stainless	3/8"-16 x 3/4" (19 mm)
SHCS38X112	304 Stainless	3/8"-16 x 1-1/2" (38 mm)

Minimum order: 10 each. Must be ordered in increments of 10. Can be combined with other Cap Screws for quantity pricing.

Stainless Steel Allen Screws are available in incremental lengths from 1" to 2" (25 to 51 mm) for RSOB Series Standoffs.



#### **ALLEN SCREWS**

CAT. NO.	GRADE	SIZE
AS381	304 Stainless	3/8"-16 x 1" (25 mm)
AS38114	304 Stainless	3/8"-16 x 1-1/4" (32 mm)
AS38112	304 Stainless	3/8"-16 x 1-1/2" (38 mm)
AS38134	304 Stainless	3/8"-16 x 1-3/4" (44 mm)
AS382	304 Stainless	3/8"-16 x 2" (51 mm)

Minimum order: 10 each. Must be ordered in increments of 10. Sizes can be combined for quantity pricing.

Full 36" (914 mm) lengths of stainless Threaded Rod will permit you to cut Rod to length required for secure mounting.



#### THREADED ROD

ACORN NUT

CAT. NO.	GRADE	SIZE
TR3816X36S	304 Stainless	3/8"-16 x 36" (914 mm)
Minimum order: 1 each.		

Acorn Nuts are commonly used for applications that need a finished top.

**NOTE:** Allen Screws or Threaded Rods must be installed to proper length during installation for Acorn nut to fit properly.



Acorn Nut

j.

CAT. NO.	GRADE	SIZE
ACN3816S	304 Stainless	3/8"-16

Minimum order: 10 each. Must be ordered in increments of 10.

go to crlaurence.com to search for



Search


37SC





## **CRL Swivel Fittings**











or enter the Catalog Number for complete product information





go to crlaurence.com to search for



## **CRL Swivel Fittings**



### Styles of Swivel Fittings

- Column or Arch Style Fittings Available in Wall-to-Glass or Glass-to-Glass Models
- Brushed Stainless Finish
- Swivels to Fit Different Angles
- Choose Surface or Flush Mount Glass Fasteners (Sold Separately)

CRL offers two styles of Swivel Fittings. Our Column Style and Arch Style Fittings are used for wall or floor-to-glass applications, and glass-to-glass applications. Surface or Flush Glass Attachments are sold separately. This gives you a choice, depending on your needs. See below for more information.



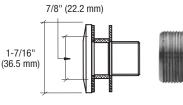
#### CRL Surface Mount Cap Assembly

CRL Surface Mount Cap Assemblies work with eight different Column or Arch Swivel Fittings. Each Cap is supplied with all necessary gaskets. Fittings are tightened with a 6 mm Allen wrench (not supplied). Use our Cat. No. PDT78 7/8" (22 mm) diameter Metal Bond Diamond Drill to make the required hole. Glass thickness range is 3/8" to 1/2" (10 to 12 mm). Thread pitch is M18 x 1.0.

CAT. NO.	DIAMETER	FINISH
SGF36CAP	1-7/16" (36.5 mm)	Brushed Stainless

Minimum order: 1 each. All Swivel Fittings can be combined for quantity pricing.









ARCHITECTURAL

RESOURCES

ARCHITECTURAL RESOURCES

#### **CRL Flush Mount Cap Assembly**

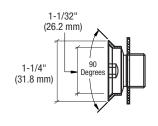
CRL Flush Mount Cap Assemblies work with eight different Column or Arch Swivel Fittings. Each Cap is supplied with all necessary gaskets. Fittings are tightened with a 6 mm Allen wrench (not supplied). Use our Cat. No. PDT1 1" (26 mm) diameter Metal Bond Diamond Drill to make the required hole, and the Cat. No. BDC112 1-1/2" (38 mm) diameter Belgian Mount Diamond Countersink for the desired countersink depth stopping at 1-1/4" (32 mm) diameter. Glass thickness range is 3/8" to 1/2" (10 to 12 mm). Thread pitch is M18 x 1.0.

CAT. NO.	DIAMETER	FINISH
SGF32CS	1-1/4" (31.8 mm)	Brushed Stainless

Minimum order: 1 each. All Swivel Fittings can be combined for quantity pricing.

or enter the Catalog Number for complete product information









go to crlaurence.com to search for



Search

**39SC** 





## **CRL Column Series Swivel Fittings**



- Available in Eight Configurations for Either Surface or Flush Glass Attachments (Sold Separately)
- Brushed Stainless Finish
- Accommodate 3/8" or 1/2" (10 or 12 mm) Tempered Glass



Surface Mount Cap Assembly





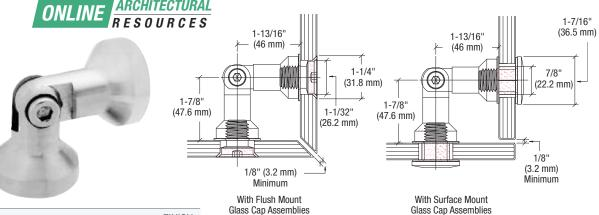


CRL's Column Series Swivel Fittings are designed to provide a simple solution to connecting pieces of glass at different angles. The Single Pivot Column Swivel Fitting gives you the option of selecting either a Surface Mount Glass Attachment Cap or a Flush Mount Glass Attachment Cap (Sold Separately See Page 39SC)

All Column Series Swivel Fittings will accommodate glass thicknesses from 3/8" to 1/2" (10 to 12 mm). An optional 3-15/16" (100 mm) Link is also available for those special applications (see page 42SC). The simple design of this fitting makes for a guick and easy installation. Standard Column Series Swivel Fittings and Cap Assemblies (not included) come in a brushed stainless finish. Glass Fabrication is required for all Swivel Fitting installations.

### **CRL Single Pivot** Glass-to-Glass Column Series **Swivel Fitting**





(Sold Separately See Page 39SC)

CAT. NO.

**DESCRIPTION** 

**FINISH** 

*ARCHITECTURAL* 

SGF42BGG

Single Pivot Glass-to-Glass Swivel Fitting Brushed Stainless

Minimum order: 1 each. All Swivel Fittings can be combined for quantity pricing.

## **CRL Single Pivot** Glass-to-Wall/Floor Column Series Swivel Fitting



CAT. NO. SGF41BGW Single Pivot Glass-to-Wall/Floor Swivel Fitting Brushed Stainless

Minimum order: 1 each. All Swivel Fittings can be combined for quantity pricing

1-7/16" RESOURCES 1-13/16 1-13/16' (36.5 mm) (46 mm) (46 mm) 1-1/4" 7/8" (31.8 mm) (22.2 mm 1-7/8" 1-7/8" (47.6 mm) 1-1/32" (47.6 mm) (26.2 mm) 1/8" (3.2 mm) 1/8" (3.2 mm) Minimum Minimum

> With Flush Mount Glass Cap Assembly (Sold Separately See Page 39SC)

With Surface Mount Glass Cap Assembly (Sold Separately See Page 39SC)

(Sold Separately See Page 39SC)

NOTE: This Fitting uses the Glass Attachments shown at the top of the page. For Wall/Floor Attachments see page 41SC.

swivel-fittings

Search

**40SC** 





ONLINE INSTALLATION

(Sold Separately See Page 39SC)

2-9/16"

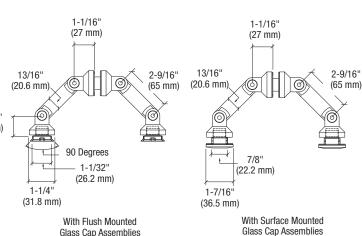
(65 mm)

13/16"

1-1/4"

(31.8 mm)





ARCHITECTURAL RESOURCES



1-1/16" (27 mm) 90 Degrees

1-1/4

(31.8 mm)

(20.6 mm)1-1/4" (31.8 mm) 1-7/16' 1-7/16" 7/81 (36.5 mm) (36.5 mm) (22.2 mm) 1-7/16" (36.5 mm)

FINISH

SGF61BGW Dual Pivot Glass-to-Wall/Floor Swivel Fitting Brushed Stainless

Minimum order: 1 each. All Swivel Fittings can be combined for quantity pricing.

With Flush Mounted Glass Cap Assemblies (Sold Separately See Page 39SC)

1-1/32

(26.2 mm)

(Sold Separately See Page 39SC)

2-9/16"

(65 mm)


13/16"

(20.6 mm)

ARCHITECTURAL RESOURCES

> With Surface Mounted Glass Cap Assemblies (Sold Separately See Page 39SC)



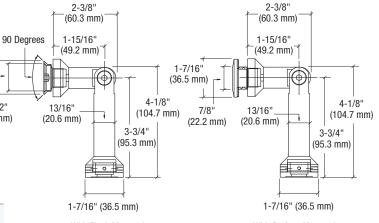


1-1/4" (31.8 mm) 1-1/32" (26.2 mm)

Single Pivot Glass-to-Wall/Floor Swivel Fitting Brushed Stainless SGF63BGW

Minimum order: 1 each. All Swivel Fittings can be combined for quantity pricing.

#### ONLINE RESOURCES ARCHITECTURAL



With Flush Mounted Glass Cap Assemblies (Sold Separately See Page 39SC)

With Surface Mounted Glass Cap Assemblies (Sold Separately See Page 39SC)

go to crlaurence.com to search for



CAT. NO.

Search











SGF62BGG

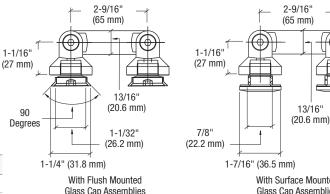


DESCRIPTION CAT. NO.

FINISH **Brushed Stainless** Dual Pivot Glass-to-Glass Swivel Fitting

Minimum order: 1 each. All Swivel Fittings can be combined for quantity pricing

#### 'INSTALLATION RESOURCES



Glass Cap Assemblies (Sold Separately See Page 39SC)

With Surface Mounted Glass Cap Assemblies (Sold Separately See Page 39SC)

#### CRL Single Pivot Glass-to-Glass

### Column Series Swivel Fitting



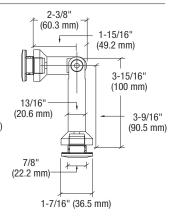


CAT. NO. **DESCRIPTION** SGF64BGG Single Pivot Glass-to-Glass Swivel Fitting **Brushed Stainless** 

Minimum order: 1 each. All Swivel Fittings can be combined for quantity pricing.

2-3/8" 90 (60.3 mm) Degrees 1-15/16" (49.2 mm) 1-1/4 (31.8 mm) 3-15/16" (100 mm) 1-1/321 13/16" (26.2 mm) (20.6 mm) 3-9/16" (90.5 mm) 90 Degrees 1-1/32" (26.2 mm) 1-1/4" (31.8 mm) **FINISH** 

With Flush Mounted Glass Cap Assemblies (Sold Separately See Page 39SC)



With Surface Mounted Glass Cap Assemblies (Sold Separately See Page 39SC)

## CRL Glass Fin-to-Wall/Floor

## Column Series **Swivel Fitting**





CAT. NO.	DESCRIPTION	FINISH
SGF66BGW	Glass Fin-to-Wall/Floor Swivel Fitting	Brushed Stainless

Minimum order: 1 each. All Swivel Fittings can be combined for quantity pricing.

#### 1-1/16" (27 mm) 2-9/16" (65 mm) NOTE: Optional 13/16 3-15/16" (100 mm) (20.6 mm)Link Available Cat. No. SGF100BS 1-1/4" See Page Below (31.8 mm) 1-7/16" (36.5 mm)

## CRL Optional Long Link for Column Series Swivel Fittings

- 3-15/16" (100 mm) Length Easy to Replace

CRL's Optional Long Links are available for those situations where additional length is required between the ends of the fittings. The Link is easy to replace, and has the same brushed stainless finish as our Column Series Swivel Fittings.

CAT. NO.	DESCRIPTION	FINISH
SGF100BS	3-15/16" (100 mm) Link	Brushed Stainless

Minimum order: 1 each. All Swivel Fittings can be combined for quantity pricing







## **CRL Arch Series Swivel Fittings**



- Available in Four Configurations for Either Surface or Flush Glass Attachments (Sold Separately)
- USE MONOLITHIC TEMPERED GLASS
- Contemporary, High Tech Design
- Brushed Stainless Finish
- For 3/8" to 1/2" (10 to 12 mm) Glass

CRL's Arch Series Swivel Fittings are designed to provide a simple solution to connecting pieces of glass at different angles. The Arch Swivel Fitting gives you the option of selecting either a Surface Mount Glass Attachment Cap or a Flush Mount Glass Attachment Cap (sold separately see page 39SC). These Arch Series Swivel Fittings will accommodate glass thicknesses from 3/8" to 1/2" (10 to 12 mm). The simple design of this fitting makes for a quick and easy installation. All Arch Series Swivel Fittings and Cap Assemblies (not included) come in brushed stainless finish.

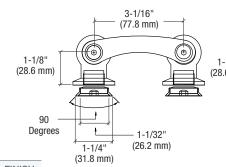


## **CRL Dual Pivot** Glass-to-Glass Arch Series **Swivel Fitting**



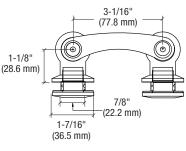






ARCHITECTURAL

RESOURCES



With Flush Mounted Glass Cap Assemblies (Sold Separately See Page 39SC)

*ARCHITECTURAL* 

3-1/16"

RESOURCES

1-1/8"

(28.6 mm)

With Surface Mounted Glass Cap Assemblies (Sold Separately See Page 39SC)

CAT. NO. **FINISH** DESCRIPTION Dual Pivot Glass-to-Glass Swivel Fitting SGF02BGG **Brushed Stainless** 

Minimum order: 1 each. All Swivel Fittings can be combined for quantity pricing

## **CRL Glass** Fin-to-Glass **Arch Series** Swivel Fitting



CAT. NO.

SGF04BGG



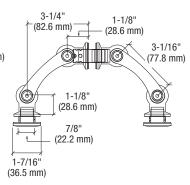


(77.8 mm)1-1/8" (28.6 mm) 1-1/32" (26.2 mm) 1-1/4 (31.8 mm) FINISH

3-1/4

(82.6 mm)

With Flush Mounted Glass Cap Assemblies (Sold Separately See Page 39SC)



With Surface Mounted Glass Cap Assemblies (Sold Separately See Page 39SC)

Minimum order: 1 each. All Swivel Fittings can be combined for quantity pricing.

Glass Fin-to-Glass Swivel Fitting

DESCRIPTION

go to crlaurence.com to search for

swivel-fittings

**43SC** 

**Brushed Stainless** 







**Arch Series Swivel Fitting** 

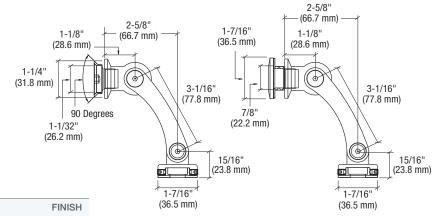


CAT. NO.









**Brushed Stainless** SGF01BGW Dual Pivot Glass-to-Wall/Floor Swivel Fitting

Minimum order: 1 each. All Swivel Fittings can be combined for quantity pricing.

DESCRIPTION

With Flush Mounted Glass Cap Assemblies (Sold Separately See Page 39SC)

With Surface Mounted Glass Cap Assemblies (Sold Separately See Page 39SC)

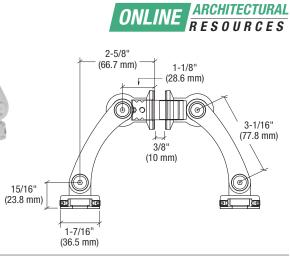
CRL Glass Fin-to-Wall/Floor **Arch Series Swivel Fitting** 





SGF03BGW Glass Fin-to-Wall/Floor Swivel Fitting **Brushed Stainless** 

Minimum order: 1 each. All Swivel Fittings can be combined for quantity pricing.







or enter the Catalog Number for complete product information



## CRL Glass Clamps Transform the Ordinary to Extraordinary

- Fixed Panel Clamps, 90 Degree Clamps, 135 Degree Clamps, and 180 Degree Clamps for 1/4" to 1/2" (6 to 12 mm) Thick Glass
- Up to 24 Available Stock Finishes
- Options Include Wall Mount, Ceiling Mount, Floor Mount, Post Mount, and Glass-to-Glass Mount







CRL offers the largest selection of Glass Clamps, in style, size, and finish, on the market today. When the design calls for a frameless appearance with more glass and less metal, CRL Glass Clamps provide a sturdy, clean looking alternative to U-Channel or other framing. CRL Glass Clamps are available to accommodate from 1/4" to 1/2" (6 to 12 mm) thick panels made of glass, wood, plastic, or any other material you wish to work with. CRL Glass Clamps are also available with radius backs for mounting on 1" (25 mm) to 2" (51 mm) diameter posts.

Typical applications include: Railing, Showcases, Partition Walls, Stereo Cabinets, Kiosks, Signage, Retail Displays, Mall Fronts, and even Furniture. CRL Glass Clamps hold panels in place by either a set screw or repositionable plate, requiring no fabrication of the glass, or a thru-bolt or pin for added support. These require a hole in the panel to receive the Clamp.

The following pages provide you with details to help you choose the right clamp for your next project. For detailed drawings and templates, please visit us online at crlaurence.com/glass-clamps, or call CRL Technical Sales at (800) 421-6144 in the U.S., (877) 421-6144 from Canada, or (323) 588-1281 International. Ask for Ext. 5275. You can also e-mail us at crlaurence.com/support.



Glass Infill Panels for Railings



Retail Displays



Frameless Showers



Commercial Applications-Mall Storefronts



**Custom Showroom Installations** 



**Glass Partitions** 



Glass Shelves



or enter the Catalog Number for complete product information



## **CRL Z-Series Round Type** Radius Base Glass Clamps



#### SPECIFICATIONS:

Glass Thicknesses: Models for 1/4" to 1/2" (6 to 12 mm). Base Design: Radius.

For Use With: 1-1/2" or 2" (38.1 or 50.8 mm) Diameter Round Tubing.

Material: Choice of Zinc Constructed or Stainless Steel. Stainless Steel or Powder Painted Zinc Clamps are recommended for more durability in exterior applications.

#### **Glass Fabrication:**

For 1/4" (6 mm), 5/16" (8 mm), and 3/8" (10 mm) Thick Glass: 1/2" (12 mm) diameter hole required if using provided steel pin for glass support. For 1/2" (12 mm) Thick Glass: 9/16" (14 mm) diameter hole required if using provided steel pin for glass support.

Includes: Rubber Gaskets and Steel Pin (for optional use) with Grommet.



CAT. NO. ZB0LT

Fastener for Use With Metal Posts



CAT. NO. ZLAG Fastener for Use

With Wood Posts



Models for Round Tubing Installations

### For 1/4" (6 mm) and 5/16" (8 mm) Glass





Base View



Front View



Rear View



Side View

CAT. NO. **FINISH** TUBE DIA. BASE METAL Z206BR 2" (50.8 mm) Brass Zinc Casting Z206CH Chrome 2" (50.8 mm) Zinc Casting **Z206SC** Satin Chrome 2" (50.8 mm) Zinc Casting **Z206BN** Brushed Nickel 2" (50.8 mm) Zinc Casting **Z206GP** Gold Plated 2" (50.8 mm) Zinc Casting Z206W White 2" (50.8 mm) Zinc Casting Z306BS **Brushed Stainless** 2" (50.8 mm) Stainless Steel Z306PS Polished Stainless 2" (50.8 mm) Stainless Steel Z15306BS Brushed Stainless 1-1/2" (38.1 mm) Stainless Steel Z15306PS Polished Stainless 1-1/2" (38.1 mm) Stainless Steel Z14RG Replacement Gasket Set for One Clamp

Minimum order: 1 each. All Z-Series Clamps can be combined for quantity pricing.


#### For 3/8" (10 mm) Glass

## **ONLINE**

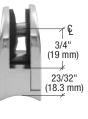












Side View

CAT. NO.	FINISH	TUBE DIA.	BASE METAL
Z210BR	Brass	2" (50.8 mm)	Zinc Casting
Z210CH	Chrome	2" (50.8 mm)	Zinc Casting
Z210SC	Satin Chrome	2" (50.8 mm)	Zinc Casting
Z210BN	Brushed Nickel	2" (50.8 mm)	Zinc Casting
Z210GP	Gold Plated	2" (50.8 mm)	Zinc Casting
Z210W	White	2" (50.8 mm)	Zinc Casting
Z310BS	Brushed Stainless	2" (50.8 mm)	Stainless Steel
Z310PS	Polished Stainless	2" (50.8 mm)	Stainless Steel
Z15310BS	Brushed Stainless	1-1/2" (38.1 mm)	Stainless Steel
Z15310PS	Polished Stainless	1-1/2" (38.1 mm)	Stainless Steel
Z38RG	Replacement Gasket Set for One Clamp		
Minimum order: 1 each. All Z-Series Clamps can be combined for quantity pricing.			

## For 1/2" (12 mm) Glass

## INSTALLATION



(31.2 mm) **Base View** 



Front View







Side View

	CAT. NO.	FINISH	TUBE DIA.	BASE METAL
	Z212BR	Brass	2" (50.8 mm)	Zinc Casting
	Z212CH	Chrome	2" (50.8 mm)	Zinc Casting
	Z212SC	Satin Chrome	2" (50.8 mm)	Zinc Casting
	Z212BN	Brushed Nickel	2" (50.8 mm)	Zinc Casting
)	Z212W	White	2" (50.8 mm)	Zinc Casting
	Z312BS	Brushed Stainless	2" (50.8 mm)	Stainless Steel
	Z312PS	Polished Stainless	2" (50.8 mm)	Stainless Steel
)	Z15312BS	Brushed Stainless	1-1/2" (38.1 mm)	Stainless Steel
	Z15312PS	Polished Stainless	1-1/2" (38.1 mm)	Stainless Steel
	Z12RG	Re	placement Gasket Se	et for One Clamp

Minimum order: 1 each. All Z-Series Clamps can be combined for quantity pricing.

go to crlaurence.com to search for





Rear View

**46SC** 





## **CRL Z-Series Round Type** Flat Base Glass Clamps



#### SPECIFICATIONS:

Glass Thicknesses: Models for 1/4" to 1/2" (6 to 12 mm). Base Design: Flat.

For Use With: Square Tubing or Other Flat Surfaces. Material: Choice of Zinc Constructed or Stainless Steel. Stainless Steel or Powder Painted Zinc Clamps are recommended for more durability in exterior applications.

#### **Glass Fabrication:**

For 1/4" (6 mm), 5/16" (8 mm), and 3/8" (10 mm) Thick Glass: 1/2" (12 mm) diameter hole required if using provided steel pin for glass support.

For 1/2" (12 mm) Thick Glass: 9/16" (14 mm) diameter hole required if using provided steel pin for glass support.

Includes: Rubber Gaskets and Steel Pin (for optional use) with Grommet.



CAT. NO. ZLAG Fastener for Use With Wood Posts



Models for Flat Surface Installations

### For 1/4" (6 mm) and 5/16" (8 mm) Glass



**∤** 15/16"<del>√</del> (23.6 mm) Base View



Front View



Rear View



Side View

RESOURCES

CAT. NO.	FINISH	BASE METAL
Z406BR	Brass	Zinc Casting
Z406CH	Chrome	Zinc Casting
Z406SC	Satin Chrome	Zinc Casting
Z406BN	Brushed Nickel	Zinc Casting
Z406GP	Gold Plated	Zinc Casting
Z406W	White	Zinc Casting
Z506BS	Brushed Stainless	Stainless Steel
Z506PS	Polished Stainless	Stainless Steel
Z14RG	Replacement Gasket Set	for One Clamp

Minimum order: 1 each. All Z-Series Clamps can be combined for quantity pricing.

#### For 3/8" (10 mm) Glass





Base View



Front View



Rear View



Side View

CAT. NO.	FINISH	BASE METAL
Z410BR	Brass	Zinc Casting
Z410CH	Chrome	Zinc Casting
Z410SC	Satin Chrome	Zinc Casting
Z410BN	Brushed Nickel	Zinc Casting
Z410GP	Gold Plated	Zinc Casting
Z410W	White	Zinc Casting
Z510BS	Brushed Stainless	Stainless Steel
Z510PS	Polished Stainless	Stainless Steel
Z38RG	Replacement Gasket S	Set for One Clamp
Minimum order: 1 each. All Z-Series Clamps can be combined for quantity pricing.		

#### For 1/2" (12 mm) Glass

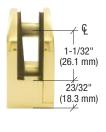
## INSTALLATION RESOURCES



Base View

Front View





Side View

CAT. NO.	FINISH	BASE METAL
Z412BR	Brass	Zinc Casting
Z412CH	Chrome	Zinc Casting
Z412SC	Satin Chrome	Zinc Casting
Z412BN	Brushed Nickel	Zinc Casting
Z412GP	Gold Plated	Zinc Casting
Z412W	White	Zinc Casting
Z512BS	Brushed Stainless	Stainless Steel
Z512PS	Polished Stainless	Stainless Steel
Z12RG	Replacement Gasket Se	t for One Clamp

Minimum order: 1 each. All Z-Series Clamps can be combined for quantity pricing.

go to crlaurence.com to search for



Search

47SC





## **CRL Z-Series Square Type** Radius Base Glass Clamps





CAT. NO.



BASE METAL

For 1/4" (6 mm) and 5/16" (8 mm) Glass





Base View









Z606BR	Brass	Zinc Casting
Z606CH	Chrome	Zinc Casting
Z606SC	Satin Chrome	Zinc Casting
Z606BN	Brushed Nickel	Zinc Casting
Z606GP	Gold Plated	Zinc Casting
Z606W	White	Zinc Casting
Z706BS	Brushed Stainless	Stainless Steel
Z706PS	Polished Stainless	Stainless Steel
Z14SG	Replacement Gasket	Set for One Clamp
840 C		

**FINISH** 

Minimum order: 1 each. All Z-Series Clamps can be combined for quantity pricing.

## For 3/8" (10 mm) Glass

#### INSTALLATION ONLINE RESOURCES

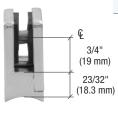
Side View





Front View





Side View

CAT. NO. BASE METAL **FINISH** Zinc Casting **Z610BR** Brass **Z610CH** Chrome Zinc Casting **Z610SC** Satin Chrome Zinc Casting **Z610BN** Brushed Nickel Zinc Casting **Z610GP** Gold Plated Zinc Casting Zinc Casting **Z610W** White Z710BS **Brushed Stainless** Stainless Steel Z710PS Polished Stainless Stainless Steel **Z38SG** Replacement Gasket Set for One Clamp

Minimum order: 1 each. All Z-Series Clamps can be combined for quantity pricing.

## For 1/2" (12 mm) Glass

#### INSTALLATION RESOURCES

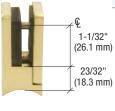


**Base View** 



Front View



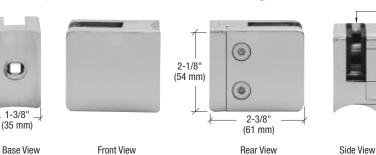



Side View

	CAT. NO.	FINISH	BASE METAL
	Z612BR	Brass	Zinc Casting
	Z612CH	Chrome	Zinc Casting
1)	Z612SC	Satin Chrome	Zinc Casting
٠,	Z612BN	Brushed Nickel	Zinc Casting
	Z612GP	Gold Plated	Zinc Casting
1)	Z612W	White	Zinc Casting
	Z712BS	Brushed Stainless	Stainless Steel
	Z712PS	Polished Stainless	Stainless Steel
	Z12SG	Replacement Gasket Se	t for One Clamp
	Minimum order: 1 eac	h. All Z-Series Clamps can be combined	d for quantity pricing.

## For 3/8" or 1/2" (10 or 12 mm) Glass (Radius Surface Mounting)

#### INSTALLATION RESOURCES





- Repositionable Plate for Use at Right or Left Corner of Glass
- For Use With 2" (50.8 mm) Diameter Round Tubing

CAT. NO.	FINISH	BASE METAL
ZL610CH	Chrome	Zinc Casting
ZL610SC	Satin Chrome	Zinc Casting
ZL610BN	Brushed Nickel	Zinc Casting
<b>ZL610W</b>	White	Zinc Casting
ZL710BS	Brushed Stainless	Stainless Steel
ZL710PS	Polished Stainless	Stainless Steel
ZL38SG	Replacement Gasket	Set for One Clamp

Minimum order: 1 each. All Z-Series Clamps can be combined for quantity pricing

go to crlaurence.com to search for

glass-clamps or enter the Catalog Number for complete product information



**48SC** 





## **CRL Z-Series Square Type** Flat Base Glass Clamps





CAT. NO.

CAT. NO.



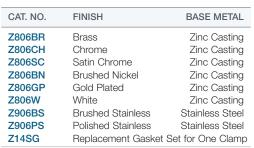
BASE METAL

BASE METAL

For 1/4" (6 mm) and 5/16" (8 mm) Glass







Minimum order: 1 each. All Z-Series Clamps can be combined for quantity pricing.

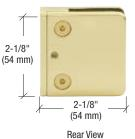
**FINISH** 

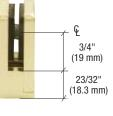
**FINISH** 



Base View







Side View

#### For 3/8" (10 mm) Glass

#### INSTALLATION RESOURCES





Front View





Z810BR Brass Zinc Casting Z810CH Chrome Zinc Casting Z810SC Zinc Casting Satin Chrome **Z810BN** Brushed Nickel Zinc Casting Gold Plated Zinc Casting **Z810GP** Z810W White Zinc Casting Z910BS **Brushed Stainless** Stainless Steel Z910PS Polished Stainless Stainless Steel **Z38SG** Replacement Gasket Set for One Clamp

Minimum order: 1 each. All Z-Series Clamps can be combined for quantity pricing

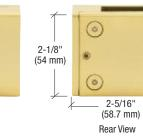
#### For 1/2" (12 mm) Glass

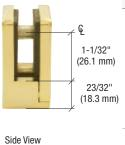
#### INSTALLATION RESOURCES

Side View









Z812BR Brass Zinc Casting Z812CH Chrome Zinc Casting Satin Chrome Z812SC Zinc Casting **Z812BN** Brushed Nickel Zinc Casting Zinc Casting **Z812GP** Gold Plated Z812W White Zinc Casting Z912BS **Brushed Stainless** Stainless Steel Z912PS Polished Stainless Stainless Steel **Z12SG** Replacement Gasket Set for One Clamp

Minimum order: 1 each. All Z-Series Clamps can be combined for quantity pricing.

## For 3/8" or 1/2" (10 or 12 mm) Glass (Flat Surface Mounting)

Front View

Front View

#### INSTALLATION **ONLINE** RESOURCES

#### Repositionable Plate 3/4" (19 mm) 23/32"

(18.3 mm)

Side View

- Repositionable Plate for Use at Right or Left Corner of Glass
- For Use With Square Tubing or Other Flat Surfaces

CAT. NO.	FINISH	BASE METAL
ZL810CH	Chrome	Zinc Casting
ZL810SC	Satin Chrome	Zinc Casting
ZL810BN	Brushed Nickel	Zinc Casting
ZL810W	White	Zinc Casting
ZL910BS	Brushed Stainless	Stainless Steel
ZL910PS	Polished Stainless	Stainless Steel
ZL38SG	Replacement Gasket	Set for One Clamp

Minimum order: 1 each. All Z-Series Clamps can be combined for quantity pricing

go to crlaurence.com to search for

1-3/8"

(35 mm) Base View



Search

2-1/8"

(54 mm)

Rear View

**49SC** 

**TOLL** Phone: (800) 421-6144 Fax: (800) 262-3299 From Anywhere in the U.S. or Canada



2-1/8"

(54 mm)



## **CRL Z-Series Square** Type Glass Clamps for 3/4" (19 mm) Glass



Glass Thickness: 3/4" (19 mm). Base Design: Flat and Radius. For Use With: Square Tubing or Other Flat Surfaces and 2" (50.8 mm) Diameter Round Tubing

Material: 316 Alloy Stainless Steel.

Glass Fabrication:

One 7/8" (22.2 mm) diameter finger notch is required. The included steel pin must be used for 3/4" (19 mm) Glass applications. Includes: Rubber Gaskets for 3/4" (19 mm) Glass and Steel Pin. If using 5/8" (16 mm) Glass, Cat. No. Z58SG Gaskets must be ordered separately.



CAT. NO. ZLAG Fastener for Use With Wood Posts





Models for Flat and Round Surface Installations

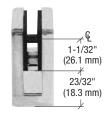
#### For 3/4" (19 mm) Glass (Flat Surface Mounting)



**Base View** 







Side View

## INSTALLATION

- For Use With Square Tubing or Other Flat Surfaces


316 Alloy Stainless Steel

CAT. NO.	FINISH	BASE METAL
Z934BS	Brushed Stainless	Stainless Steel
Z934PS	Polished Stainless	Stainless Steel
Z34SG	Replacement Gasket Set for 3/4"	(19 mm) Glass
Z58SG	Replacement Gasket Set for 5/8"	(16 mm) Glass
Minimum order: 1 each. All Z-Series Clamps can be combined for quantity pricing.		

#### (19 mm) Glass (Radius Surface Mounting) For 3/4"




**Base View** 

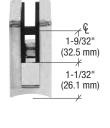




Front View



Rear View



Side View

INSTALLATION

- For Use With 2" (50.8 mm) Diameter Round Tubing

- 316 Alloy Stainless Steel


	CAT. NO.	FINISH	BASE METAL
	Z734BS	Brushed Stainless	Stainless Steel
	Z734PS	Polished Stainless	Stainless Steel
	Z34SG	Replacement Gasket Set for 3/4"	(19 mm) Glass
	Z58SG	Replacement Gasket Set for 5/8"	(16 mm) Glass
-			

Minimum order: 1 each. All Z-Series Clamps can be combined for quantity pricing.

### **CRL** Replacement **Z-Clamp Screws**

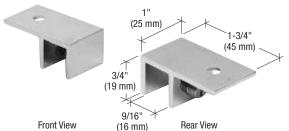
- 8 Screws per Pack





CAT. NO.	FINISH
ZCS5X15BR	Brass
ZCS5X15CH	Chrome
ZCS5X15SS	Stainless Steel
Minimum order: 1 pack.	

## **CRL Ceiling Mount Clamp**



#### - For 5/16" to 1/2" (8 to 12 mm) Thick Glass

Solid Brass Ceiling Mount Clamp will hold glass from 5/16" to 1/2" (8 to 12 mm) thick. Glass is held in place with a nylon tipped set screw. No glass fabrication required. One #10 x 2" (50.8 mm) Flat Head Phillips Screw and Clear Gasket included.

CAT. NO.	FINISH
S0GC01CH	Chrome
S0GC01BR	Brass
S0GC01GP	Gold Plated
S0GC01BN	Brushed Nickel
S0GC01PN	Polished Nickel
S0GC010RB	Oil Rubbed Bronze
S0GC01ABRZ	Antique Bronze
S0GC01BSC	Brushed Satin Chrome
S0GC01SC	Satin Chrome

Minimum order: 1 each. All Glass Clamps can be combined for quantity pricing

go to crlaurence.com to search for

glass-clamps

Search





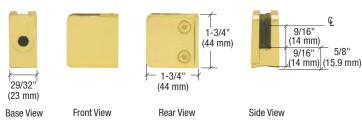
## CRL Z-Series Small Square Glass Clamps - May be Used on Wood or Metal

#### For 1/4" (6 mm) to 5/16" (8 mm) Glass

## Radius or Flat Surfaces

Attachment Hardware: Wood - use Cat. No. ZLAG Lag Bolt Metal - use Cat. Nos. ZB0LT and ZRNUT Bolt and Riv-Nut





CAT. NO.	FINISH	BASE METAL
Z130BR	Brass	Zinc Casting
Z130CH	Chrome	Zinc Casting
Z130SC	Satin Chrome	Zinc Casting
Z130BN	Brushed Nickel	Zinc Casting
Z130GP	Gold Plated	Zinc Casting
Z130W	White	Zinc Casting
Z150PS	Polished Stainless	Stainless Steel
Z150SS	Satin Stainless	Stainless Steel

Minimum order: 1 each. All Z-Series Clamps can be combined for quantity pricing

Glass Fabrication: 1/2" (12 mm) Diameter Hole Required if Using Provided Steel Pin

## CRL Z-Series Large Square Glass Clamps For 3/8" (10 mm) Glass

2-1/8" (14 mm) (54 mm) 7/8" (22 mm) (25 mm) 2-1/81 (54 mm) Front View Rear View Side View

Glass Fabrication: 1/2" (12 mm) Diameter Hole Required if Using Provided Steel Pin

1-3/32'

(27.7 mm)Rase View

#### May be Used on Wood or Metal Radius or Flat Surfaces

Attachment Hardware: Wood - use Cat. No. 12X2PHPSMS Screw Metal - use Cat. Nos. ZB0LT14 and RN1420 Bolt and Riv-Nut

CAT. NO.	FINISH	BASE METAL
Z135BR	Brass	Zinc Casting
Z135CH	Chrome	Zinc Casting
Z135SC	Satin Chrome	Zinc Casting
Z135BN	Brushed Nickel	Zinc Casting
Z135W	White	Zinc Casting
Z155PS	Polished Stainless	Stainless Steel
Z155SS	Satin Stainless	Stainless Steel

Minimum order: 1 each. All Z-Series Clamps can be combined for quantity pricing.

## CRL Z-Series Large Round Glass Clamps - May be Used on Wood or Metal For 1/4" (6 mm) Glass



Glass Fabrication: 1/2" (12 mm) Diameter Hole Required if Using Provided Steel Pin

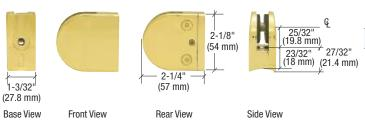
## Radius or Flat Surfaces

Attachment Hardware: Wood - use Cat. No. 12X2PHPSMS Screw Metal - use Cat. Nos. ZB0LT14 and RN1420 Bolt and Riv-Nut

CAT. NO.	FINISH	BASE METAL
Z106BR	Brass	Zinc Casting
Z106CH	Chrome	Zinc Casting
Z106SC	Satin Chrome	Zinc Casting
Z106BN	Brushed Nickel	Zinc Casting
Z106GP	Gold Plated	Zinc Casting
Z106W	White	Zinc Casting

Minimum order: 1 each. All Z-Series Clamps can be combined for quantity pricing

## CRL Z-Series Large Round Glass Clamps -For 3/8" (10 mm) Glass



Search

Glass Fabrication: 1/2" (12 mm) Diameter Hole Required if Using Provided Steel Pin

#### May be Used on Wood or Metal Radius or Flat Surfaces

Attachment Hardware: Wood - use Cat. No. 12X2PHPSMS Screw Metal - use Cat. Nos. ZB0LT14 and RN1420 Bolt and Riv-Nut

CAT. NO.	FINISH	BASE METAL
Z110BR	Brass	Zinc Casting
Z110CH	Chrome	Zinc Casting
Z110SC	Satin Chrome	Zinc Casting
Z110BN	Brushed Nickel	Zinc Casting
Z110GP	Gold Plated	Zinc Casting
Z110W	White	Zinc Casting

Minimum order: 1 each. All Z-Series Clamps can be combined for quantity pricing

go to crlaurence.com to search for glass-clamps



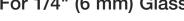


USE MONOLITHIC TEMPERED GLASS

USE MONOLITHIC TEMPERED GLASS

#### CRL Mini Z-Series Round Type Radius Base Glass Clamps

#### For 1/4" (6 mm) Glass






**Base View** 



Front View





Side View

- Fits 1" (25 mm) Diameter Tubing

 No Hole Drilling; Pressure Fit





CAT. NO. SHCS10X34 Fastener for Use With Metal Posts

CAT. NO. FINISH TU	JBE DIA. BASE MET	AL
ZMR06PS Polished Stainless 1"	(25 mm) Stainless St	eel
ZMR06SS Satin Stainless 1"	(25 mm) Stainless St	eel

Minimum order: 1 each. All Z-Series Clamps can be combined for quantity pricing.

## CRL Mini Z-Series Round Type Flat Base Glass Clamps

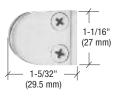
#### For 1/4" (6 mm) Glass



Base View



Front View



Rear View



Side View

- For Mounting to Flat Surfaces

No Hole Drilling: Pressure Fit







CAT. NO.	FINISH	BASE METAL
ZMF06PS	Polished Stainless	Stainless Steel
ZMF06SS	Satin Stainless	Stainless Steel

Minimum order: 1 each. All Z-Series Clamps can be combined for quantity pricing

## CRL Adjustable Flat Base Glass Clamp For 3/16" to 3/8" (5 to 10 mm) Glass













(17.5 mm)

Side View

- For Mounting to Flat Surfaces
- No Hole Drilling; Pressure Fit

CAT. NO.

38AGP





CAT. NO. SHCS10X34 Fastener for Use With Metal Posts

FINISH	BASE METAL
Satin Chrome	Zinc Casting

Minimum order: 1 each. All Z-Series Clamps can be combined for quantity pricing





or enter the Catalog Number for complete product information



**52SC** 



## **CRL Partition Clamps**

- Models for Panel Thicknesses of 1/4", 3/8", or 1/2" (6, 10, or 12 mm)
- Can be Used to Install Vertical **Divider Panels**
- Available in Brushed and Polished 316 Stainless Steel



NEW!

These new versatile Partition Clamps can be used to install vertical panels made from glass, acrylic or wood, as well as, for securing shelving for lightweight objects. Mount to a stub wall for divider panels or to a substrate for shelving, these Clamps are both attractive and strong enough for your project. The support plate provides the necessary stability for almost any application. Includes mounting screws, Nylon Tip Set Screw, "Thru-Bolt", and vinyl gaskets. For our complete line of Partition Hardware, go to crlaurence.com/hospitality.



#### **CRL Partition Clamps** NEW! for 1/4" (6 mm) Panels 9/32" - Ideal for Partition or (7.1 mm) Shelf Installations Designed primarily for decorative partitions and shelving applications for lightweight object. "Thru-Bolt" also included.



CAT. NO.	FINISH
VPC14BS	Brushed 316 Stainless
VPC14PS	Polished 316 Stainless

Minimum order: 1 each. All Glass Clamps can be combined for quantity pricing



CAT. NO. FINISH VPC38BS Brushed 316 Stainless VPC38PS Polished 316 Stainless

Minimum order: 1 each. All Glass Clamps can be combined for quantity pricing.

## **CRL Partition Clamps** for 1/2" (12 mm) Panels

- Perfect for Installing Vertical Divider Panels

Install these attractive Clamps onto a stub wall for use as a room or office divider. Glass, acrylic, or wood panels can be secured by drilling a 3/8" hole in the panel or using the cup point set screw. "Thru-Bolt" also included.

CAT. NO.	FINISH
VPC12BS	Brushed 316 Stainless
VPC12PS	Polished 316 Stainless

Minimum order: 1 each. All Glass Clamps can be combined for quantity pricing.





go to crlaurence.com to search for



Search






## **CRL Set Screw Clamps**

CRL's Set Screw Clamps are available in four different sizes that will provide several options in mounting small glass shelves or panels in glass thicknesses from 3/16" to 5/16" (5 to 8 mm). All of the Clamps in this group can be installed without drilling holes in the glass. It is recommended that these Clamps be attached into wall studs or a wood substrate using CRL Cat. No. 8X112FHPSMS Flat Head Phillips Screw.



#### **CRL Set Screw Clamps for** 3/16" to 1/4" (5 to 6 mm) Glass



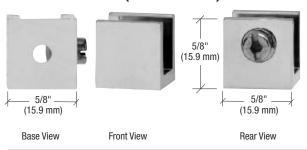


CRL Set Screw Glass Clamps are designed to attach glass without having to drill holes in the panels. These solid brass Clamps can be used for a variety of glass applications. They can be attached to any substrate, and are secured to the glass with plastic tipped set screws. Economically packaged 10 per pack for your convenience.

#### 10 Clamps Per Pack

CAT. NO.	FINISH
EH22	Chrome
EH23	Brushed Nickel
EH24	Brass
Minimum order: 1 pack. All Glass Clamps can be combined for quantity pricing.	

### CRL Set Screw Clamps for 1/4" to 5/16" (6 to 8 mm) Glass





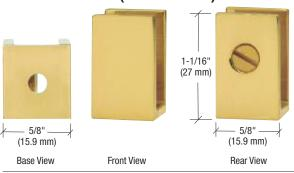
CRL Set Screw Clamps are designed for smaller glass mounting projects. They are an economical way of attaching shelves to walls. These solid brass Clamps can be used for a variety of glass applications. They can be attached to any substrate, and a plastic tipped set screw secures the glass. Sold only in packs of 10.

#### 10 Clamps Per Pack

CAT. NO.	FINISH
EH26	Chrome
EH27	Brushed Nickel
EH28	Brass

Minimum order: 1 pack. All Glass Clamps can be combined for

#### **CRL Single Set Screw Clamps for** 1/4" to 5/16" (6 to 8 mm) Glass






CRL Single Set Screw Glass Clamps are designed for lightweight glass mounting solutions such as erecting small signs, low glass partitions in kiosks, or attaching shelves to walls. These solid brass Clamps can be used for a variety of glass applications. They can be attached to any substrate. The glass is secured by a plastic tipped set screw. One Clamp

#### - 1 Clamp Per Pack

CAT. NO.	FINISH
EH30 EH31 EH32	Chrome Brushed Nickel Brass
Minimum order: 1 pack. All Glass Clamps can be combined for quantity pricing.	

#### **CRL Double Set Screw Clamps for** 1/4" to 5/16" (6 to 8 mm) Glass









CRL Double Set Screw Glass Clamps are designed to mount glass just about anywhere. With double plastic tipped set screws, this solid brass Clamp has the strength to support larger panels. Typical applications include connecting panels for railing systems, office partitions, and display merchandise signage. One Clamp per pack.

#### 1 Clamp Per Pack

CAT. NO.	FINISH
EH34	Chrome
EH35	Brushed Nickel
EH36	Brass
Minimum order: 1 pack. All Glass Clamps can be combined for quantity pricing.	

go to crlaurence.com to search for

glass-clamps

Search






## CRL Face Plate Clamps

From Clamps with narrow profiles to traditional designs, CRL offers Glass Clamps with both removable and fixed face plates to provide flush glazing and ease of panel installation. These solid brass Clamps work with glass thicknesses from 1/4" to 1/2" (6 to 12 mm) using CRL Cat. No. 8X112FHPSMS Flat Head Phillips Screw.



#### CRL Low Profile Face Plate Clamps for 1/4" to 5/16" (6 to 8 mm) Glass




CRL Low Profile Face Plate Glass Clamps are perfect for flush glazing or attaching shelves to walls. The Clamp has a removable face plate secured with two screws. A gasket for 5/16" (8 mm) glass is supplied. For use with 1/4" (6 mm) glass we recommend CRL Cat. No. 820 Tuff-Pak Tape. One Clamp per pack.


#### - 1 Clamp Per Pack

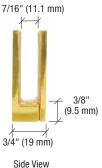
CAT. NO.	FINISH
EH09	Brushed Nickel
EH10	Chrome
EH11	Brass
Minimum order: 1 pack. All Glass quantity pricing.	s Clamps can be combined for

#### CRL Light Glass Face Plate Clamps for 1/4" to 3/8" (6 to 10 mm) Glass










CRL Light Glass Face Plate Clamps are one of our most popular sellers. Universal in design, the Clamp has a removable face plate secured with two screws. Gasket is supplied for 3/8" (10 mm) glass. For use with 1/4" (6 mm) glass we recommend CRL Cat. No. 820 Tuff-Pak Tape. One Clamp per pack.

#### 1 Clamp Per Pack


CAT. NO.	FINISH
EH12	Chrome
EH13	Brushed Nickel
EH14	Brass
Minimum order: 1 pack. quantity pricing.	All Glass Clamps can be combined for

### CRL Heavy Glass Face Plate Clamps for 3/8" to 1/2" (10 to 12 mm) Glass









1 Clamp Per Pack

glazing or attaching shelves to walls, this Clamp has a removable face
plate secured with two screws. A gasket is supplied for 1/2" (12 mm)
glass. For use with 3/8" (10 mm) glass we recommend CRL Cat. No.
820 Tuff-Pak Tape. One Clamp per pack.

CRL Heavy Glass Face Plate Clamps are universal in design and solve many glass mounting problems. One of our most popular sellers for flush

> EH15 Brushed Nickel **EH16** Chrome EH<sub>17</sub> Brass

FINISH

Minimum order: 1 pack. All Glass Clamps can be combined for

#### CRL Fixed Plate Corner Clamps for 1/4" to 3/8" (6 to 10 mm) Glass



Base View









CRL Fixed Plate Corner Glass Clamps are ideal for securing glass at the top or bottom edges of partitions. These blank Corner Clamps have no face plates or set screws; glass is secured with packing. They give a finished look to shelves that are viewed from the front. Gasket is supplied for 3/8" (10 mm) glass. For use with 1/4" (6 mm) glass we recommend CRL Cat. No. 820 Tuff-Pak Tape. One Clamp per pack.

CAT. NO.

#### - 1 Clamp Per Pack

CAT. NO.	FINISH
EH18	Chrome
EH19	Brushed Nickel
EH20	Brass
Minimum order: 1 pack. A	All Glass Clamps can be combined for

go to crlaurence.com to search for



Search

**55SC** 

TOLL Phone: (800) 421-6144 Fax: (800) 262-3299 From Anywhere in the U.S. or Canada

quantity pricing.





## CRL Mall Front Clamps



- A Choice of High Tech, Contemporary Designs for Use With 3/8" to 3/4" (10 to 19 mm) Thick Tempered Glass
- Commonly Used in Malls for Joining Vertical Joints of Glass Wall Panels
- Reduces Panel Deflection
- Custom Finishes Available

Mall Front Clamps join vertical glass wall panels and provide rigidity to reduce flexing when pressure is applied. They can also serve as floating indicators to alert pedestrians of a panel's presence in dimly lit areas. CRL Mall Front Clamps come in polished brass, polished stainless, or brushed stainless finishes, and are designed for use with 3/8" to 1/2" (10 to 12 mm) thick tempered glass.

NOTE: Two models will accommodate up to 3/4" (19 mm) thick tempered glass.






#### CRL 180 Degree Square Clamps

- For 3/8" to 3/4" (10 to 19 mm) Thick Tempered Glass
- Alloy 304 Stainless or C260 Brass

This 2" x 2" (51 x 51 mm) 180 Degree Square Mall Front Clamp attaches with two flat head Phillips screws (included). Suggested minimum gap between tempered glass panels is 7/32" (6 mm).




CAT. NO.	FINISH
MFC18	Polished Stainless
MFC19	Brushed Stainless
MFC20	Polished Brass

Minimum order: 1 each. All Mall Clamps can be combined for quantity pricing.

#### **CRL 180 Degree Round Clamps**

- For 3/8" to 3/4" (10 to 19 mm) Thick Tempered Glass
- Alloy 304 Stainless

This 2" (51 mm) diameter 180 Degree Round Mall Front Clamp attaches with two flat head Phillips screws (included). Suggested minimum gap between tempered glass panels is 7/32" (6 mm).



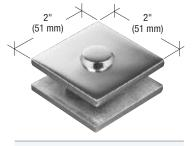
CAT. NO.	FINISH
MFC30	Polished Stainless
MFC31	Brushed Stainless
Minimum order: 1 each	All Mall Clamps can be

Minimum order: 1 each. All Mall Clamps can be combined for quantity pricing.

### CRL 180 Degree Square Clamps

- For 3/8" to 1/2" (10 to 12 mm) Thick Tempered Glass
- Alloy 304 Stainless or C260 Brass

This 2" x 2" (51 x 51 mm) 180 Degree Square Mall Front Clamp attaches with a single beveled nut (included). Suggested minimum gap between tempered glass panels is 7/32" (6 mm).



CAT. NO.	FINISH
MFC10	Polished Stainless
MFC11	Brushed Stainless
MFC12	Polished Brass

Minimum order: 1 each. All Mall Clamps can be combined for quantity pricing.

#### CRL 180 Degree Round Clamps

- For 3/8" to 1/2" (10 to 12 mm) Thick Tempered Glass
- Alloy 304 Stainless or C260 Brass

This 2" (51 mm) diameter 180 Degree Round Mall Front Clamp attaches with a single beveled nut (included). Suggested minimum gap between tempered glass panels is 7/32" (6 mm).



CAT. NO.	FINISH
MFC14	Polished Stainless
MFC15	Brushed Stainless
MFC16	Polished Brass

Minimum order: 1 each. All Mall Clamps can be combined for quantity pricing.

go to crlaurence.com to search for

mall-clamps

Search

56SC





## **CRL Mall Front Clamps**

## ONLINE INSTALLATION RESOURCES

## CRL Wall Mount Square Clamps

- For 3/8" to 1/2" (10 to 12 mm) Thick Tempered Glass
- Alloy 304 Stainless or C260 Brass

CRL Wall Mount Mall Front Clamps join vertical glass wall panels to walls and provide rigidity to reduce flexing when pressure is applied. Supplied with two wood screws for installation.



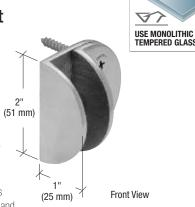
CAT. NO.	FINISH
MFCW10	Polished Stainless
MFCW11	Brushed Stainless
MFCW12	Polished Brass
Minimum order: 1 each	All Mall Clampe can be

combined for quantity pricing.

## CRL Wall Mount Round Clamps

- For 3/8" to 1/2" (10 to 12 mm) Thick Tempered Glass
- Alloy 304 Stainless or C260 Brass

CRL Wall Mount Mall Front Clamps join vertical glass wall panels to walls and provide rigidity to reduce flexing when pressure is applied. Supplied with two wood screws for installation.



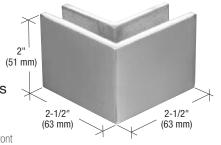
CAT. NO.	FINISH
MFCW14	Polished Stainless
MFCW15	Brushed Stainless
MFCW16	Polished Brass

Minimum order: 1 each. All Mall Clamps can be combined for quantity pricing.

#### **CRL 90 Degree Square Clamps**

- For 3/8" to 1/2" (10 to 12 mm) Thick Tempered Glass
- Alloy 304 Stainless or C260 Brass

This 90 Degree Square Mall Front Clamp installs using our Cat. No. 491012 or AT04012 Clear Very Hi-Bond Tape and Cat. No. RTV408C Neutral Cure Silicone.



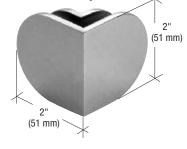
CAT. NO.	FINISH
MFC22	Polished Stainless
MFC23	Brushed Stainless
MFC24	Polished Brass

Minimum order: 1 each. All Mall Clamps can be combined for quantity pricing.

#### **CRL 90 Degree Round Clamps**

- For 3/8" to 1/2" (10 to 12 mm) Thick Tempered Glass
- Alloy 304
   Stainless

This 90 Degree Round Mall Front Clamp installs using our Cat. No. 491012 or AT04012 Clear Very Hi-Bond Tape and Cat. No. RTV408C Neutral Cure Silicone.




CAT. NO.	FINISH
MFC34	Polished Stainless
MFC35	Brushed Stainless

Minimum order: 1 each. All Mall Clamps can be combined for quantity pricing.

#### CRL 135 Degree Square Clamps

- For 3/8" to 1/2" (10 to 12 mm) Thick Tempered Glass
- Alloy 304 Stainless or C260 Brass

This 135 Degree Square Mall Front Clamp installs using our Cat. No. 491012 or AT04012 Clear Very Hi-Bond Tape and Cat. No. RTV408C Neutral Cure Silicone.



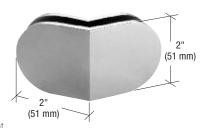
CAT. NO.	FINISH
MFC26	Polished Stainless
MFC27	Brushed Stainless
MFC28	Polished Brass

Minimum order: 1 each. All Mall Clamps can be combined for quantity pricing.

#### CRL 135 Degree Round Clamps

- For 3/8" to 1/2" (10 to 12 mm) Thick Tempered Glass
- Alloy 304
   Stainless

This 135 Degree Round Mall Front Clamp installs using our Cat. No. 491012 or AT04012 Clear Very Hi-Bond Tape and Cat. No. RTV408C Neutral Cure Silicone.



CAT. NO.	FINISH
MFC38	Polished Stainless
MFC39	Brushed Stainless

Minimum order: 1 each. All Mall Clamps can be combined for quantity pricing.

go to crlaurence.com to search for



Search

**57SC** 







## **CRL Mini Mall Front Clamps**





CAT. NO. MC112BN **Brushed Nickel Finish** Solid Brass



CAT. NO. MC112BR Brass Finish Solid Brass



CAT. NO. MC112CH Chrome Finish Solid Brass

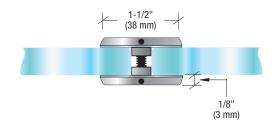


CAT. NO. MC112A Satin Anodized Aluminum




CAT. NO. MC112BL Black Anodized Aluminum

- Perfect for Joining Vertical Interior Panels of Heavy Glass in Malls
- For Use With 3/8" to 1/2" (10 to 12 mm) Thick Tempered Glass
- Custom Finishes Available







CRL Mini Mall Front Clamps are used to join vertical glass panels, making it more difficult to pinch fingers or clothing between the panels. Mini Mall Clamps will work with 3/8" to 1/2" (10 to 12 mm) thick tempered glass, and are easy to install. The round cap is tightened by simply putting a 3/32" drill in the round hole in the beveled edge and turning.

1-1/2" (38 mm) diameter Clamps are available with a solid brass construction in a choice of brushed nickel, brass or chrome finishes, or aluminum construction in a choice of satin anodized or black finishes. Suggested minimum gap between panels is 1/4" (6 mm).

For custom finishes, contact CRL Technical Sales at (800) 421-6144 in the U.S., (877) 421-6144 from Canada, or (323) 588-1281 International, and ask for Ext. 5275. You can also send us an e-mail at crlaurence.com/support.

CAT. NO.	MATERIAL	FINISH
MC112BN MC112BR MC112CH MC112A MC112BL	Solid Brass Solid Brass Solid Brass Aluminum Aluminum	Brushed Nickel Brass Chrome Satin Anodized Black Anodized

Minimum order: 1 each.
All Mall Clamps can be combined for quantity pricing.

## CRL Clear Acrylic Mall Glass Clamps







90 Degrees



CAT. NO. AMC135



3/8" to 1/2"

2-1/2 (64 mm) 1-1/2" (38 mm)



180 Degrees

CAT. NO. AMC180

- For Use With 3/8" to 1/2" (10 to 12 mm) Thick Tempered Glass
- Clear Acrylic Appearance Blends in With the Glass

CRL Clear Acrylic Mall Glass Clamps provide the perfect solution for heavy plate glass panels installed in mall fronts, and can be used for a variety of glass installations. The clear acrylic look blends in with the glass, making them almost invisible. A piece of vinyl tubing protects the glass from the #6-32 screw, and a chrome cap hides the screw after it has been installed.

- Available in Three Styles
- Chrome Caps Hide Screws

CAT. NO.	MATERIAL	STYLE
AMC90	Clear Acrylic	90 Degree Angle
AMC135	Clear Acrylic	135 Degree Angle
AMC180	Clear Acrylic	180 Degree Angle

Minimum order: 1 each All Mall Clamps can be combined for quantity pricing

go to crlaurence.com to search for



**58SC** 



## **CRL CABLE DISPLAY SYSTEMS**









Cable Display Systems provide some of the most versatile, durable, and best looking methods for decoration and interior design. Used in retail, commercial, and residential applications, CRL Cable Display Systems have limitless capabilities and functions.

CRL has Cable Display Systems for 1/4", 5/16", 3/8", and 1/2" (6, 8, 10, and 12 mm) thick glass. The most popular and basic installations for Cable Display Systems are from floor to ceiling, but they can also be used as shelving systems inside showcases and cabinets. Cable Display Systems are also available for ceiling-to-wall, wall-to-wall, and wall-to-floor applications.

The following pages will provide you with photographs of installations and parts to properly install your Cable Display System. Our Technical Sales team can also assist you in the selection of the right system for your project. Contact Technical Sales at (800) 421-6144 in the U.S., (877) 421-6144 from Canada, or (323) 588-1281 International, and ask for Ext. 5275. You can also e-mail us at crlaurence.com/support.

go to crlaurence.com to search for





## **CRL Cable Display System for** 1/4" to 5/16" (6 to 8 mm) Glass

- Frameless Look Highlights Displayed **Objects Without Distractions**
- Wide Variety of Components Allow Limitless Design Choices
- Available in Several Finishes



CRL's Cable Display System is an ideal option for high-tech retail displays or residential interiors. We have all of the components needed to install the Cable Display of your own design into ceilings, floors, wood bases or concrete. Create dramatic effects with 1/4" to 5/16" (6 to 8 mm) glass shelves, or use other materials of equal thickness - it's up to you.

Shelf Brackets are available in either fixed or adjustable positions, providing the flexibility to display merchandise on horizontal surfaces, or signage/graphic arts in a vertical position. Brackets are quickly and easily repositioned so you can change the look and function of the display as often as you like.



CAT. NO. CB92 Fixed Single Shelf Bracket Chrome Finish



CAT. NO. CB96 Fixed Double Shelf Bracket Chrome Finish



**CAT. NO. CB108 Drilled Glass Shelf Bracket** Chrome Finish



CAT. NO. CB74 Ceiling Mount Fitting Chrome Plated Finish



CAT. NO. CB88 Long Round Floor Base Fitting Chrome Finish



CAT. NO. CB100 Adjustable Single Shelf Bracket



Installed Cable Shelf System



CAT. NO. CB84 Short Round Floor Base Fitting Chrome Finish



**CAT. NO. CB116** Cable Turnbuckle Nickel Plated Finish



CAT. NO. CB105

Adjustable Double Shelf Bracket

Nickel Plated Finish

CAT. NO. CB70 Stainless Steel Cable 118" (3 m) Long

CAT. NO. CB72 Stainless Steel Cable 196" (4.9 m) Long



**CAT. NO. CB112** Hanger Pipe Base Fitting Chrome Finish



**CAT. NO. CB118** Cable Loop Securing Clamp Nickel Plated Finish



CAT. NO. CB80 **Fixed Base Floor Fitting** Chrome Finish

Minimum order: 1 each. All Cable System Components can be combined for quantity pricing. NOTE: For additional Cable System selections please reference our web site at crlaurence.com/cable-displays



## **CRL Cable System** for 1/4" to 3/8" (6 to 10 mm) Glass



- Easy to Install and Adjust
- High Quality Components
- Works With 1/4" to 3/8" (6 to 10 mm) Materials

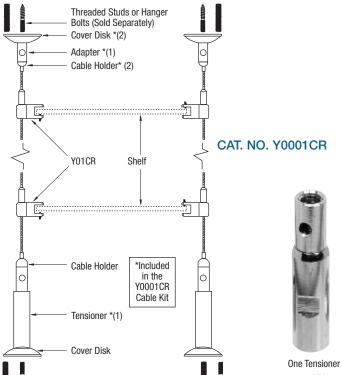
CRL's Cable System and Components for 1/4" to 3/8" (6 to 10 mm) glass offers all the options you will need for ceiling-to-floor suspension, shelving installations, hanging vertical panels, signage or retail displays. This versatile system is easily installed and adjusted. The elegantly designed components are fabricated from brass then are nickel plated, which provides compatibility with other fixtures or amenities in the office, home or retail environment. These CRL Display Systems represent cable technology in its

#### **CRL Ceiling-to-Floor Cable Kit**

- Shelving Cable System That Can Be Quickly and Easily Installed and Reconfigured
- Stainless Steel Cable and Nickel Plated Components

Contains all of the basic cable components between the ceiling and floor or base: One 20 foot (6.1 m) length of Cable, one Tensioner, one Adapter, two Cable Holders, and two Cover Disks. Hanger Bolts or Threaded Studs for ceiling or floor attachment must be ordered separately. Shelf Connectors must also be ordered separately. Minimum order is one each.

#### **How It Works**





Ceiling-to-Floor Cable Installation

Weight Capacity: Four cables, securely and properly anchored to ceiling beams or studs have a maximum weight capacity of 300 pounds (136 kg). Each Single Connector is rated at 20 pounds (9 kg), Double Connectors are rated at 10 pounds (4.5 kg). Due to the diversified variety of applications, weight limitations for the Cable Systems are dependent upon ceiling, wall or substrate anchoring.

#### CRL Y0001CR Cable Kit Contains:



Minimum order: 1 each. All Cable System Components can be combined for quantity pricing. NOTE: For additional Cable System selections go to crlaurence.com/cable-displays

go to crlaurence.com to search for

or enter the Catalog Number for complete product information

cable-displays

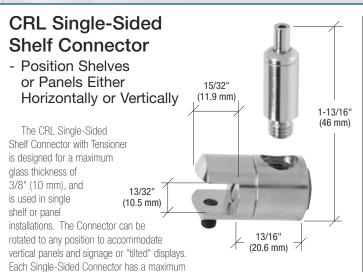
Search

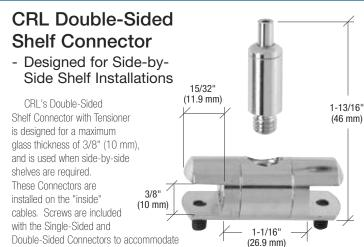
**61SC** 



## CRL CABLE DISPLAY SYSTEMS







#### CAT. NO. Y02CR weight capacity of 10 pounds (4.5 kg).

#### CRL Drill-Thru **Shelf Support**

weight capacity of 20 pounds (9 kg).

- Ideal for Glass or Wood Shelves

The CRL Drill-Thru Shelf Support with Tensioner is designed to be used for 3/8" (10 mm) Glass, and is used in single shelf installations. The Support requires a 1/2" (12.7 mm) drilled hole in the shelf. This Support can also be used with wood shelves using the three holes in the support disk to secure the shelf with wood

screws (not included). Each Drill-Thru Shelf Support has a maximum weight capacity of 20 pounds (9 kg).

7/16" (11.1 mm) 1-9/16" (39.6 mm) 1-3/8" (34.9 mm)

CAT. NO. Y03CR

CAT. NO. Y01CR

#### **CRL Thru-Glass Shelf Holder**

both 1/4" and 3/8" (6 and 10 mm) panels.

Each Double-Sided Connector has a maximum

- Attaches Securely to 3/8" (10 mm) Thick Shelves

CRL's Thru-Glass Shelf Holder is similar to the Drill-Thru Shelf Support in function, however the installation provides an extremely low profile appearance. Designed for 3/8" (10 mm) glass shelving, the Thru-Glass Shelf Holder requires a 7/16" (11 mm) hole in the glass. Each Shelf Holder has a maximum weight capacity of 20 pounds (9 kg).



CAT. NO. Y05CR

#### CRL Acrylic Envelope -**Portrait Format**

- Display Advertisements or Photos
- Quickly Change Photos Without Removing Envelope from Cables
- Install Onto Cables Using Our Cat. No. Y01CR Connector



CRL's Acrylic Portrait Envelope is a convenient and efficient way to display 8-1/2" wide x 11" high (216 x 279 mm) advertisements, notices, menus, or photos using CRL's Y0001CR Ceiling-to-Floor Cable Kit or our Y0002CR Wall-to-Wall Cable Kit. Material displayed in the Envelopes can be quickly changed while still connected to the cables. The Envelopes can also be easily moved up or down on the cables by depressing the tip on the Connector Tensioner. **CAT. NO. CE811** 

#### CRL Acrylic Envelope -Landscape Format

- Perfect for Signage or Advertisements
- Used With Our Y0001CR and Y0002CR Cable Display Kits



CRL's Acrylic Landscape Envelope is a great way to display product brochures or advertisements. Perfect for installation in store windows, the 11" wide x 8-1/2" high (279 x 216 mm) Landscape Envelopes are ideal for retail specials or daily ad sheets. Easy access to the back of the Envelope permits material to be quickly changed without being removed from cables.

CAT. NO. CE118

Minimum order: 1 each. All Cable Display System Components can be combined for quantity pricing.

go to crlaurence.com to search for

Search

**62SC** 

**TOLL** Phone: (800) 421-6144 Fax: (800) 262-3299 From Anywhere in the U.S. or Canada

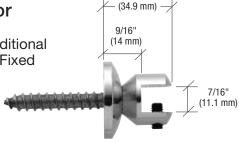


or enter the Catalog Number for complete product information



#### CRL Horizontal Wall Anchor

- Provides Additional Support for Fixed **Shelves** 



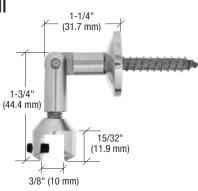
1-3/8"

CRL's Horizontal Wall Anchors are designed to attach and support Cable Display System shelves to a wall or substrate. When Cable System shelving units are designed to have Cables supporting only the front edges of the shelves, the Horizontal Wall Anchor is the ideal component to secure and support the glass shelf against the wall. These matching components should be installed into wall studs for maximum support. The Wall Anchor has a weight capacity of 20 pounds (9 kg). Each package contains one Support, one Cover Disk, and one Dual Threaded Screw.

CAT. NO. Y06CR

## **CRL Vertical Wall** Panel Hanger

- Perfect for Signage or Lightweight **Panels** 

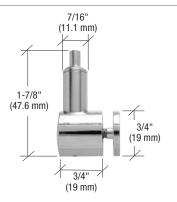


CRL's Vertical Wall Panel Hangers are designed for lightweight 1/4" to 3/8" (6 to 10 mm) signs or panels. Easily installed to vertical walls or substrates, the Panel Hangers can be used individually or in pairs to attractively hang signage, office nameplates or decorative panels. The Panel Hanger has a maximum weight capacity of 20 pounds (9 kg). Each package contains one Support, one Elbow, one Cover Disk, and one Dual Threaded Screw.

CAT. NO. Y07CR

#### **CRL Vertical Panel Connector**

- Hang Vertical Panels Safely and Securely
- Requires Drilled Hole in Glass or Panel



CRL's Vertical Panel Connectors are the ideal product for hanging 1/4" to 3/8" (6 to 10 mm) mirrors or glass panels in an environment where clamping on the edges of the glass is not the most secure method. The Panel Connectors are also the choice when Cables are designed to be installed behind the panel. Glass or panel fabrication requires a minimum 1/4" (6 mm) diameter hole, and can require a 3/8" (10 mm) diameter hole for 3/8" (10 mm) thick tempered glass. Each Panel Connector has a maximum weight capacity of 20 pounds (9 kg) for 1/4" to 5/16" (6 to 8 mm) panels, and 10 pounds (4.5 kg) for 3/8" (10 mm) panels. CAT. NO. Y04CR

### Anchor for 3/8" Cable System Attach Cable Components to

**CRL Concrete** 



Concrete Floor or Wall 1/2" (12 mm) (25.4 mm) 3-3/4" (95.2 mm)

When it becomes necessary to install the CRL 3/8" (10 mm) Cable Display System into a concrete floor or wall, the Concrete Anchor is designed with an M8 thread which will attach to the Cable System Base Fitting. The Concrete Anchor can be easily installed by drilling a 5/16" (7.9 mm) diameter hole 2" (50.8 mm) deep into the concrete. Tapping the top of the Anchor with a hammer will result in securely fastening the Anchor into the concrete.

CAT. NO. Y38CA

#### **CRL Dual Threaded Screw**

- Used for Cable Installation into Wood or

Laminate (50 mm) - Zinc

The CRL M8 x 50 mm Dual Threaded Screw is used when installing the Cable Display System into a wood or laminate base or ceiling support. The threaded portion of the screw is attached to the Cover Disk and Adapter. NOTE: Use Cat. No. 165HBM8 Driver to install.

CAT. NO. Y0010

#### CRL Threaded Stud

- Used for Cable Installation into Metal

- Zinc



The CRL M8 x 40 mm Threaded Stud is used when installing the Cable Display System into metal at the ceiling or base. Half of the Stud is threaded into the ceiling or floor metal support, the other half is attached to the Cover Disk and Adapter.

**CAT. NO. Y0020** 

Minimum order: 1 each. All Cable Display System Components can be combined for quantity pricing.

cable-displays

**63SC** 





## CRL Cable Systems for 3/8" to 1/2" (10 to 12 mm) Glass

- An Ideal System for 1/2" (12 mm) Shelving
- High Quality in Appearance and Material



CRL's Cable System for 1/2" (12 mm) glass is also the ideal system for use with large size 3/8" (10 mm) shelving installations that are too heavy for CRL's Cable Display System for 3/8" Glass. The 4 mm Stainless Steel Cable and Stainless Steel Components are innovative both in design and technology. This system is extremely versatile and can easily be installed for shelving or for hanging vertical panels. Select from a variety of connectors and components, each one unique and functional. For additional information, go to **crlaurence.com/cable-displays** or contact CRL Technical Sales at (800) 421-6144 in the U.S., (877) 421-6144 from Canada, or (323) 588-1281 International, and ask for Ext. 5275. You can also e-mail us at **crlaurence.com/support**.

## CRL Floor-to-Ceiling Cable Kit for 3/8" to 1/2" (10 to 12 mm) Glass

- Designed for Heavy Glass Shelves
- Horizontal and Vertical Applications

CRL's Cable Kit for 3/8" to 1/2" (10 to 12 mm) glass is fabricated from high quality 316 stainless steel. Used either indoors or outdoors, this system offers all the necessary components for any project design. The Kit contains: One 15 foot (4.5 m) length of Stainless Steel Cable with Top Swivel Fitting, one Bottom Anchor and two Cover Disks. Shelf Connectors and attachment hardware must be purchased separately. Minimum order is one each.



Ceiling-to-Floor Cable Installation



## CRL CABLE DISPLAY SYSTEMS

#### **CHOICES** crlaurence.com/cable-displays



Designed for 3/8" to 1/2" (10 to 12 mm) glass single shelf installations, this Stainless Steel Connector can be securely positioned on the 4 mm Cable by tightening the set screw against the Cable. A nylon tipped screw holds the glass firmly in place. The weight capacity for the Horizontal Connector is 35 pounds (15.9 kg)

NOTE: For 3/8" (10 mm) thick glass, you must order Cat. No. YO3S Screw (M6 x 1/2") and replace screw in connector. CAT. NO. Y031CR **CRL Vertical Panel** 1-1/16" (26.9 mm) Connector 9/16" (14.2 mm) - Displays Panel in 15/16" Vertical Position (23.8 mm) 7/16 (11.1 mm)

These Connectors, constructed of 316 stainless steel, are designed to hold 3/8" to 1/2" (10 to 12 mm) panels in a vertical position. The Connectors clamp onto the sides of the panel, and are held in place with nylon tipped set screws. The weight capacity for the Vertical Connector is 35 pounds (15.9 kg).

NOTE: For 3/8" (10 mm) thick glass, you must order Cat. No. YO3S Screw (M6 x 1/2") and replace screw in connector.

CAT. NO. Y032CR

### **CRL Drill-Thru Shelf Support**

- Provides "Frameless" Look







CRL's Drill-Thru Shelf Support for 3/8" to 1/2" (10 to 12 mm) glass shelves is a two-part Stainless Steel Clamp that is attached to the Cable with two socket head screws. The Drill-Thru Support requires a 1/2" (12 mm) diameter hole for the cable. The weight capacity for each Drill-Thru Shelf Support is 175 pounds (79.4 kg).

#### CRL Drill-Thru Connector for Vertical Panels

- Hang Vertical **Panels** Safely and Securely



CRL's Drill-Thru Connectors are the ideal product for hanging 3/8" to 1/2" (10 to 12 mm) glass panels in a high moisture environment where clamping onto the edges of the glass is not the most secure method. The Connector package contains two caps, one for 3/8" (10 mm) and one for 1/2" (12 mm) panels. Drilling 1/2" (12 mm) holes in the glass is required. The weight capacity for each Drill-Thru Connector is 35 pounds (15.9 kg).

CAT. NO. Y034CR

#### CAT. NO. Y033CR

#### CRL Dual Threaded Screw



Used when installing the 1/2" (12 mm) Cable Kit into wood at the ceiling or floor. Half the screw is M6 thread and half is wood thread. The M6 thread portion is connected through the Cover Disks to the cable end fittings. NOTE: Use Cat. No. 165HBM6 Driver to install.

## **CRL Threaded Stud**



Used when installing a 1/2" (12 mm) Cable Kit to metal. The overall length of the Stud is 60 mm. The thread size is M6. Half of the Stud is threaded into the metal ceiling or floor metal support, and the other half connected through the Cover Disks to the cable end fittings.

CAT. NO. Y0320

#### CRL Concrete Anchor





When it becomes necessary to install the 1/2" (12 mm) Cable System into concrete, the Concrete Anchor has an M6 threaded end which attaches through the Cover Disk into the cable end fittings. The Concrete Anchor can be installed by drilling a 1/4" (6 mm) diameter hole 2" (51 mm) deep into the concrete. Tapping the top of the Anchor with a hammer will securely fasten the Anchor into the concrete.

CAT. NO. Y12CA

Minimum order: 1 each. All Cable System Components can be combined for quantity pricing. NOTE: Please refer to CRL web site for other Cable or Rod Display options at crlaurence.com/cable-displays

cable-displays

Search

**65SC** 

**TOLL** Phone: (800) 421-6144 Fax: (800) 262-3299 From Anywhere in the U.S. or Canada



CAT. NO. Y0310



## **CRL Wall Mounted Vertical** Cable System Kit



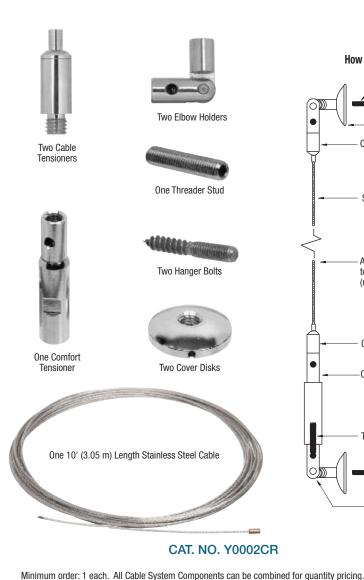
- Elegantly Display Artwork or Signage
- Easily Installed and Adjusted

CRL's Wall Mounted Vertical Cable System for 3/8" (10 mm) glass is designed to display signage, artwork or decorative panels. This Cable System is easily installed and adjusted. It is ideal for use in the office, home or retail environment. The components are fabricated from brass and are nickel plated. Two Wall Mounted Kits are required for mounting panels.


Weight Capacity: Each Wall Mounted Cable System, securely and properly anchored to wall study or substrates, have a maximum weight capacity of 50 lbs. (22.7 kg).

#### CRL Y0002CR Cable Kit Contains:

One 10 foot (3.05 m) length of 1.5 mm Cable, two Hanger Bolts, two Cover Disks, two Elbow Holders, two Cable Tensioners, one Comfort Tensioner, one Threaded Stud. Y01CR and Y02CR Connectors are not included. Minimum order is one each.



**How It Works** Hanger Bolt Cover Disk Cable Tensioner Stainless Steel Cable Attach Y01CR or Y02CR to Cable (not included in Kit) Cable Tensioner Comfort Tensioner Threaded Stud Elbow Holder



Wall Mounted Cable Installation



CAT. NO. Y01CR CRL Single-Sided **Shelf Connector** 

CAT. NO. Y02CR CRL Double-Sided **Shelf Connector** 

NOTE: Single or Double-Sided Connectors must be ordered separately.





## **CRL Wall Mounted Rod** System Shelf Display



- For 1/4" to 5/16" (6 to 8 mm) Tempered Glass
- Adjustable Levels and Positions for Shelves
- Ideal for Office, Retail or Home
- Beautifully Finished Chrome Components

This easy-to-install CRL Wall Mounted Rod System Shelf Display will accommodate three shelves that can be mounted over an office desk or work station, utilized at home in the den, bedroom or kitchen, or as a perfect merchandiser for a retail store display.

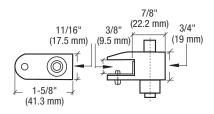
Using customer supplied 1/4" to 5/16" (6 to 8 mm) tempered glass shelves, these versatile, easy-to-install Glass Supports are completely adjustable to any vertical position on the 39" (1.0 m) Rods, and can be rotated 90 degrees so that longer shelves can extend beyond the Upper and Lower Bracket Supports (reference adjacent photo). The distance between the 14-1/4" (362 mm) long Bracket Supports should be spaced to allow for installation into wall studs, which will provide maximum support and stability. The Rod System Shelf Display has a maximum weight capacity of 120 pounds (54 kg). Minimum order quantity is one each.



**CAT. NO. 4800CH** 

#### **CRL One-Way Glass Support** for Installing Extra Shelves

CRL's One-Way Glass Support can be used when additional shelves need to be added to the Cat. No. 4800CH Wall Mounted Rod System Shelf Display. Minimum order quantity is one each.

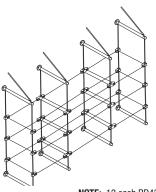




CAT. NO. RD4305CH

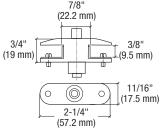
## **CRL Two-Way Glass Support for** Side-by-Side Shelf Installations

CRL's Wall Mounted Rod System Shelf Display is so versatile that two systems, can be installed side-by-side. CRL's Two-Way Glass Supports are required on the four middle rods to allow for connecting adjoining shelves. Minimum order quantity is one each



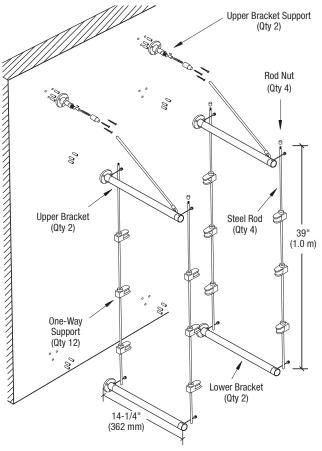
NOTE: 12 each RD4304CH Two-Way Glass Supports are required for this installation.





#### How It Works





Each Cat. No. 4800CH Wall Mounted Shelf System consists of: Two Upper Bracket Supports, Two Upper Brackets, Four Steel Rods, Twelve One-Way Supports, Four Rod Nuts, Two Lower Brackets, One Pack Containing Screws and Anchors.

go to crlaurence.com to search for

rod-displays Search

or enter the Catalog Number for complete product information

**67SC** 





## **CRL Rod Display System** for 3/8" (10 mm) Glass



- Versatile Floor-to-Ceiling Display System
- Satin Chrome Components
- Works With 1/4" to 3/8" (6 to 10 mm) Materials

The Rod Display is an ideal system for use in retail, commercial or residential applications. This easily installed system is stable when installed to ceiling and floor, and can be used as a shelving unit or for vertical panels. Rod Displays are also used to suspend shelving in display cases or cabinets.

CRL's Rod Display System is designed using satin chrome 6 mm Stainless Steel Rods and machined Brass Fittings. The Rods are available in three different lengths. Each Rod section has threaded internal and external ends which enable the Rods to screw together to achieve the designed length.

Weight Capacity: The maximum recommended load for each length of Rod, either individual or screwed together, is 150 pounds (68 kg). Each Rod Support or Connector will hold 25 pounds (11.3 kg).



# USE MONOLITHIC TEMPERED GLASS

How-It-Works





- $\Im$ . Screw top anchor onto threaded bushing. **Important**: All threads for Rod System components are reverse thread. Install first Rod section by carefully screwing it into top anchor.
- Install enough Rods to allow for some waste at the bottom. Measure and cut the last Rod at the top of the attached bottom anchor, as shown.
- Slide the top half of the Anchor onto the Rod, followed by the Spring, Washer, and Collar. Tighten the set screw in the Collar and screw the Bottom Anchor Assembly together. The position of the Collar may need to be adjusted for proper tensioning of the Rod. Hand tools are not required.



#### CRL 6 mm Rods

- Available in Three Lengths
- Satin Chrome Finish

CRL 6 mm Rods are designed to be used individually or together. Each Rod has threaded external and internal ends that screw together to achieve the desired length. The Rods can be cut to the exact height required, and are attached to the ceiling and floor or top and bottom of the showcase using CRL's Rod Anchor Set.



Thread Size: 4 mm

CAT. NO.	LENGTH
062050*	19-1/2" (.5 m)
062100	39" (1 m)
062150	59" (1.5 m)

Minimum order: 1 each. \*062050 has an external thread

#### **CRL Butterfly Wrench**

- For Convenient Height Adjustments on Vertical Supports



Use the convenient Butterfly Wrench for making height adjustments on the Rod for Cat. No. 061912S Vertical Supports. The two protrusions in the wrench fit perfectly into the back of both Rod System Fittings, and makes tightening and loosening an easy process. Minimum order is one each.

**CAT. NO. 061W** 

go to crlaurence.com to search for



Search

**68SC** 





#### **CRL Single Connector**

- Allows Shelves to Be Easily Repositioned
- Can Be Used Horizontally or Vertically

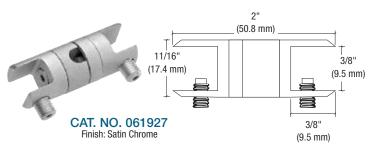
This satin chrome Single Connector is used in single shelf applications. The Connector can be rotated to any angle desired and locked into place with a set screw. The Connector is secured to the Rod using Cat. No. 061W Butterfly Wrench, and has a maximum weight capacity of 25 pounds (11.3 kg). Minimum order is one each.



#### **CRL Double Connector**

- Shelves Can Be Easily Repositioned and Rotated for Horizontal or Vertical Applications

The Double Connector is designed to be used in side-by-side designs. Each side can be independently rotated to the desired angle and locked into place with a set screw. The Double Connector has a maximum weight capacity of 25 pounds (11.3 kg). Minimum order is one each.



#### **CRL Vertical Support**

- Designed to Hold Vertical Panels

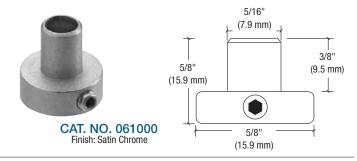
The Vertical Support is the ideal connector for displaying 1/4" to 3/8" (6 to 10 mm) vertical panels. The Support is located to the desired height on the Rod and secured in place using the Cat. No. 061W Butterfly Wrench. The maximum weight capacity is 25 pounds (11.3 kg). CRL's Cat. No. 071963 Cover Cap is available to provide a finished appearance (see below). Minimum order is one each.



#### **CRL Drill-Thru Support**

- Supports Drilled Shelves

CRL's satin chrome Drill-Thru Support is designed to hold shelves in a horizontal fixed position and is used in single shelf applications. The Drill-Thru Support requires a 3/8" (10 mm) drilled hole in the glass, is easily adjusted to the desired height on the Rod, and then locked into place by tightening the set screw in the Support. The maximum recommended weight capacity is 25 pounds (11.3 kg). Minimum order is one each.



#### **CRL Rod Anchor Set**

- Used With CRL 6 mm Rods

CRL's Rod Anchor Set consists of top and bottom fittings that attach to the Rod ends. The satin chrome Anchor Sets do not come with screws or fasteners to attach the Anchors to either the ceiling or floor. The top and bottom fittings have 3/16" (5 mm) diameter holes to accommodate your choice of screws or fasteners. Minimum order is one each.

#### Top Anchor 1-3/8" 3/4" (34.9 mm) 3/4" (19 mm) (19 mm) **Bottom Anchor** CAT. NO. 061210 11/16" 11/16" Finish: Satin Chrome (17.4 mm)(17.4 mm)

#### **CRL** Cover Cap for **Vertical Support**

The Cover Cap is designed to be used with the Vertical Support Connector when it is important to provide a finished appearance. Minimum order is one each.



Finish: Satin Chrome

### **CRL Rod System Set** Screws for 1/4" Panels

Each of the Rod System Connectors come with screws to attach 3/8" (10 mm) panels. If 1/4" (6 mm) panels are intended for use with this system, these Set Screws are long enough to properly clamp the panel in the Connector. Minimum order is one each.



CAT. NO. 072317

go to crlaurence.com to search for



Search

**69SC** 





## **CRL Rod Display System** for 1/4" (6 mm) Glass



- Open Space Concept Display with Beautiful Chrome Finish Components
- Designed for Installation on Credenzas or Display Bases
- Adjustable Levels and Positions for Shelves
- For 1/4" to 5/16" (6 to 8 mm) Thick Materials

Our new Rod Display System makes the most of available cabinet top space because of its built-in design flexibility. This open-space concept display system consists of just five components, so assembly and changes are quick and simple. You can add or remove shelves, change shelf sizes, change the space between shelves, even change the shelf materials because the adjustable shelf supports will hold glass, acrylic or wood from 1/4" to 5/16" (6 mm to 8 mm) thick. It's the perfect display system for retail businesses wanting to make the most out of limited space.

NOTE: Components from this system are not compatible or interchangeable with any other CRL Cable or Rod Display System.

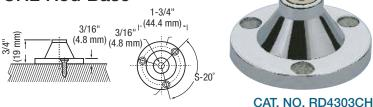
#### COMPONENTS NEEDED FOR ROD DISPLAY SHOWN TO THE RIGHT

CAT. NO.	DESCRIPTION	QUANTITY NEEDED
RD4301CH	Finishing Nut	10
RD4302CH	Stainless Steel Rod	10
RD4303CH	Rod Base	10
RD4304CH	Two-Way Glass Support	10
RD4305CH	One-Way Glass Support	28

Minimum order: 1 each


Rod Display Components are available individually so you can design and construct the Rod Display that best suits your needs. Each is individually packaged to protect its chrome finish. For additional information, contact CRL Technical Sales at (800) 421-6144 in the U.S., (877) 421-6144 from Canada, or (323) 588-1281 International, and ask for Ext. 5275. You can also e-mail us at crlaurence.com/support.

#### **CRL Rod Base**



Zinc alloy Rod Base mounts to a cabinet top with three screws. Threaded to accept RD4302CH Stainless Steel Rods. Minimum order is one each.

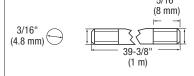
## **CRL One-Way Glass Support**



Zinc alloy One-Way Support for a single shelf from 1/4" to 5/16" thick (6 mm to 8 mm). Shelf is secured by tightening one set screw. Minimum order is one each.



#### **CRL Stainless Steel Rod**

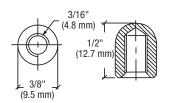


Stainless Steel Rod measures 39-3/8" (1 m), and is threaded to accept RD4303CH Rod Base and RD4301CH Finishing Nut. Minimum order is one each.



CAT. NO. RD4302CH

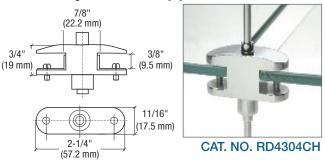
#### **CRL Finishing Nut**





Chrome Plated Brass Finishing Nut is threaded to fit tops of RD4302CH Stainless Steel Rods. Minimum order is one each.

## **Two-Way Glass Support**



Zinc alloy Two-Way Support for adjoining shelves from 1/4" to 5/16" (6 to 8 mm) thick. Each shelf is secured by tightening one set screw.

go to crlaurence.com to search for

rod-displays

Search

**70SC** 





## **CRL Packaged and Custom Showcases**

- Standard 4, 5, and 6 Foot Kit Sizes in Stock and Ready to Ship
- Custom Sizes Built to Your Specifications With a Lead Time of One Week
- Satin Anodized or Custom Color Frames
- Available Assembled or KD. With Glass or Without Glass
- Complete and Concise Installation Instructions

CRL's Aluminum Showcase Frames are available in standard configurations or we can fabricate to your exact specifications. Our Custom Aluminum Frame Showcases are not only the ultimate in terms of design and quality, but they can be fabricated and shipped to you in lead times that are superior to anything the industry can provide.

For additional information visit crlaurence.com/showcases or contact our Technical Sales at (800) 421-6144 in the U.S., (877) 421-6144 from Canada, or (323) 288-1281 International, and ask for Ext. 5275. You can also e-mail us through our web site at criaurence.com/support.

#### What Size and Style Do I Need?

The questions you need to ask are: How much space do I have available? What products are to be displayed? Would sliding doors or hinged doors be best?

#### How Long Will it Take to Assemble the Showcase?

Usually from one to two hours.

#### Are All the Parts and Pieces Identified?

All similar parts are wrapped together and easily identified in the assembly instructions. All extrusions have color coded dots for quick and easy assembly.

#### What Tools Will I Need?

A Phillips screwdriver is all that you will require.

#### What About the Glass?

CRL Provides the following options for Tempered Glass:

- 1. CRL can provide you with Tempered Glass for either Custom or Kit Showcases.
- 2. CRL can provide you with the exact glass sizes for your Custom Showcase as soon as your order is entered.

or enter the Catalog Number for complete product information

3. CRL can install tempered glass in your CRL assembled showcase.













## **CRL Deluxe Packaged Showcase Kits**

NEW!



- Complete Packaged Ready-To-Glaze Frame Comes With Everything But the Glass
- Satin Anodized Frame; Custom Color Frames Also Available, Including Dark Bronze
- Also Available Custom Pre-Glazed (Except Glass Shelves)

CRL Deluxe Packaged Showcase comes with everything you need except the glass. It is packaged with the top and bottom already pre-assembled and connected together with short, temporary uprights for shipping purposes. The regular uprights, legs, standards, brackets, track, and other accessories are secured inside the case to minimize the chance of damage during shipment.

The assembly of the Showcase is very simple. Secure the legs to the base, wrap the glass with vinyl and insert it between the uprights. The Showcase is then secured with eight screws. Attach the H-Bar to the sliding door glass panels and install them on the track. Secure the standards and brackets, install the shelves and top glass, and your Showcase is complete. Recommended tempered glass thickness is 1/4" (6 mm).



#### **Our Deluxe Packaged Showcase Kits Contain:**

- Extruded aluminum, cut-to-size top and bottom frames pre-assembled with all corners, parts, and screws
- · Sliding door track hardware with ball bearing rollers and plastic-lined upper track
- · Glazing vinyl for front and side glass panels
- · Cushioning tape for top glass
- 6" (152 mm) level adjusting legs
- 3/4" (19 mm) flake wood floor panel with white vinyl laminated top
- . Steel standards with 10" and 12" (254 and 305 mm) shelf brackets
- Top and bottom shelf sockets attached

NOTE: Installed locks and lights are optional.



With Everything Inside

CAT. NO.	FINISH	WIDTH	HEIGHT W/LEGS	DEPTH	SHIPPING WEIGHT	SHIPS VIA
C6304A	Satin Anodized	48" (1219 mm)	38" (965 mm)	21" (533 mm)	47 lbs. (21.3 kg)	U.P.S.
C6305A	Satin Anodized	60" (1524 mm)	38" (965 mm)	21" (533 mm)	54 lbs. (24.5 kg)	Common Carrier
C6306A	Satin Anodized	72" (1829 mm)	38" (965 mm)	21" (533 mm)	68 lbs. (30.8 kg)	Common Carrier

Minimum order: 1 each. F.O.B. CRL service centers

or enter the Catalog Number for complete product information



## CRL Custom C4030 Series Showcases





- Custom Fabricated to Your Specifications
- Satin Anodized or Custom Color Frames
- Lead Time is One Week From Date of Order
- Available Assembled or KD, With Glass or Without Glass
- Installation Instructions Provided
- Custom Laminate Showcase Bases Quoted on Request







The CRL C4030 Custom Size Showcase Frame is our most popular, easy to assemble showcase frame. It comes to you knocked-down with all extrusions cut to size. All parts, vinyl, accessories, and assembly instructions are packed in the box. All you need to supply is the glass, legs, standards, and brackets. All frames are supplied with sliding track hardware.

Optional legs, standards, brackets, and locks must be ordered separately. All Custom Showcase Frames are fabricated and shipped from our Los Angeles facility. Be sure of requirements before ordering, as Custom Frames may not be returned for credit.

#### Instructions on How to Order:

Ordering Information: All Custom Showcase Frames are fabricated and shipped from our Los Angeles facility. Be sure of requirements before ordering, as Custom Frames may not be returned for credit.

#### **Specify Finish of Frame**

Satin Anodized or Custom Powder Paint (Provide RAL Number)

#### **Specify Length of Frame**

Overall length of Showcase Frame in inches.

#### **Specify Height of Frame**

Top to bottom height of Showcase Frame in inches only, not including pedestal or legs.

or enter the Catalog Number for complete product information

#### **Specify Depth of Frame**

Front to back depth of Showcase Frame in inches.

#### **Sliding Doors**

All 4030 Series Showcase Frames come with ball bearing sliding door hardware for the rear of the frame. Standard Model Frames are also available with sliding doors on both sides.

#### Standards and Brackets

Must be ordered separately.

#### Locks

Must be ordered separately.

#### **Showcase Legs**

Legs are 6" (152 mm) long, with leveling bases. Must be ordered separately.

**RAI** Color

Chips

#### **Tempered Glass**

Indicate if CRL is to provide tempered glass. Standard equipment includes all extrusions, corners, glazing channel, glazing vinyl, and sliding glass door hardware.

go to crlaurence.com to search for

showcases

Search

**73SC** 





## **CRL Tempered Glass Display Systems**



#### **CRL Tempered Glass** 12-Cube Display



•	6		+	-		
	*	t		-		
0	•		+	-		

CAT. NO.	BASE COLOR
BB1103W	White
BB1103BL	Black

Minimum order: 1 each. Must ship common carrier. Dimensions: 40" (1016 mm) wide x 14" (355 mm) deep x 50" (1270 mm) high.

#### **CRL Tempered Glass Rotating Display**



CAT. NO.	BASE COLOR
BB1101W	White
BB1101BL	Black

Minimum order: 1 each. Must ship common carrier. Dimensions: 30" (762 mm) diameter x 62" (1575 mm) high.

#### **CRL Tempered Glass Double-Sided Display**



CAT. NO.	BASE COLOR
BB1104W	White
BB1104BL	Black

Minimum order: 1 each. Must ship common carrier. Dimensions: 39" (990 mm) wide x 27" (686 mm) deep x 55" (1397 mm) high.









Tempered glass has long been preferred for retail displays due to it strength and practicality. Simply assemble your glass display in the configuration of your choice and you will have an attractive and functional display or storage unit that will give you many years of useful service.

For additional information contact CRL Technical Sales at (800) 421-6144 in the U.S., (877) 421-6144 from Canada, or (323) 588-1281 International and ask for Ext. 5275. You can also e-mail us at crlaurence.com/support.

















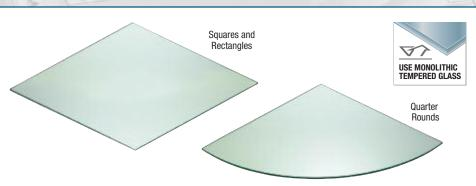






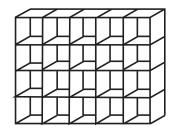
# CRL Tempered Glass for Displays

 3/16" (5 mm) Brite Pencil Edged Panels Available in Convenient Cases of 10 Panels



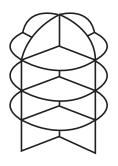
CRL makes designing and building glass cube displays very simple by providing the most popular sizes and shapes of 3/16" (5 mm) Tempered Glass. Squares, rectangles, and quarter-rounds are available to complete just about any glass cube configuration. Choose your Glass Cube Display from any of the suggested styles on these pages, or design your own to fit available space or function. CRL Tempered Glass is available only in easy-to-handle cases of 10 each. Standard size tempered 3/16" (5 mm) shelving is also available on special quote as are custom sizes of tempered glass for custom fixtures.

If you require assistance, contact CRL Technical Sales at (800) 421-6144 in the U.S., (877) 421-6144 from Canada, or (323) 588-1281 International and ask for Ext. 5275. You can e-mail us at **crlaurence.com/support**.

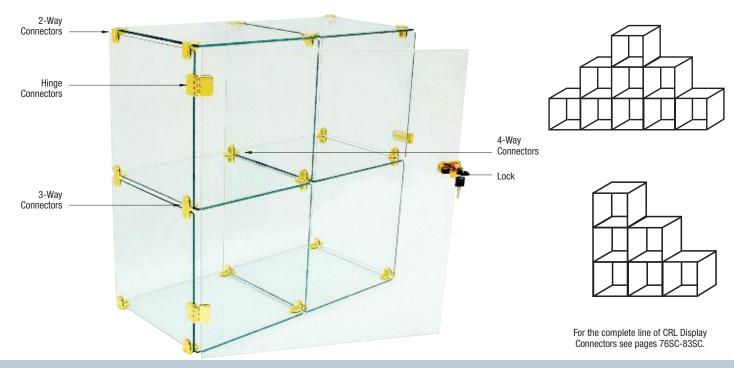


CAT. NO.	PANEL SHAPE	PANEL SIZE	PANELS/CASE
TGR1016	Rectangle	10" x 16" (254 x 406 mm)	10
TGR1216	Rectangle	12" x 16" (305 x 406 mm)	10
TGR1212	Square	12" x 12" (305 x 305 mm)	10
TGR1414	Square	14" x 14" (355 x 355 mm)	10
TGR1616	Square	16" x 16" (406 x 406 mm)	10
TGQ12	Quarter Round	12" (304 mm) Radius	10
TGQ16	Quarter Round	16" (406 mm) Radius	10

Minimum order: 1 case. Sizes can be combined for quantity pricing.



# CRL Tempered Glass Display Assembled With Metal Z-Line or Clear Plastic Connectors



go to crlaurence.com to search for

**displays** Search





### **CRL Clear Plastic Display Connectors**



- Use With 3/16" (5 mm) Tempered Glass to Create an Unlimited Variety of Functional and Decorative Displays
- LISE MONOLITHIC

- Durable and Reusable
- Can Be Assembled and Disassembled as Required

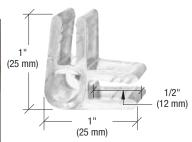
Create beautiful and functional glass display units with CRL Plastic Display Connectors. These 1-1/4" (32 mm) wide clear plastic connectors secure 3/16" (5 mm) tempered glass or mirror in an unlimited variety of configurations, giving you design freedom to arrange and rearrange as you desire.

Clear Plastic Display Connectors are easy to use. They go on simply with a tap of a soft-face mallet over 3/16" (5 mm) glass. Lay out the cut glass panels, start from the base and work up. The full assembly can be up in minutes.

NOTE: For 3/16" (5 mm) tempered glass, see page 75SC.

#### CRL Two-Way 90 Degree **Clear Plastic Display Connectors**



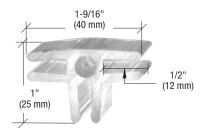


Two-Way 90 Degree Connectors are used for connecting vertical and horizontal corners of displays.

071111101	DECOMM MON
CAT. NO.	DESCRIPTION

Minimum order: 1 each, All Display Connectors

#### CRL Three-Way 90 Degree **Clear Plastic Display Connectors**

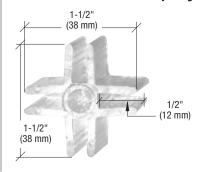


Three-Way 90 Degree Connectors are used for connecting three lites at 90 degree angles.

CAT. NO.	DESCRIPTION
CPDC3	Three-Way

Minimum order: 1 each. All Display Connectors can be combined for quantity pricing

#### CRL Four-Way 90 Degree Clear Plastic Display Connectors

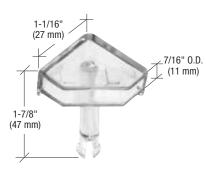


Four-Way 90 Degree Connectors are used for connecting four lites at 90 degree angles on display cubes.

CAT. NO.	DESCRIPTION
CPDC4	Four-Way
Minimum order: 1 e	each All Display Connectors

can be combined for quantity pricing.

#### **CRL 90 Degree Clear Plastic Corner Connector**

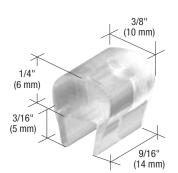


90 Degree Corner Connectors allow you to build enclosed glass cubes with clean lines. The extension pin fits into the other connector's openings. It's a terrific way to create a decorative display

CAT. NO.	DESCRIPTION
CPDC1	Corner Connector
Minimum order:	1 each. All Display Connectors

can be combined for quantity pricing

#### **CRL Clear Plastic Bumpers for** 3/16" (5 mm) Display Glass



Clear Plastic Bumpers press fit on the edges of 3/16" (5 mm) thick tempered glass and provide a cushion for the display tops.

CAT. NO.	DESCRIPTION
CPDB	Bumper
	\ I

Minimum order: 20 each

go to crlaurence.com to search for

glass-connectors

Search





## **CRL Z-Line Display Connectors**

- Diecast Metal for Strength
- Available in Chrome and Brass
- For 1/8" to 3/16" (3 to 5 mm)
   Tempered Glass



CRL Z-Line Display Master Connectors are the most popular method of connecting 3/16" (5 mm) tempered glass for modular display systems. Select any combination of our 7/8" (22 mm) wide diecast zinc alloy Connectors with tempered glass or plastic to create beautiful merchandisers. Use the total combination of Hinges, Hasps, 120 Degree, and Adjustable Connectors. Design possibilities are unlimited since cubes or hexagonals can be combined to create a variety of attractive displays. Chrome or brass finishes are available to match your décor. Plastic securing screws make assembly quick and easy with just a slotted screwdriver.

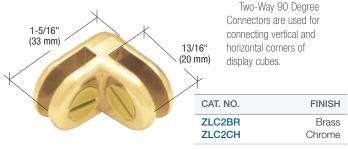
Adjustable Connectors are used in situations where shelving is required to be periodically moved up or down. A long open slot allows this Connector to easily slide the vertical lite up and down.

NOTE: For 3/16" (5 mm) Tempered Glass see page 75SC.

For replacement Securing Screws order Cat. No. CHSCREW to go with chrome finish connectors, or Cat. No. BRSCREW to go with brass finish connectors.



# CRL Two-Way 90 Degree Display Connectors



Minimum order: 1 each. All Z-Line Connectors can be combined for quantity pricing.

# CRL "T" Style Three-Way 90 Degree Display Connectors




Three-Way 90 Degree Connectors are used for connecting three panels at 90 degree angles.

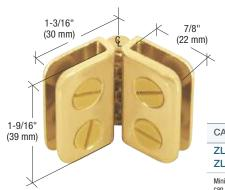
CAT. NO.	FINISH
ZLC3BR	Brass
ZLC3CH	Chrome

Minimum order: 1 each. All Z-Line Connectors can be combined for quantity pricing.

## CRL Four-Way 90 Degree Display Connectors



## CRL Hinge Display Connectors



Hinge Connectors are used for putting hinged doors on display cubes.

CAT. NO.	FINISH
ZLC5BR	Brass
ZLC5CH	Chrome

Minimum order: 1 each. All Z-Line Connectors can be combined for quantity pricing.

go to crlaurence.com to search for



Search

77SC





#### **CRL Z-Line Display Connectors**

## CRL 180 Degree Inline Display Connectors



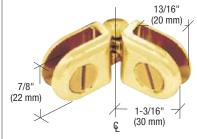
This Connector is used to connect two inline panels. Holds 1/8" to 3/16" (3 to 5 mm) tempered glass.

CAT. NO.	FINISH
ZLC11BR	Brass
ZLC11CH	Chrome
Minimum order: 1 cook	All 7 Line Connectors

Minimum order: 1 each. All Z-Line Connecto can be combined for quantity pricing.

## ONLINE INSTALLATION RESOURCES

#### **CRL Z-Line Mini Hinge**

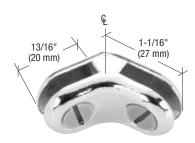


Our Z-Line Mini-Hinge is perfect for smaller display doors. Single plastic securing screws make assembly quick and easy.

CAT. NO.	FINISH
ZLC12BR	Brass
ZLC12CH	Chrome

Minimum order: 1 each. All Z-Line Connectors can be combined for quantity pricing.

## CRL Two-Way 120 Degree Display Connectors



Two Way 120 Degree Connectors are used for connecting vertical and horizontal corners of hexagonals.

CAT. NO.	FINISH
ZLC7CH	Chrome

Minimum order: 1 each. All Z-Line Connectors can be combined for quantity pricing.

#### CRL "Y" Style Three-Way 120 Degree Display Connectors

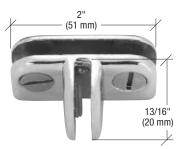


Three Way 120 Degree Connectors are used for connecting three lites at 120 degree angles.

CAT. NO.	FINISH
ZLC8CH	Chrome

Minimum order: 1 each. All Z-Line Connectors can be combined for quantity pricing.

# CRL Three-Way 90 Degree Adjustable Shelf Connectors

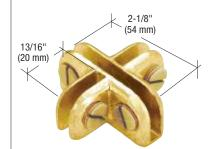


Used for adjustable shelves. Long open slot allows this Connector to slide the vertical panel up and down.

CAT. NO.	FINISH
ZLC9BR	Brass
ZLC9CH	Chrome

Minimum order: 1 each. All Z-Line Connectors can be combined for quantity pricing.

## CRL Four-Way 90 Degree Adjustable Shelf Connectors



Used for adjustable shelves. Long open slot allows this Connector to slide the vertical panel up and down.

CAT. NO.	FINISH
ZLC10BR	Brass
ZLC10CH	Chrome

Minimum order: 1 each. All Z-Line Connectors can be combined for quantity pricing.

## CRL Z-Line Hasp Connectors



Hasp Connectors, when used in conjunction with Cat. No. K3470BN Combination Lock, are the perfect security connectors for display cubes.

CAT. NO.	FINISH
ZLC6BR	Brass
ZLC6CH	Chrome

Minimum order: 1 each. All Z-Line Connectors can be combined for quantity pricing.

#### **CRL Brite Nickel Plated Combination**



This Combination Lock is ideal for securing retail glass display cases, especially when used with our Z-Line Hasp Connectors. Set your own 3-digit combination.

CAT. NO.	FINISH
K3470BN	Brite Nickel

Minimum order: 1 each.

go to crlaurence.com to search for

or enter the Catalog Number for complete product information

glass-connectors

Search

**78SC** 





#### **CRL Anodized Aluminum Glass Connectors**

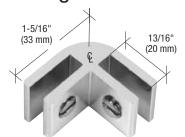
- 7/8" (22 mm) Wide Connectors for 3/16" to 1/4" (5 to 6 mm) Tempered Glass
- Lightweight, Strong, and Durable
- Available in Both Chrome and Gold Finishes

These CRL Anodized Aluminum Glass Connectors are ideally suited for "High Tech" looking modular display systems using 3/16" or 1/4" (5 or 6 mm) glass. Use any combination of our Anodized Aluminum Connectors with tempered glass, plastic, wood, or metal to create beautiful fixture cube merchandisers. The infill panels are secured with nylon tipped screws; no drilling of the glass or other material is required. Design possibilities are unlimited since cubes or hexagonals can be combined to create a variety of attractive displays. Tempered glass is recommended.

**NOTE**: Both finishes have a satin appearance, not a polished finish.



#### CRL Aluminum Two-Way 90 Degree Connectors



Two-Way 90 Degree Connectors are used for connecting vertical and horizontal corners of display cubes.


**USE MONOLITHIC** 

TEMPERED GLASS

CAT. NO.	ANODIZED FINISH
E214A	Chrome
E214GA	Gold

Minimum order: 1 each. All sizes and finishes can be combined for quantity pricing

#### CRL Aluminum "T" Style Three-Way 90 Degree Connectors




Three-Way 90 Degree Connectors are used for connecting three panels at 90 degree angles.

CAT. NO.	ANODIZED FINISH
E314A	Chrome
E314GA	Gold

Minimum order: 1 each. All sizes and finishes can be combined for quantity pricing

#### CRL Aluminum "X" Style Four-Way 90 Degree Connectors




Four-Way 90 Degree Connectors are used for connecting multiple panels in larger display cubes.

CAT. NO.	ANODIZED FINISH
E414A	Chrome
E414GA	Gold

Minimum order: 1 each All sizes and finishes

#### **CRL Aluminum Two-Way** 180 Degree Inline Connectors

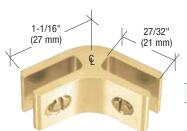


Two-Way 180 Degree Connectors are used to join two inline panels with one another.

CAT. NO.	ANODIZED FINISH
E180A	Chrome
E180GA	Gold

Minimum order: 1 each. All sizes and finishes can be combined for quantity pricing

#### **CRL Aluminum Two-Way** 120 Degree Connectors

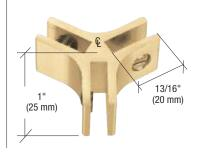


Two-Way 120 Degree Connectors are used for connecting vertical and horizontal corners of hexagonals.

CAT. NO.	ANODIZED FINISH
E220A	Chrome
E220GA	Gold

Minimum order: 1 each. All sizes and finishes can be combined for quantity pricing

#### CRL Aluminum "Y" Style Three-Way 120 Degree Connectors



Three-Way 120 Degree Connectors are used for connecting three panels at 120 degree angles.

CAT. NO.	ANODIZED FINISH
E120A	Chrome
E120GA	Gold

Minimum order: 1 each. All sizes and finishes can be combined for quantity pricing

go to crlaurence.com to search for



Search

**79SC** 

TOLL Phone: (800) 421-6144 Fax: (800) 262-3299 From Anywhere in the U.S. or Canada



or enter the Catalog Number for complete product information



## **CRL Standard Heavy Glass Furniture Connectors**

- Available for 3/8", 1/2", and 3/4" (10, 12, and 19 mm) Tempered Glass in Anodized Chrome or Gold Finishes
- Select From Four Different Styles
- Ideal for Glass Furniture Manufacturers

These CRL Anodized Standard Heavy Glass Connectors for 3/8", 1/2", and 3/4" (10, 12, and 19 mm) glass are the perfect solution for connecting panels on glass tables, display stands, and lamp pedestals. Choose from either anodized chrome or gold finishes, in several different configurations. 1-7/16" (36 mm) wide Connectors have metal set screws with nylon tips to prevent chipping or scratching of the glass. These Connectors give the furniture designer or display builder unlimited flexibility in terms of product variations and the price point for these connectors is extremely attractive. Tempered glass is recommended.

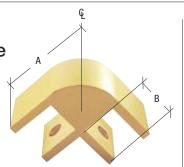
**NOTE**: Both finishes have a satin appearance, not a polished finish.





#### **CRL Standard** Two-Way 90 Degree **Glass Connectors**

Use for connecting two panels together at 90 degree angles. Great for making heavy glass furniture and display cubes.



CAT. NO.	GLASS THICKNESS	A	В	ANODIZED FINISH
E238A	3/8" (10 mm)	1-11/16" (43 mm)	27/32" (21 mm)	Chrome
E238GA	3/8" (10 mm)	1-11/16" (43 mm)	27/32" (21 mm)	Gold
E212A	1/2" (12 mm)	1-7/8" (48 mm)	1" (25 mm)	Chrome
E212GA	1/2" (12 mm)	1-7/8" (48 mm)	1" (25 mm)	Gold
E234GA	3/4" (19 mm)	2-1/4" (57 mm)	1-1/16" (27 mm)	Gold

Minimum order: 1 each. Sizes and finishes can be combined for quantity pricing

CRL Standard "Y" Style Three-Way 120 Degree **Glass Connectors** 

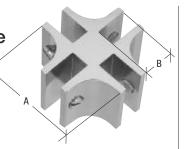
Use for connecting three panels together. Ideal for making heavy glass table pedestals and displays.

CAT. NO.	GLASS THICKNESS	A	В	ANODIZED FINISH
E338A	3/8" (10 mm)	2-1/4" (57 mm)	27/32" (21 mm)	Chrome
E338GA	3/8" (10 mm)	2-1/4" (57 mm)	27/32" (21 mm)	Gold
E312A	1/2" (12 mm)	2-3/4" (70 mm)	1-1/32" (26 mm)	Chrome
E312GA	1/2" (12 mm)	2-3/4" (70 mm)	1-1/32" (26 mm)	Gold
E334GA	3/4" (19 mm)	3-1/2" (89 mm)	1-1/8" (29 mm)	Gold

Minimum order: 1 each. Sizes and finishes can be combined for quantity pricing.

### **CRL Standard** Four-Way 90 Degree **Glass Connectors**

Use for connecting four panels together at 90 degree angles. Great for making heavy glass table top bases and display stands.




CAT. NO.	GLASS THICKNESS	A	В	ANODIZED FINISH
E438A	3/8" (10 mm)	2-5/16" (59 mm)	25/32" (20 mm)	Chrome
E438GA	3/8" (10 mm)	2-5/16" (59 mm)	25/32" (20 mm)	Gold
E412A	1/2" (12 mm)	2-7/8" (73 mm)	31/32" (25 mm)	Chrome
E412GA	1/2" (12 mm)	2-7/8" (73 mm)	31/32" (25 mm)	Gold
E434A	3/4" (19 mm)	3-3/8" (86 mm)	1-1/8" (29 mm)	Chrome
E434GA	3/4" (19 mm)	3-3/8" (86 mm)	1-1/8" (29 mm)	Gold

Minimum order: 1 each. Sizes and finishes can be combined for quantity pricing.

CRL Standard "T" Style Three-Way 90 Degree **Glass Connectors** 

Use for connecting three panels together at 90 degree angles. Ideal for furniture and high tech displays.



CAT. NO.	GLASS THICKNESS	Α	В	ANODIZED FINISH
	,	2-5/8" (67 mm) 2-5/8" (67 mm)	29/32" (23 mm) 29/32" (23 mm)	Chrome Gold

Minimum order: 1 each. Sizes and finishes can be combined for quantity pricing.

go to crlaurence.com to search for



Search

**80SC** 





# CRL Deluxe Heavy Glass Furniture Connectors

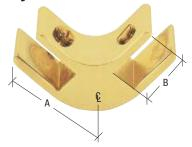
- 1-1/2" (38 mm) Length for Use With 1/2" or 3/4" (12 or 19 mm) Tempered Glass
- Available in Beautifully Finished Chrome or Brass
- Ideal for Manufacturers of Fine Glass Furniture
- Available in Full Length Styles for 1/2" (12 mm) Tempered Glass (See Page 82SC)

These CRL Deluxe Heavy Glass Connectors are available for use with 1/2" or 3/4" (12 or 19 mm) glass. They come in sturdy brass and chrome finishes in different configurations. This line of CRL Deluxe Glass Connectors includes Full Length Connectors, which are designed to give a totally closed end appearance to coffee, sofa, or end tables. The metal screws have nylon tips to prevent chipping or scratching of the glass. Our Connectors give the furniture designer or display builder unlimited flexibility in terms of product variations for a truly elegant appearance. Tempered glass is recommended.



# CRL Deluxe Two-Way 90 Degree Glass Connectors

Use for connecting two panels together at a 90 degree angle. Great for making heavy glass furniture and display cubes.



CHROME CAT. NO.	BRASS CAT. NO.	GLASS THICKNESS	A	В
		,	2-5/8" (67 mm) 2-5/8" (67 mm)	,

Minimum order: 1 each. Sizes and finishes can be combined for quantity pricing.

#### CRL Deluxe "Y" Style Three-Way 120 Degree Glass Connectors


Use for connecting three panels together at 120 degree angles. Ideal for making heavy glass table pedestals and displays.

CHROME CAT. NO.	BRASS CAT. NO.	GLASS THICKNESS	Α	В
		,	3-3/8" (86 mm) 3-1/2" (89 mm)	,

Minimum order: 1 each. Sizes and finishes can be combined for quantity pricing.

#### CRL Deluxe Four-Way 90 Degree Glass Connectors

Use for connecting four panels together at 90 degree angles. Great for making heavy glass table top bases and display stands.

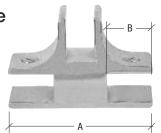


CHROME CAT. NO.	BRASS CAT. NO.	GLASS THICKNESS	Α	В
GFC4901CH	GFC4901BR	1/2" (12 mm)	4-1/4" (108 mm)	1-1/4" (32 mm)
GFC8901CH	GFC8901BR	3/4" (19 mm)	3-15/16" (100 mm	) 1-1/4" (32 mm)

Minimum order: 1 each. Sizes and finishes can be combined for quantity pricing

#### CRL Deluxe "T" Style Three-Way 90 Degree Glass Connectors

Use for connecting three panels together at 90 degree angles. Great for making heavy glass table top bases and display stands.



CHROME CAT. NO.	BRASS CAT. NO.	GLASS THICKNESS	A	В
		1/2" (12 mm) 3/4" (19 mm)	4-1/4" (108 mm) 4" (102 mm)	1-1/4" (32 mm) 1-1/4" (32 mm)

Minimum order: 1 each. Sizes and finishes can be combined for quantity pricing.

go to crlaurence.com to search for



Search

81SC

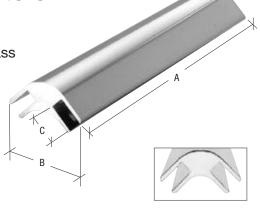




CRL Deluxe Full Length 90 Degree **Heavy Glass Connectors** 

- Four Different Lengths for Use With 1/2" (12 mm) Tempered Glass

Designed for 1/2" (12 mm) tempered glass to give a closed end appearance to coffee, sofa, and end tables. Available in beautifully finished chrome. Ideal for manufacturers of fine glass furniture. For replacement set screws order Cat. No. GFC1CH (Two per pack).



CHROME CAT. NO.	GLASS THICKNESS	A	В	С
GFC2902CH	1/2" (12 mm)	14-3/4" (375 mm)	3-9/16" (90 mm)	1-1/4" (32 mm)
GFC2903CH	1/2" (12 mm)	17-3/4" (451 mm)	3-9/16" (90 mm)	1-1/4" (32 mm)
GFC2904CH	1/2" (12 mm)	23-3/4" (603 mm)	3-9/16" (90 mm)	1-1/4" (32 mm)
GFC2905CH	1/2" (12 mm)	27-3/4" (705 mm)	3-9/16" (90 mm)	1-1/4" (32 mm)

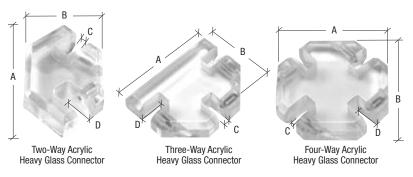




## **CRL Acrylic Heavy Glass Connectors**

- Sizes to Accommodate 3/8" and 1/2" (10 and 12 mm) Tempered Glass
- Highly Polished, Beveled Edge Design Complements Glass Furniture Designs





These CRL Acrylic Heavy Glass Connectors provide a quick and easy way to create beautiful, durable glass table bases. These attractive and functional connectors have built-in set screws, so that installation is as easy as turning a screw.

CRL Heavy Glass Connectors are durable and reusable, and have highly polished beveled edges. They're the first step towards building elegant glass cocktail, lamp, and sofa back tables your customers will treasure for a lifetime. Tempered glass is recommended.



CAT. NO.	STYLE	GLASS THICKNESS	A	В	С	D
HGC238	Two-Way	3/8" (10 mm)	3-1/4" (83 mm)	1-7/8" (48 mm)	13/32" (10 mm)	3/4" (19 mm)
HGC212	Two-Way	1/2" (12 mm)	3-1/2" (89 mm)	1-7/8" (48 mm)	17/32" (14 mm)	7/8" (22 mm)
HGC338	Three-Way	3/8" (10 mm)	3" (76 mm)	2-1/4" (57 mm)	13/32" (10 mm)	3/4" (19 mm)
HGC312	Three-Way	1/2" (12 mm)	3-1/2" (89 mm)	2-1/2" (64 mm)	17/32" (14 mm)	7/8" (22 mm)
HGC438	Four-Way	3/8" (10 mm)	3" (76 mm)	3" (76 mm)	13/32" (10 mm)	3/4" (19 mm)
HGC412	Four-Way	1/2" (12 mm)	3-1/2" (89 mm)	3-1/2" (89 mm)	17/32" (14 mm)	7/8" (22 mm)

Minimum order: 1 each. Sizes can be combined for quantity pricing



#### **CRL Deluxe Glass Corner Connectors**

- For Tempered Glass Up to 3/8" (10 mm) Thick
- Beautiful Chrome Finish
- High Tech Design

These CRL Deluxe Glass Showcase Corner Connectors permit glass panels from thicknesses of 1/8" to 3/8" (3 to 10 mm) to fit tightly together without exterior extrusions. These heavily chromed Showcase Connectors fit on the inside of your showcase or display cabinet, and present a very contemporary look while securely fastening each glass panel together. Very easy to assemble, only a hex nut cap remains on the exterior.

NOTE: Requires 3 mm hex wrench to tighten screws.

Glass Fabrication: 1/4" (6 mm) drilled holes in the glass panels are required for installation. Tempered glass is recommended.





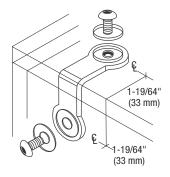
#### **CRL Deluxe Two-Way** Glass Corner Connector

CRL Deluxe Two-Way Corner Connectors are used for connecting vertical and horizontal corners in 'all-glass' showcases.

CAT. NO.	FINISH
3107CH	Chrome

Minimum order: 1 each. All Corner Connectors can be combined for quantity pricing





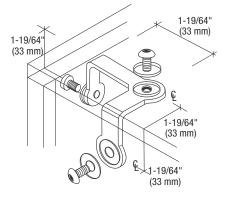
#### **CRL Deluxe Three-Way Glass Corner Connector**

CRL Deluxe Three-Way Corner Connectors are used for connecting three pieces of glass at the corners of 'all-glass' showcases.

CAT. NO.	FINISH
3108CH	Chrome

Minimum order: 1 each. All Corner Connectors can be combined for quantity pricing





#### **CRL Tempered Glass** for Displays

- 3/16" (5 mm) Brite Pencil Edged Panels Available in Convenient Cases of 10 Panels
- Perfect for Use With CRL Glass Connectors

CRL Tempered Glass is available in easy-to-handle cases of 10 each. See page 75SC



**Quarter Rounds** 



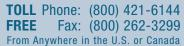
Squares and Rectangles





Search

**83SC** 







## **CRL Clear Heavy Glass Top Vinyl**

- Green Tinted to Blend With Glass

Place this specially designed Top Vinyl on glass or panel uprights to protect and support heavy furniture tops. Its green tint blends with the glass edge to create an inconspicuous cushion. Available in profiles for three thicknesses of glass, and in two types of packaging, 1/2" (12.7 mm) lengths and 100 foot (30.5 m) rolls.

#### 1/2" LONG PIECES

CAT. NO.	GLASS THICKNESS	QTY/BOX
TV38	3/8" (10 mm)	100
TV12	1/2" (12 mm)	100
TV34	3/4" (19 mm)	100

Minimum order: 100 each. Sizes can be combined for quantity pricing.

#### 100 FOOT ROLLS

CAT. NO.	GLASS THICKNESS	ROLL LENGTH
TV38C	3/8" (10 mm)	100' (30.5 m)
TV12C	1/2" (12 mm)	100' (30.5 m)
TV34C	3/4" (19 mm)	100' (30.5 m)

Minimum order: 1 roll. Sizes can be combined for quantity pricing.



CAT. NO. TV38 3/8" (10 mm) Glass



CAT. NO. TV12

1/2" (12 mm)

Glass



CAT. NO. TV34 3/4" (19 mm)










# CRL Clear Plastic Bumper for Display Glass

- Press Fit on the Edge of 3/16" (5 mm) Tempered Glass
- Protects Against Scratching

Specifically designed for use on retail displays using 3/16" (5 mm) thick tempered glass. They press fit on the edge of the glass and provide a cushion for glass or other materials which are used as tops and placed on the display. They keep the top material from sliding as well as protect both the edges and top from scratching and chipping. Bumpers measure 1/2" (12.7 mm) long x 3/8" (9.5 mm) wide.





CAT. NO.	DESCRIPTION
CPDB	Clear Plastic Bumper

Minimum order: 20 each. Must be ordered in increments of 20

## **CRL Cushy Corners**

- Decorative Protection for Glass Table Tops
- Can Be Used on 1/4" to 3/4" (6 to 19 mm) Thick Glass
- Removable and Reusable

These CRL Cushy Corners offer protection against bumps and bruises from sharp corners of glass table tops, desk tops, and cabinet corners. The soft cushioned styles of Cushy Corners come in four designs (Shell, Southwest, Contempo, and Floral) in packages of four. These decorative corners are especially helpful in homes with toddlers, and will not damage furniture surfaces. Easy to apply with concealed adhesive transfer strips and can be easily removed for cleaning. Transparent light blue tint.

CAT. NO.	DESCRIPTION	QTY/PKG
C6050	Shell Pattern	4
C6060	Floral Pattern	4
C6070	Southwest Pattern	4
C6080	Contempo Pattern	4

Minimum order: 1 package. Patterns can be combined for quantity pricing



Shell Pattern









Floral Pattern

Southwest Pattern

Contempo Pattern


**NOTE**: For 1/4" to 1/2" (6 to 12 mm) glass, use one Cushy Corner on the top. For 3/4" (19 mm) glass, "sandwich" the glass with one Cushy Corner on the top and one on the bottom of the corner.





# CRL Shelf Hardware and Tempered Glass Shelves

- 1/4" and 3/8" (6 and 10 mm) Thick Tempered Glass Shelves for Use With CRL Shelf Brackets in Over 300 Possible Combinations
- Conveniently Packed for UPS Shipment



For your convenience, CRL offers pre-packaged Tempered Glass Shelves in eight different sizes. You can stock and display a variety of CRL Shelf Brackets and Tempered Glass that will allow your customer to "mix and match" hardware and glass to create that perfect look. See pages 88SC-95SC for our selection of Shelf Hardware.

For more information, contact CRL Technical Sales at (800) 421-6144 in the U.S., (877) 421-6144 from Canada, or (323) 588-1281 International. Ask for Ext. 5275. You can send us an e-mail at **crlaurence.com/support**.

## These Shelf Hardware and Tempered Glass Combinations are Just a Few of the Possibilities











### **CRL Tempered Glass Shelves**

- Nine Sizes and Shapes Packaged for UPS Shipment
- Available in 1/4" and 3/8" (6 and 10 mm) Thicknesses
- Each Shelf is Individually Packed Inside a Master Case





CRL offers the convenience of pre-packaged Tempered Glass Shelves that you can display in your showroom and have available for your customers. These Glass Shelves will allow your customer to "mix and match" different types of Shelf Bracket Hardware with different shapes, sizes, and thicknesses of glass to create that perfect shelf for their homes.

CRL Tempered Glass Shelves are beautifully fabricated with highly polished flat edges. You can choose from 1/4" or 3/8" (6 or 10 mm) thicknesses in an assortment of shapes. Match them to our Shelf Bracket Hardware for over 300 different design combinations. Each Shelf is individually packed within the master case, allowing you to sell them individually to your customers, or carry them safely to the job site. NOTE: Only full cases can be ordered; individual shelves cannot be shipped.





CAT. NO. 14TGR518 5" x 18" Rectangle 1/4" Thickness





**CAT. NO. 38TGQ12** 12" Quarter Round 3/8" Thickness



**CAT. NO. 14TGH518** 5" x 18" Half Round 1/4" Thickness



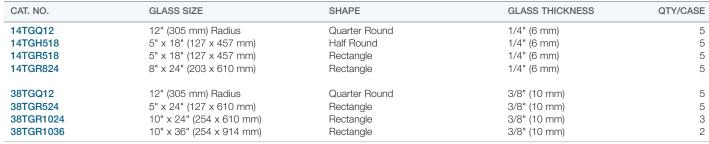
CAT. NO. 38TGR524 5" x 24" Rectangle 3/8" Thickness



CAT. NO. 38TGR1036 10" x 36" Rectangle 3/8" Thickness

<u> </u>
CAT. NO. 38TGR1024

10" x 24" Rectangle 3/8" Thickness



Minimum order: 1 full case. Shapes and sizes can be combined for quantity pricing. F.O.B. CRL service centers.



**CRL Aluminum Shelf Brackets** Page 88SC



CRL Adjustable Shelf Brackets Page 89SC



**CRL Shower Interior Shelf Brackets** Page 90SC



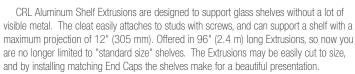
CRL No-Drill Shelf Clamps Page 91SC





### **CRL Aluminum Shelving Extrusions for Glass**

- For 1/4" and 3/8" (6 and 10 mm) Thick Tempered Glass
- Available in Four Lengths and Finishes
- Easy to Install



Available for both 1/4" and 3/8" (6 and 10 mm) thick glass, the Extrusions come in the following finishes: brite anodized, brite gold anodized, brushed nickel, and white. 18", 24", and 36" (457, 610, and 914 mm) long Shelf Kits come with one pair of matching plastic End Caps. All lengths come with Silicone Strips to cushion the glass.





LISE MONOLITHIC









Anodized Anodized

Nickel

#### 18" (457 MM) SHELF KITS

1/4" (6 MM) GLASS		3/8" (10 MM) GLASS
CAT. NO.	FINISH	CAT. NO.
SE1418BA	Brite Anodized	SE3818BA
SE1418BGA	Brite Gold Anodized	SE3818BGA
SE1418BN	Brushed Nickel	SE3818BN
SE1418W	White	SE3818W

Minimum order: 1 each. Sizes and finishes can be combined for quantity pricing

#### 36" (914 MM) SHELF KITS

1/4" (6 MM) GLASS CAT. NO. FINISH	3/8" (10 MM) GLASS CAT. NO.
SE1436BA Brite Anodized	SE3836BA
SE1436BGA Brite Gold Anodized	SE3836BGA
SE1436BN Brushed Nickel	SE3836BN
SE1436W White	SE3836W

Minimum order: 1 each. Sizes and finishes can be combined for quantity pricing

#### 24" (610 MM) SHELF KITS

1/4" (6 MM) GLASS		3/8" (10 MM) GLASS
	FINIOLI	
CAT. NO.	FINISH	CAT. NO.
SE1424BA	Brite Anodized	SE3824BA
SE1424BGA	Brite Gold Anodized	SE3824BGA
SE1424BN	Brushed Nickel	SE3824BN
SE1424W	White	SE3824W

Minimum order: 1 each. Sizes and finishes can be combined for quantity pricing.

#### 96" (2.4 M) EXTRUSIONS ONLY

1/4" (6 MM) GLASS	EINIGH	3/8" (10 MM) GLASS
CAT. NO.	FINISH	CAT. NO.
SE1496BA	Brite Anodized	SE3896BA
SE1496BGA	Brite Gold Anodized	SE3896BGA
SE1496BN	Brushed Nickel	SE3896BN
SE1496W	White	SE3896W

Minimum order: 1 each. 96" Long Extrusions do not come with End Caps, which must be ordered separately (see below).

## **CRL End Caps for Aluminum Shelving Extrusions**

- Cover Exposed Edges of Our Aluminum Shelving Extrusions
- Formed and Shaped to Fit, Ready to Install

CRL End Caps for Aluminum Shelving Extrusions protect the exposed edge and provide a beautiful finished product. Available for both sizes of Aluminum Shelving Extrusions, End Caps are made of injection molded plastic, and easily install with Cat. No. RTV408C Clear Silicone. One pair per package.





1/4" End Cap in

Brite Gold Anodized



3/8" End Cap in

Brushed Nickel



3/8" End Cap in White



1/4" (6 MM)		3/8" (10 MM)
GLASS	FINISH	GLASS
CAT. NO.	TO MATCH	CAT. NO.
END14BA	Brite Anodized	END38BA
END14BGA	Brite Gold Anodized	END38BGA
END14BN	Brushed Nickel	END38BN
END14W	White	END38W

Minimum order: 1 pair. Finishes can be combined for quantity pricing

go to crlaurence.com to search for



Brite Anodized

Search





## **CRL Aluminum Shelf Clips**

- Three Beautiful Finishes for 3/8" to 1/2" (10 to 12 mm) and 5/8" to 3/4" (16 to 19 mm) Thick Shelves

- Easily Installed

- Will Support Shelves

Up to12" (305 mm) Deep

- Holds Up to 80 Pounds (36 kg)

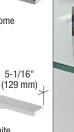


3-1/8"

(79 mm)









These CRL Aluminum Shelf Clips can be installed anywhere storage is
needed. The black, chrome, and white powder coated colors will go with any
décor, and can be used in any environment including retail display, kitchen,
bath, office, laundry room or garage. These Clips will accommodate glass or
wood shelves up to 1/2" or 3/4" (12 or 19 mm) thick. The design of the clip
provides support on the top edge and underneath, and will hold up to 80
pounds (36 kg) per pair. Each pack contains two Clips, mounting tape, spacer
tabs, screws, and installation instructions.



CAT. NO.	FINISH	SHELF THICKNESS	QTY/PKG
SC5CH	Chrome	3/8" to 1/2" (10 to 12 mm)	2
SC5BL	Black	3/8" to 1/2" (10 to 12 mm)	2
SC5W	White	3/8" to 1/2" (10 to 12 mm)	2
SC75CH	Chrome	5/8" to 3/4" (16 to 19 mm)	2
SC75BL	Black	5/8" to 3/4" (16 to 19 mm)	2
SC75W	White	5/8" to 3/4" (16 to 19 mm)	2

Minimum order: 1 pack. All Brackets can be combined for quantity pricing.

## **CRL Designer Aluminum Shelf Brackets**

- Ornate Curved Design
- Will Support Shelves Up to 12" (305 mm) Deep
- Holds Up to 80 Pounds (36 kg)

These CRL Designer Aluminum Shelf Brackets may be installed anywhere a classy shelf is desired. The black, chrome, and white powder coated colors will go with any décor, and can be used in any environment including retail display, kitchen, bath, or office. These Designer Brackets will accommodate glass or wood shelves up to 1/2" or 3/4" (12 or 19 mm) thick. The design of the Bracket provides support on the top edge and underneath, and will hold up to 80 pounds (36 kg). Each pack contains two Brackets, mounting tape. spacer tabs, screws, and installation instructions.









CAT. NO.	FINISH	SHELF THICKNESS	QTY/PKG
CC5CH	Chrome	3/8" to 1/2" (10 to 12 mm)	2
CC5BL	Black	3/8" to 1/2" (10 to 12 mm)	2
CC5W	White	3/8" to 1/2" (10 to 12 mm)	2
CC75CH	Chrome	5/8" to 3/4" (16 to 19 mm)	2
CC75BL	Black	5/8" to 3/4" (16 to 19 mm)	2
CC75W	White	5/8" to 3/4" (16 to 19 mm)	2

Minimum order: 1 pack. All Brackets can be combined for quantity pricing.

## **CRL Aluminum Display Shelf Brackets**

- Two Finishes for 3/16" to 1/4" (5 to 6 mm) Thick Shelves
- No Drilling of Glass Required
- Mount Display Shelves Efficiently and Economically



This CRL Anodized Aluminum Display Bracket is ideally suited for installing display shelves using 3/16" or 1/4" (5 or 6 mm) thick glass. The shelf is secured to the bracket with a single nylon tipped screw; no drilling of the glass is required. It is recommended that the Brackets be installed into wall studs to provide maximum support. These Brackets are intended for lightweight display items. The maximum shelf protrusion from the wall should not exceed 8" (203 mm).



Chrome Anodized



Gold Anodized

CAT. NO.	FINISH	SHELF THICKNESS	QTY/PKG
E106A	Chrome Anodized	3/16" to 1/4" (5 to 6 mm)	1
E106GA	Gold Anodized	3/16" to 1/4" (5 to 6 mm)	1

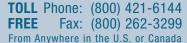
Minimum order: 1 pack. All Brackets can be combined for quantity pricing







**88SC** 





or enter the Catalog Number for complete product information



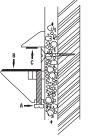
## **CRL** Adjustable **Shelf Brackets**

- For Glass or Wood Shelves 1/8" to 15/16" (3 to 24 mm) Thick
- Will Support Shelves Up to 12" (305 mm) Deep

CRL Regular Size Adjustable Shelf Brackets are designed to work with 1/8" to 15/16" (3 to 24 mm) thick glass or wood shelves up to 10" (254 mm) deep. Heavy-Duty Adjustable Shelf Brackets work with 1/2" to 15/16" (12 to 24 mm) thick glass or wood shelves up to 12" (305 mm) deep.


The Brackets are secured with one screw (included) to the substrate. An adjustment screw is also included to accommodate various shelf glass thicknesses. Maximum recommended weight per pair of DL631 Brackets when correctly installed is 44 pounds (20 kg). Maximum recommended weight per pair of DL661 Brackets correctly installed is 50 pounds (23 kg).





A = Adjustment Screw

- B = Plastic Cap
- C = Foam Cushion



REGULAR	HEAVY-DUTY	
CAT. NO.	CAT. NO.	FINISH
DL631CH	DL661CH	Chrome
DL631BR	DL661BR	Brass
DL6310RB	DL6610RB	Oil Rubbed Bronze
DL631BL	DL661BL	Black
DL631BN	DL661BN	Brushed Nickel
DL631SC	DL661SC	Satin Chrome
DL631W	DL661W	White

Minimum order: DL631 Series 1 pair DL661 Series 1 each

#### Regular







**Bottom View** 









**Bottom View** 

## **CRL Shelf Rods and Supports**

- Create Beautiful and Safe Glass Shelves
- Available in Our Three Most Popular Finishes

Designed for use with 1/4" to 3/8" (6 to 10 mm) thick tempered glass, CRL's Shelf Rods and Supports are used to create beautiful glass shelves with an extra safety factor. The 24" or 36" (610 or 914 mm) long hollow Rods can be used as is, or cut-to-size. The attractively designed Supports can be attached to the shelf wherever required to create a truly unique look. Set screws hold them tight to the glass. The Rods come in packs of six each, the Supports are sold individually.





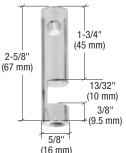
LEFT HAND ROD SUPPORT

CAT. NO.

RDB1CH

RDB1BR

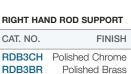
RDB1BN



2-5/8" (67 mm)	1-3/4" (45 mm)
	13/32"
	(10 mm)
	3/8"
	(9.5 mm)
	5/8" 1
	(16 mm)


CENTER ROD SUPPORT		
CAT. NO.	FINISH	
RDB2CH	Polished Chrome	
RDB2BR	Polished Brass	
RDR2RN	Brushed Nickel	





**Brushed Nickel** 

RDB3BN



24" (610 MM) ROD		36" (914 MM) ROD	
CAT. NO.	FINISH	CAT. NO.	FINISH
	Polished Chrome	RD36CH	Polished Chrome
RD24BR	Polished Brass	RD36BR	Polished Brass
RD24BN	Brushed Nickel	RD36BN	Brushed Nickel

Minimum order: 1 pack of six. Sizes and finishes can be combined for quantity pricing.

go to crlaurence.com to search for



Search

**TOLL** Phone: (800) 421-6144 **89SC** 

Fax: (800) 262-3299 From Anywhere in the U.S. or Canada



**FINISH** 

Minimum order: 1 each. All Rod Supports can be combined for quantity pricing

Polished Chrome

Polished Brass

Brushed Nickel



### **CRL Thru-Glass Shelf Clamps**

- For 1/4" to 3/8" (6 to 10 mm) Thick Tempered Glass
- Available in Three Styles and Six Popular Finishes
- Requires 1/2" (12 mm) Holes in Glass





USE MONOLITHIC TEMPERED GLASS

CRL Solid Brass Thru-glass Shelf Clamps can be used to secure lightweight articles, such as shampoo bottles. Clamps require 1/2" (12 mm) holes in the glass. Nylon tip brass set screws are used to support the glass. Maximum 5" glass protrusion from the mounting surface is recommended. Clamps will hold 1/4" to 3/8" (6 to 10 mm) thick tempered glass.

CAT. NO.	FINISH	CAT. NO.	FINISH	CAT. NO.	FINISH
FA80CH	Chrome	FA81CH	Chrome	FA82CH	Chrome
FA80BR	Brass	FA81BR	Brass	FA82BR	Brass
FA80BN	Brushed Nickel	FA81BN	Brushed Nickel	FA82BN	Brushed Nickel
FA800RB	Oil Rubbed Bronze	FA810RB	Oil Rubbed Bronze	FA820RB	Oil Rubbed Bronze
FA80PN	Polished Nickel	FA81PN	Polished Nickel	FA82PN	Polished NIckel
FA80SC	Satin Chrome	FA81SC	Satin Chrome	FA82SC	Satin Chrome

Minimum order: 1 each. All Clamps can be combined for quantity pricing.







CAT. NO. FA80 Size: 1-1/8" (28.6 mm) Wide x 1" (25.4 mm) Deep

CAT. NO. FA82 Size: 1-15/16" (49.2 mm) Wide x 1" (25.4 mm) Deep



## **CRL Solid Brass Shelf Clamps**

- For 1/4" to 3/8" (6 to 10 mm) Thick Tempered Glass
- No Glass Fabrication Required
- Available In Three Styles and Up to Nine Finishes

CRL Solid Brass Shelf Clamps can be used to secure a shelf for lightweight articles. Clamps should be secured to wall with screws (not included) in studs, or with Molly-type anchors. Nylon tip brass set screws secure the glass. Maximum 5" (127 mm) glass protrusion from wall is recommended. Clamps will hold 1/4" to 3/8" (6 to 10 mm) tempered glass, with no glass fabrication required.

CAT. NO.	FINISH
FA10CH	Chrome
FA10BR	Brass
FA10BC0	Brushed Copper
FA10BN	Brushed Nickel
FA100RB	Oil Rubbed Bronze
FA10PN	Polished Nickel
FA10SC	Satin Chrome
FA10SB	Satin Brass
FA10UBR	Ultra Brass

CAT. NO.	FINISH
FA11CH	Chrome
FA11BR	Brass
FA11BN	Brushed Nickel
FA110RB	Oil Rubbed Bronze
FA11PN	Polished Nickel
FA11SB	Satin Brass

CAT. NO. FINISH FA12CH Chrome FA12BR Brass FA120RB Oil Rubbed Bronze FA12BN Brushed Nickel FA12SB Satin Brass FA12SC Satin Chrome

Minimum order: 1 each. All Clamps can be combined for quantity pricing.





CAT. NO. FA12

CAT. NO. FA10 Size: 1-1/8" (28.6 mm) Wide x 1" (25.4 mm) Deep

Size: 1-15/16" (49.2 mm) Wide x 1" (25.4 mm) Deep



Size: 3-15/16" (100 mm) Wide x 1" (25.4 mm) Deep

## **CRL Shelf Clamps With Support Leg**

- For 1/4" to 3/8" (6 to 10 mm) Thick Tempered Glass
- Support Leg for Extra Strength

CRL Solid Brass Shelf Clamps with Support Leg can be used to secure a shelf for lightweight articles. Clamps should be secured to wall with screws (not included) in studs, or with Molly-type anchors. Nvlon tip brass tension screws secure the glass. Maximum 5" (127 mm) glass protrusion from wall is recommended. Clamps will hold 1/4" to 3/8" (6 to 10 mm) tempered glass, with no glass fabrication required. "F" shape gives an extra 1/2" (12 mm) support against the wall. The wall thickness of the clamps is 1/8" (3.2 mm) all around. One Clamp per pack.

CAT. NO.	FINISH	CAT. NO.	FINISH	CAT. NO.	FINISH
EH132	Chrome	EH124	Chrome	EH128	Chrome
EH134	Brass	EH126	Brass	EH130	Brass

Minimum order: 1 pack. All Clamps can be combined for quantity pricing

or enter the Catalog Number for complete product information





CAT. NO. EH132/EH134

Size: 1-9/16" (40 mm) Wide x 1-3/16" (30 mm) Deep

CAT. NO. EH124/EH126 Size: 1-15/16" (49 mm) Wide x 15/16" (24 mm) Deep



go to crlaurence.com to search for

shelf-hardware

Search

**90SC** 

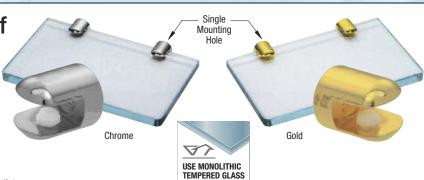




# CRL No-Drill Round Shelf Clamps for Glass

- Solid Brass With Chrome or Gold Plated Finishes
- For 3/8" and 1/2" (10 and 12 mm) Thick Tempered Glass
- No Glass Drilling Required

CRL No-Drill Glass Shelf Clamps are made of solid brass with a beautiful chrome or gold plated finish. They make mounting small glass shelves directly to walls or inside cabinets easy because nylon set screws secure the glass, so absolutely no glass drilling is required. The Round Clamps come in two diameters, 25/32" and 15/16" (19.8 and 23.8 mm) for 3/8" and 1/2" (10 and 12 mm) tempered glass. Maximum shelf protrusion from the wall is 5" (127 mm). Shelf Clamps are also suitable for use with small acrylic or wood shelves. Back wall thickness on clamps is 5/16" (8 mm).



CAT. NO.	FINISH	DIAMETER	GLASS THICKNESS
1020CHR	Chrome	25/32" (19.8 mm)	3/8" (10 mm)
1020GP	Gold	25/32" (19.8 mm)	3/8" (10 mm)
1222CHR	Chrome	15/16" (23.8 mm)	1/2" (12 mm)
1222GP	Gold	15/16" (23.8 mm)	1/2" (12 mm)

Minimum order: 1 each. Sizes and finishes can be combined for quantity pricing.

# CRL No-Drill Long Shelf Clamps for Glass

- Solid Brass With Chrome or Gold Plated Finishes
- For 3/8" and 1/2" (10 and 12 mm) Thick Tempered Glass
- No Glass Drilling Required

CRL No-Drill Glass Shelf Clamps are made of solid brass with a beautiful chrome or gold plated finish. They make mounting small glass shelves directly to walls or inside cabinets easy because nylon set screws secure the glass, so absolutely no glass drilling is required. Long Clamps are available in two lengths, 1-1/4" and 2-3/4" (32 and 70 mm) for 3/8" and 1/2" (10 and 12 mm) tempered glass. Maximum shelf protrusion from the wall is 5" (127 mm). Shelf Clamps are also suitable for use with small acrylic or wood shelves. Back wall thickness on clamps is 1/4" (6 mm).



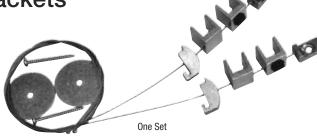
CAT. NO.	FINISH	DIAMETER	GLASS THICKNESS
1230CHR	Chrome	1-1/4" (32 mm)	3/8" (10 mm)
1230GP	Gold	1-1/4" (32 mm)	3/8" (10 mm)
1270CHR	Chrome	2-3/4" (70 mm)	3/8" (10 mm)
1270GP	Gold	2-3/4" (70 mm)	3/8" (10 mm)
1430CHR	Chrome	1-1/4" (32 mm)	1/2" (12 mm)
1430GP	Gold	1-1/4" (32 mm)	1/2" (12 mm)
1470CHR	Chrome	2-3/4" (70 mm)	1/2" (12 mm)
1470GP	Gold	2-3/4" (70 mm)	1/2" (12 mm)

Minimum order: 1 each. Sizes and finishes can be combined for quantity pricing

## **CRL Cable Shelf Brackets**

- Put Up a Shelf With Only Two Screws
- Works on Any Shelf Up to 16" (406 mm) Deep
- Strong; Holds Up to 100 Pounds (45 kg)

CRL's Cable Shelf Bracket will help provide low-cost, high-style storage. They can hold any shelving material including wood, tempered glass, and marble. They can also be used for utility shelving. The brackets come in natural aluminum or anodized black finish and are available for 3/8" to 1/2" (10 to 12 mm) and 5/8" to 3/4" (16 to 19 mm) thick shelves. Constructed of stainless steel cable and aluminum fittings which help to hold up to 100 pounds (45 kg). The design supports the front and rear of the shelf in suspension. Includes a pair of brackets, round back plates, two screws, plastic tabs, and instructions.



- Two Sizes and Finishes to Choose From

91SC

CAT. NO.	SHELF THICKNESS	FINISH
CSB5	3/8" - 1/2" (10-12 mm)	Aluminum
CSB5B	3/8" - 1/2" (10-12 mm)	Black
CSB75	5/8" - 3/4" (16-19 mm)	Aluminum
CSB75B	5/8" - 3/4" (16-19 mm)	Black

Minimum order: 1 each. Sizes and finishes can be combined for quantity pricing.



INSTALLATION

go to crlaurence.com to search for



Search





### **CRL Shelf Clamps**

CRL has a diversified selection of Glass Clamps that can be used for a variety of shelving applications. These solid brass Clamps are designed for glass thicknesses from 1/4" to 5/16" (6 to 8 mm). It is recommended that the depth of the shelf should not exceed 5" (127 mm), and that the Clamps are installed into wall studs or a wood substrate.



#### **CRL** Rectangular Shelf Clamps for 1/4" to 5/16" (6 to 8 mm) Glass





Size: 1-31/32" (50 mm) Wide x 1-1/16" (27 mm) Deep

CRL Rectangular Shelf Clamps are designed to solve glass mounting problems such as flush glazing, or attaching shelves to walls. These long Clamps have the attaching strength to hold glass securely. The glass is secured by two plastic tipped set-screws. Use #8 Flat Head Screws to install (not included). One Clamp per pack.

#### - 1 Clamp Per Pack

CAT. NO.	FINISH
EH38	Chrome
EH39	Brushed Nickel
EH40	Brass

Minimum order: 1 pack. All Clamps can be combined for quantity pricing.

**CRL Slim-Line Shelf Clamps for** 1/4" to 5/16" (6 to 8 mm) Glass





Size: 5/8" (16 mm) Wide x 1-25/32" (45 mm) Deep Long Leg 7/8" (22 mm) Deep Short Leg

CRL Slim-Line Shelf Clamps are designed to mount glass guick and easy without having to drill holes in the glass. These solid brass Clamps can be used for a variety of glass applications. They can be attached to any substrate, and the glass is secured by a plastic tipped set screw. Each Clamp is supplied with one wood screw. One Clamp per pack.

#### - 1 Clamp Per Pack

CAT. NO.	FINISH
EH42 EH43	Chrome Brushed Nickel
EH44	Brass

Minimum order: 1 pack. All Clamps can be combined

CRL Small Vertical Shelf Clamps for 1/4" to 5/16" (6 to 8 mm) Glass





CRL Small Vertical Shelf Clamps are for glass mounting problems such as flush glazing, or attaching shelves to walls. These solid brass universal Clamps can be used for a variety of glass applications. They can be attached to any substrate. The glass is secured by a plastic tipped set screw. Each Clamp is supplied with two wood screws. One Clamp per pack.

#### - 1 Clamp Per Pack

CAT. NO.	FINISH	
EH46	Chrome	
EH47	Brushed Nickel	
EH48	Brass	
Minimum order: 1 pack. All Clamps can be combined for quantity pricing.		

**CRL Large Vertical Shelf Clamps for** 1/4" to 5/16" (6 to 8 mm) Glass





CRL Large Vertical Shelf Clamps are great for attaching shelves to walls because the extra long leg gives added support. These solid brass Clamps can be used for a variety of glass applications as well. They can be attached to any substrate, and the glass is secured by a plastic tipped set screw. Each Clamp is supplied with two wood screws. One Clamp per pack.

- 1 Clamp Per Pack

Chrome
shed Nickel
Brass

Minimum order: 1 pack. All Clamps can be combined



#### **CRL Slot Mount Standoffs**

- For 1/4", 3/8", and 1/2" (6, 10, and 12 mm) Thick Materials

CRL Slot Mount Standoffs are designed to be mounted either vertically or horizontally, and can be used for installing shelves without drilling holes in the material. The nylon tip set screws hold panels firmly in place without damaging panel material or glass. This 1-1/4" (31.8 mm) diameter Slot Mount Standoff is available to hold 1/4", 3/8", and 1/2" (6, 10, and 12 mm) thick material. Maximum recommended shelf projection from the wall is 5" (127 mm) when Standoff is anchored to the wall stud.

BRASS CAT. NO.	CHROME CAT. NO.	SATIN CHROME CAT. NO.	BRUSHED 316 STAINLESS CAT. NO.	GUN METAL CAT. NO.	MATERIAL THICKNESS
SM14BR	SM14CH	SM14SC	SM14BS	SM14GM	1/4" (6 mm)
SM38BR	SM38CH	SM38SC	SM38BS	SM38GM	3/8" (10 mm)
SM12BR	SM12CH	SM12SC	SM12BS	SM12GM	1/2" (12 mm)

Minimum order: 1 each. All Standoffs can be combined for quantity pricing

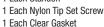


#### **Slot Mount Standoff Assemblies Consist of:**

1 Each Standoff

M10 - 1.5

Thread







## **CRL Complete Glass Shelving Kits**

#### CRL KV® Glass Shelf Kits

- Beautifully Anchors Glass Shelves to Wall
- Kits Come in Two Sizes
- Easy-to-Follow Instructions
- 1/4" (6 mm) Tempered Glass Shelf Included
- White Powder Coat Finish

- Boost Your "Over the Counter" Sales
- Choose From a Variety of Attractive Designs





CAT. NO.	GLASS SHELF SIZE	SHELF COLOR	ANCHOR FINISH
89WH10618	6" x 18" (152 x 457 mm)	Clear	White
89WH10824	8" x 24" (203 x 610 mm)	Clear	White

Minimum order: 1 each. Sizes can be combined for quantity pricing

MONOLITHIC

TEMPERED GLASS

#### **CRL Cable Glass Shelf Kits**

- Stainless Cable, Aluminum Fittings
- 3/8" (10 mm) Tempered Glass Included
- Mounts With Just Two Screws
- Available in Three Sizes

CRL's Cable Glass Shelf Kits offer a clean and simple, yet strong design. Constructed of stainless steel cable and aluminum fittings, when installed properly the shelf can hold up to 150 pounds (68 kg). The design supports the front and rear of the shelf in suspension. Kit includes: 3/8" (10 mm) tempered glass with all flat polished edges, a pair of brackets, round backplates, two screws, plastic tabs, and installation instructions.

		GLASS	
CAT. NO.	GLASS SHELF SIZE	THICKNESS	FINISH
624K	6" x 24" (152 x 610 mm)	3/8" (10 mm)	Satin Aluminum
1024K	10" x 24" (254 x 610 mm)	3/8" (10 mm)	Satin Aluminum
1036K	10" x 36" (254 x 914 mm)	3/8" (10 mm)	Satin Aluminum

Minimum order: 1 each. For Cable Shelf Hardware only without glass see page 91SC.

or enter the Catalog Number for complete product information

KV and Knape & Vogt are registered trademarks of Knape & Vogt Manufacturing Company.









#### CRL KV® Corner Glass Shelf Kits

- 1/4" (6 mm) Tempered Glass Shelf
- Easy to Install in Just Minutes
- Accent and Enhance Any Room



This Knape & Vogt® 12" (305 mm) Corner Glass Shelf Kit gives plenty of space for displaying collectibles. The tempered glass has smooth corners and polished edges for an elegant appearance. Each Kit comes in attractive packaging that will capture the attention of your retail customers and spell out the benefits of these innovative Shelf Kits. White and black finishes are a smooth epoxy powder coating.

CAT. NO.	GLASS SHELF SIZE	SHELF COLOR	ANCHOR FINISH
89BRC1212	12" x 12" (305 x 305 mm)	Clear	Brass
89CHRC1212	12" x 12" (305 x 305 mm)	Clear	Chrome
89WHC1212	12" x 12" (305 x 305 mm)	Clear	White
89BLKC1212	12" x 12" (305 x 305 mm)	Clear	Black

Minimum order: 1 each. Finishes can be combined for quantity pricing.





## **CRL Corner Cable Glass Shelf Kits**



- Clean, Simple Design
- 3/8" (10 mm) Tempered Glass Shelf Included
- Mounts With Just One Screw
- Available in Two Sizes

CRL's Corner Cable Glass Shelf Kits are great for living and bath areas. The tempered glass has flat polished edges for an elegant appearance. Kit Includes: 3/8" (10 mm) tempered glass, corner cable bracket, washer and screw, extra corner bumpers, and instructions.

CAT. NO.	GLASS SHELF SIZE	SHELF COLOR	ANCHOR FINISH
1010CC	10" x 10" (254 x 254 mm)	Clear	Aluminum
1212CC	12" x 12" (305 x 305 mm)	Clear	Aluminum

Minimum order: 1 each. Sizes can be combined for quantity pricing.





## **CRL Corner Shelf Clip Kits**



MONOLITHIC TEMPERED GLASS INCLUDED

- Installs With Just One Screw
- Two Sizes Available
- 3/8" (10 mm) Tempered Glass Shelf Included



CAT. NO.	GLASS SHELF SIZE	SHELF COLOR	ANCHOR FINISH
1010SCK	10" x 10" (254 x 254 mm)	Clear	Satin Chrome
1212SCK	12" x 12" (305 x 305 mm)	Clear	Satin Chrome

Minimum order: 1 each. Sizes can be combined for quantity pricing.

KV and Knape & Vogt are registered trademarks of Knape & Vogt Manufacturing Company.









Search





#### CRL Shelf Clip Kits ONLINE INSTALLATION RESOURCES

- Easily Installed With Two Screws
- Holds Up to 80 Pounds (36 kg)
- Three Sizes Available
- 3/8" (10 mm) Tempered Glass Included



Now you can buy one of our most popular selling Shelf Clips complete with 3/8" (10 mm) thick tempered glass included in the Kit. These attractive shelves are available in three popular sizes and will hold up to 80 pounds (36 kg). The tempered glass shelf comes with a bright, flat polished edge on all four sides. Each Kit contains: two clips, 3/8" (10 mm) tempered glass, mounting tape, spacer tabs, screws, and installation instructions.

CAT. NO.	GLASS SHELF SIZE	GLASS THICKNESS	FINISH
624SCK 1024SCK	6" x 24" (152 x 610 mm) 10" x 24" (254 x 610 mm)	3/8" (10 mm) 3/8" (10 mm)	Satin Chrome Satin Chrome
1036SCK	10" x 36" (254 x 914 mm)	3/8" (10 mm)	Satin Chrome







## **CRL Big Hook Glass Shelf Kit**



MONOLITHIC TEMPERED GLASS

- 3/8" (10 mm) Tempered Glass Included
- Mounts With Four Screws
- Perfect Shelf for Baths and Salons

CRL's Big Hook Glass Shelf Kit is ideal for baths and salons. The large hooks at the bottom of the shelf bracket provide for hanging towels or robes. The tempered glass comes with a flat polish on all four edges for an elegant appearance. Kit includes: 3/8" (10 mm) tempered glass, two Big Hook Brackets, four screws with wall anchors. When installed properly the shelf can hold up to 60 pounds (27 kg).

CAT. NO.	GLASS SHELF SIZE	GLASS THICKNESS	FINISH
624BHK	6" x 24" (152 x 610 mm)	3/8" (10 mm)	Satin Chrome

Minimum order: 1 each



## CRL Also Has a Large Selection of Shelf Standards and Brackets

- Easy to Install Designs for Wall or Mirror Mount Installations
- Aluminum, Steel or Clear Polycarbonate Construction

CRL offers a variety of adjustable shelf hardware and design configurations. Standard Bracket choices range from lightweight aluminum to heavy-duty anochrome steel and even crystal clear polycarbonate. Any style you choose is available in a variety of lengths and finishes to provide long lasting, strong, and secure shelving. For additional information please reference our web site at crlaurence.com/shelf-hardware.



go to crlaurence.com to search for




Search

**95SC** 







### COMING SOON! The All New **CRL Transaction and Security Hardware Catalog**

- Service Windows
- Ticket and Cashier Windows

crlaurence.com/support to request your FREE Copy!

- Cash Trays

- Speak-Thru Devices
- Electronic Communicators
- Bullet Resistant Windows

The New CRL Transaction and Security Hardware Catalog will showcase our complete selection of products for the secure transfer of cash and merchandise. The TH18 will feature a full array of products for commercial use in retail stores, banks, check cashing counters, theatres, arenas, ball parks, stadiums, concert halls, and other venues where the cash and card transactions are processed face-to-face, and security concerns for both merchant and customer are at a premium.

Contact CRL Technical Sales at (800) 421-6144 in the U.S., (877) 421-6144 from Canada, or (323) 588-1281 International, and ask for Ext. 7760. You can also e-mail us at

CAT. NO.





or enter the Catalog Number for complete product information





## A TO Z PRODUCT INDEX



4-Way Hubs	30SC
A Accent Rings, StandoffAcorn Nuts09SC, 11SC, 15SC, 18SC, Acrylic Display Connectors	.07SC, 12SC 22SC, 37SC
Adjustable Glass Clamps	52SC
Shelf Brackets Shelf Connectors Strap Wrench	78SC
Allen Screws058C, 193C, 185C, 18	
Aluminum Connectors	
Shelving Extrusions	.17SC, 21SC
Concrete	30SC
Hilti® KWIK BOLT Plastic Toggle Bolt	25SC
TÖĞGLER®Arch Series Swivel Fittings	25SC .43SC-44SC
B Base Rings	, 12SC-13SC 08SC, 10SC,
Brackets, Cable Shelf	, 24SC-25SC .60SC, 91SC
C Cable Glass Shelf KitsCable Display Systems	.93SC-94SC
Cable Shalf Brackets	2210 2203
Cap Assemblies, Standoffs	13SC-14SC, 30SC, 36SC
Cap Assemblies, Swivel Fitting	
Face PlateGlass	
Glass	.54SC, 91SC , 90SC-92SC
ShelfZ-Series	.90SC-92SC
Clear Plastic Bumper for Display Glass	84SC
Display Connectors	.40SC-42SC
Concrete Anchors	
Display	7090 9090
Glass Panel Shelf	.745C-835C .45SC-55SC .78SC
Corner Cable Glass Shelf Kit	94SC
Connectors	8/150
Cushy Corners Custom Showcases	84SC
Custom Standoffs	23SC
Deluxe Furniture Connectors Deluxe Showcases	.71SC-73SC
Designer Aluminum Shelf Brackets  Display  Connectors	
Shelf Brackets System, Cable	.88SC-89SC
System, Rod Tempered Glass	.67SC-70SC
Shelf Connector	89SC 78SC
E Edge Grips	.28SC-29SC
F Face Plate Clamps Fasteners	
Anchors	15SC, 18SC, 63SC, 65SC

Display		
for Standoff Railings Screws05SC, 09SC, 11SC,	.63SC, 36SC 15SC,	65SC -37SC 18SC
Display for Standoff Railings Screws	63SC, .38SC .45SC	65SC -44SC -55SC
Furniture Connectors	709C.	39SC 82SC
	/ 700	0200
Glass Clamps Connectors Display Cubes Fittings Furniture Connectors Hinges Panel Clamp Shelf Clamps Shelf Kits	38SC	.743C -44SC
Shelf Kits Shelving Extrusions Tempered Glass-to-Glass Clamps Glass-to-Glass Wivel Fittings40SC	.75SC.	.073C 86SC
	, 42SC	-43SC
Hanger Bolts05SC, 09SC,	11SC,	15SC
Hanger Bolts		375C -82SC .84SC .30SC -78SC
K Kits Cable Glass Shelf Corner Shelf Clip Glass Shelf Shelf Clip	93SC	-94SC
Shelf Clip	94SC	-95SC
KV Glass Shelf Kits		
Locks, Combination	10SC, , 20SC	.78SC 13SC -21SC
M	5,000	5000
Mall Front Clamps	15SC,	18SC
Mini Mall Front Clamps	0330,	.58SC
Mini Z-Series Glass Clamps		.52SC
Mini Z-Series Glass Clamps		.0200
N No-Drill Glass Shelf Clamps	11SC, 22SC,	.91SC 15SC 37SC .30SC .28SC
N No-Drill Glass Shelf Clamps	11SC, 22SC,	.91SC 15SC 37SC .30SC .28SC
N No-Drill Glass Shelf Clamps	11SC, 22SC,	.91SC 15SC 37SC .30SC .28SC .53SC .84SC .76SC .76SC
N No-Drill Glass Shelf Clamps	11SC, 22SC,	.91SC 15SC 37SC .30SC .28SC .53SC .84SC .76SC .76SC
N No-Drill Glass Shelf Clamps	11SC, 22SC, 11SC, 67SC 51SC56SC	91SC 15SC 37SC 30SC 28SC 53SC 84SC 76SC 15SC -70SC 52SC -58SC 92SC 13SC 31SC
No-Drill Glass Shelf Clamps	11SC, 22SC, 11SC, .67SC 51SC- .56SC 12SC- 24SC	.91SC .91SC .15SC .37SC .30SC .28SC .53SC .84SC .76SC .76SC .15SC .70SC .52SC .53SC .70SC .53SC .70SC
No-Drill Glass Shelf Clamps	111SC, 22SC, 111SC, 67SC 51SC-56SC 12SC-24SC 46SC, 90SC 88SC 99SC 99SC 99SC	91SC 15SC 28SC 28SC 28SC 28SC 28SC 28SC 28SC 28
No-Drill Glass Shelf Clamps	111SC, 22SC, 22SC, 22SC, 22SC, 22SC, 22SC, 22SC, 21SC, 24SC 24SC 24SC 24SC 24SC 24SC 24SC 25SC, 24SC, 24SC 25SC, 24SC 25SC, 24SC 25SC, 24SC 25SC, 24SC 25SC, 24SC 25S	91SC 15SC 37SC 30SC 28SC 53SC 84SC 76SC 76SC 76SC 52SC 55SSC 31SC 50SC 50SC 91SC 69SC 77SSC 69SC 77SSC 69SC 77SSC 69SC 77SSC 77SSC 69SC 77SSC 77SC 77SC 77SC 77SC 77SC 77SC

Showcases	2750 0350
Specialty Standoffs	24SC-31SC
Square Standoffs	48SC-51SC
Square Standoffs	34SC-37SC
Stainless Steel Allen Screws	C, 11SC, 15SC,
18S	C, 22SC, 37SC
Hanger Bolts0950	C, 11SC, 15SC,
Anchors  Hanger Bolts	C, 22SC, 37SC
	C-13SC, 16SC,
20SC, 24SC, 26SC-31S	SC, 34SC-35SC
Supports for Stone Counter Tops Threaded Rods05SC, 09SC	33SC C, 11SC, 15SC,
18S Standoff	
Accent Rings	07SC, 12SC
18SC, 22SC, 25S	SC. 36SC-37SC
Accent Rings	C, 11SC, 15SC, C. 22SC, 37SC
Bases and Cap Assemblies	C, 12SC-14SC,
16SC-17SC, 20SC-21S	SC, 24SC-31SC
for Railings	34SC-37SC
for Railings	C, 09SC, 11SC,
Installation Steps07SC-08S	C, 223C, 373C C. 13SC-14SC.
	245C-275C
Mounting Options and Accessorie	98 159C 189C
Notarning Opinins and Accessories	SC, 36SC-37SC
Nuts05SC, 09SC, 11SC, 15SC, 18S	C, 22SC, 37SC
Railing Attachment Fasteners	365C-375C
Stainless Steel04Sc	C, 06SC-07SC,
10SC, 12SC-13SC	C, 16SC, 20SC,
Strap Wrench	C, 345C-355C
18SC, 22S	C, 25SC, 36SC
Slot Mount	C, 09SC, 11SC,
Trim Plates0750	C, 10SC, 13SC,
Tubing Adaptors	07SC, 13SC
Wrenches	C 27SC 36SC
Stone Counter Top Supports	33SC
Supports, Counter Top Swivel Fittings	31SC, 33SC
Swiver i iiii igs	003C-443C
T	0 1000 0000
Tee Nuts05SC, 09SC, 11SC, 15S Tempered Glass Display Systems	C, 185C, 225C
Tempered Glass Display Systems Tempered Glass for Display Cubes.	75SC
Tempered Glass for Shelves	86SC
Threaded Rods05SC, 09SC	C, 11SC, 15SC,
	C, 033 $C$ , 033 $C$
Toggle Anchors	07SC, 13SC
Universal Glass Clamps	54SC
UV Threaded Adapters	31SC
V	
Vertical Partition Clamps	53SC
W	
Wall Mount	//00
Cable SystemGlass Brackets	
Glass Clamps4750	C, 49SC-50SC,
52SC-55S Rod System	SC, 91SC-93SC
Swivel Fittings409	6C-42SC, 44SC
Washers	
Flat05SC, 09SC, 11SC, 15SC, 18S Lock05SC, 09SC, 11SC, 15SC, 18S Vinyl06SC, 08SC	C, 22SC, 37SC
Vinyl06SC, 08SC	C, 10SC, 14SC,
16SC-18S	6C, 20SC-22SC
Z	
Z-Clamp Attaching Bolt468 Z-Line Display Connectors469	6C-50SC, 52SC
Z-Series Glass Clamps	46SC-52SC





CRL STANDOFF SYSTEMS
PAGES 01SC TO 33SC



CRL SRS STANDOFF RAILING SYSTEM PAGES 34SC TO 37SC



CRL SWIVEL FITTINGS
PAGES 38SC TO 44SC



CRL GLASS CLAMPS
PAGES 45SC TO 55SC



CRL MALL FRONT CLAMPS
PAGES 56SC TO 58SC



CRL CABLE AND ROD DISPLAY SYSTEMS
PAGES 59SC TO 70SC



**CRL DELUXE SHOWCASES**PAGES 71SC TO 73SC



CRL TEMPERED GLASS DISPLAYS
AND HARDWARE
PAGES 74SC TO 84SC



CRL SHELF HARDWARE PAGES 85SC TO 95SC

#### C.R. LAURENCE CO., INC.

Corporate Headquarters
Post Office Box 58923, Los Angeles, CA 90058-0923
International Phone: (323) 588-1281 • International Fax: (323) 581-6522

#### **GLASS AND GLAZING**

Phone: (800) 421-6144 or (323) 588-1281 Ext. 5275 Direct Fax: (800) 262-3299 or (323) 581-6522 Direct E-Mail: **glazing@crlaurence.com**  crlaurence.com usalum.com crl-arch.com