

Contents

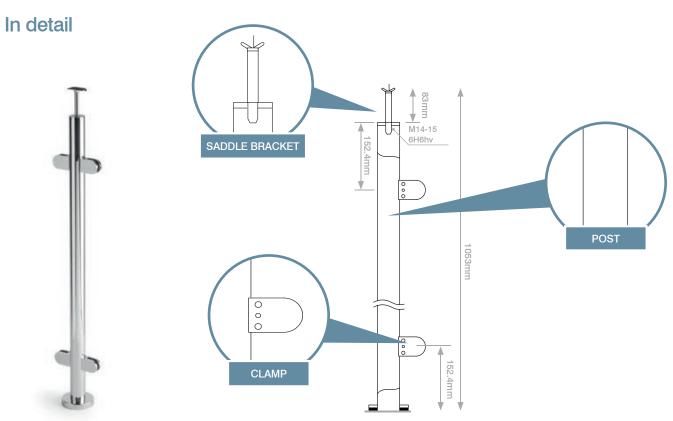
Post Railing System	04-13
Glass Clamps	14-23
TAPER-LOC®	24-31
Cap Rails	32-33
Vinyl Inserts, Cements and Silicones	34-35
Juliette Balcony System	36-37
Windscreen Clamps	38-39
Aluminium Railing System	40-59
Aluminium Windscreen System	60-75
Heavy Duty Standoffs	76-79
Spider Fixings	80-95
Glass Awning Support System	96-105
CRL Accessories	106-109

For more information call FREE on 00 800 0421 6144

f: 00 800 0262 3299

CRL Post Railing System





CAT. NO. CAT. NO.



EUPR42BBS

Brushed Stainless Steel



DESCRIPTION

1100mm Post

- 50.8mm post kits
- 316 grade stainless steel
- · Sold as a complete post kit
- For 10mm and 12mm glass
- Available in brushed and polished stainless steel
- 1100mm high
- No clamps provided
- 2.5mm material thickness

Strainless steel cover



EUPR42EBS

Brushed Stainless Steel

EUPR42EPS

Polished Stainless steel



DESCRIPTION

1100mm End Post Kit

- 50.8mm post kits
- 316 grade stainless steel
- · Sold as a complete post kit
- For 10mm and 12mm glass
- · Available in brushed and polished stainless steel
- · 2.5mm material thickness

CAT. NO. CAT. NO. CAT. NO.



EUPR42CBS

Brushed Stainless Steel

Polished Stainless Steel

DESCRIPTION

1100mm Centre Post Kit

- 50.8mm post kits
- 316 grade stainless steel
- Sold as a complete post kit
- For 10mm and 12mm glass
- Available in brushed and polished stainless steel
- 2.5mm material thickness



152.4mm

EUPR42LBS

Brushed Stainless Steel

EUPR42LPS

Polished Stainless Steel

DESCRIPTION

1100mm 90° Post Kit

- 50.8mm post kits
- 316 grade stainless steel
- · Sold as a complete post kit
- For 10mm and 12mm glass
- Available in brushed and polished stainless steel
- 2.5mm material thickness



42mm Ø50.8

EUPR42ABS

Brushed Stainless Steel

EUPR42APS

Polished Stainless Steel

DESCRIPTION

1100mm 135° Post Kit

- 50.8mm post kits
- 316 grade stainless steel
- · Sold as a complete post kit • For 10mm and 12 mm glass
- Available in brushed and
- polished stainless steel
- · 2.5mm material thickness



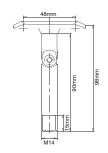
CRL Post Railing System

Grade 316 Stainless steel

CAT. NO.

DESCRIPTION





EUPR42ARBS

Brushed Stainless Steel

EUPR42ARPS

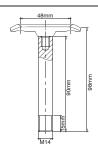
Polished Stainless Steel

FOR 50.8MM KITS

1100mm Post Angle Bracket

- For 50.8mm post kits
- sold individually
- Used with European post kits
- 316 grade stainless steel
- Available in brushed and polished stainless steel





EUPR42SBBS

Brushed Stainless Steel

EUPR42SBPS

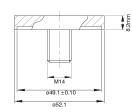
Polished Stainless Steel

FOR 50.8MM KITS

180° Saddle Bracket

- For 50.8mm post kits
- Sold individually
- Used with European post kits
- 316 grade stainless steel
- Available in brushed and polished stainless steel





EUPR42CAPBS

Brushed Stainless Steel

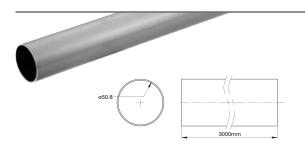
EUPR42CAPPS

Polished Stainless Steel

FOR 50.8MM KITS

1100mm Post Flat Plate Cap

- For 50.8mm post kits
- Sold individually
- Used with European post kits
- 316 grade stainless steel
- Available in brushed and polished stainless steel



EUHR20BS

Brushed Stainless Steel

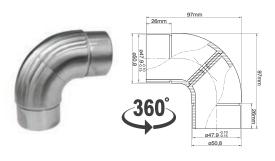
EUHR20PS

Polished Stainless Steel

FOR 50.8MM KITS

50.8mm Diameter 3m Hand Rail Tubing

- For 50.8mm post kits
- Sold per 3 metre length
- Used with European post kits
- Two architectural finishes
- 316 grade brushed stainless steel
- 1.2mm material thickness



EUHR20PFBS

Brushed Stainless Steel

EUHR20PFPS

Polished Stainless Steel

FOR 50.8MM KITS

360 Degree Swivel Fitting

- For 50.8mm post kits
- Used with handrail tubing
- 316 grade stainless steel

50.8mm Diameter Hand Rail Components

Grade 316 Stainless steel

CAT. NO.

DESCRIPTION

o50.8

EUHR20ECBS

Brushed Stainless Steel

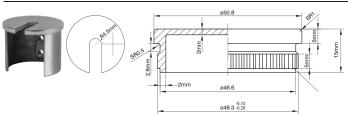
EUHR20ECPS

Polished Stainless Steel

FOR 50.8MM KITS

50.8mm Diameter End Cap

- For 50.8mm post kits
- Sold individually
- · Used with handrail tubing
- 316 grade stainless steel



EUHR20SECBS

Brushed Stainless Steel

EUHR20SECPS

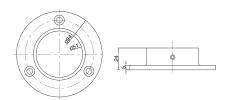
Polished Stainless Steel

FOR 50.8MM KITS

50.8mm Diameter Securing End Cap

- For 50.8mm post kits
- Sold individually
- Used with handrail tubing
- 316 grade stainless steel





-0.15 -0.20 Ø48.3

EUHR20YBS

Brushed Stainless Steel

EUHR20YPS

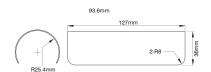
Polished Stainless Steel

FOR 50.8MM KITS

CRL Full Flange

- For 50.8mm Tubing
- 316 Grade Stainless Steel





EUHR20CSS

Brushed Stainless Steel

FOR 50.8MM KITS

50.8mm Diameter Internal Connector

- For 50.8mm post kits
- Used with handrail tubing
- 316 Grade Brushed Stainless Steel





EUHR20HBS

Brushed Stainless Steel

EUHR20HPS

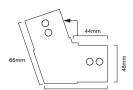
Polished Stainless Steel

50.8mm Diameter 90° Corner

- For 50.8mm post kits
- Sold individually
- Used with European post kits
- 316 grade stainless steel

FOR 50.8MM KITS





EUHR20H3BS

Brushed Stainless Steel

EUHR20H3PS

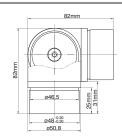
Polished Stainless Steel

FOR 50.8MM KITS

50.8mm Diameter 135° Corner

- Sold individually
- Used with handrail tubing
 316 grade stainless steel
- 316 grade stainless steel





EUHR20ADJBS

Brushed Stainless Steel

EUHR20ADJPS

Polished Stainless Steel

FOR 50.8MM KITS

Adjustable Handrail Fitting

- For 50.8mm post kits
- Sold individually
- Used with handrail tubing
- 316 grade stainless steel

Grade 316 Stainless steel



42.4mm Post Kits

CAT. NO. CAT. NO. EUPR4242BBS EUPR4242CBS Brushed Stainless Steel Brushed Stainless Steel EUPR4242CPS 152 Polished Stainless Steel **DESCRIPTION DESCRIPTION** 41mm 1100mm Post 1100mm Centre Post Kit • 42.4mm posts • 42.4mm posts Ø42.4 • 316 grade stainless steel • 316 grade stainless steel Sold as a complete post kit For 10mm and 12mm glass Sold as a complete post kit • For 10mm and 12mm glass Available in brushed and · Available in brushed and polished stainless steel polished stainless steel • 1100mm high • 2.5mm material thickness No clamps provided • 2.5mm material thickness Stainless steel cover ø109

41mm

042.4

CAT. NO.

EUPR4242EBS

Brushed Stainless Steel



EUPR4242EPS

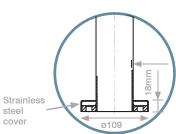
Polished Stainless Steel

DESCRIPTION

1100mm End Post Kit

- 42.4mm posts
- 316 grade stainless steel
- Sold as a complete post kit • For 10mm and 12mm glass
- Available in brushed and
- polished stainless steel 2.5mm material thickness





CAT. NO.

EUPR4242LBS

Brushed Stainless Steel



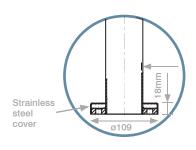
Polished Stainless Steel



DESCRIPTION

1100mm 90° Post Kit

- 42.4mm posts
- 316 grade stainless steel
- Sold as a complete post kit
- For 10mm and 12mm glass
- Available in brushed and polished stainless steel
- 2.5mm material thickness



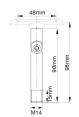
CAT. NO.

971.

1100mm Post Angle Bracket

FOR 42.4MM KITS





EUPR42ARBS

4mm

41mm

818.8mm

Ø42.4

Brushed Stainless Steel

EUPR42ARPS

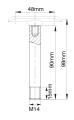
Polished Stainless Steel

• For 42.4mm posts

DESCRIPTION

- Used with European post kits
- 316 grade stainless steel





EUPR42SBBS

Brushed Stainless Steel

EUPR42SBPS

Polished Stainless Steel

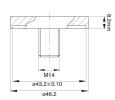
Saddle Bracket 180° Fixed

• For 42.4mm posts

- Used with European post kits
- 316 grade stainless steel







EUPR4242CAPBS

Brushed Stainless Steel

EUPR4242CAPPS

Polished Stainless Steel

1100mm Post Flat Plate Cap

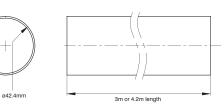
- For 42.4mm posts
- Used with European post kits
- 316 grade stainless steel

FOR 42.4MM KITS

CRL Post Railing System

Handrails for Post Rail Systems

Grade 316 Stainless steel



CAT. NO.

EUHR42PS

Polished Stainless Steel - 3m

EUHR42BS

Brushed Stainless Steel - 3m

EUHR42BS14

Brushed Stainless Steel - 4.2m

EUHR42PS14

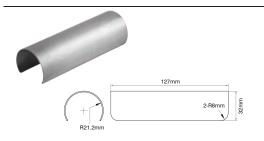
Polished Stainless Steel - 4.2m

FOR 42.4MM KITS

DESCRIPTION

Tube - Grade 316 Stainless Steel

- 42.4mm handrails
- Available in 3m or 4.2m lengths
- 42.4mm x 1.2mm



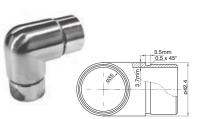
EUHR42CSS


Brushed Stainless Steel

FOR 42.4MM KITS

42.4mm Diameter Int Connector

- For 42.4mm handrails
- 127mm Length
- Grade 316 Stainless Steel





EUHR42HBS

Brushed Stainless Steel

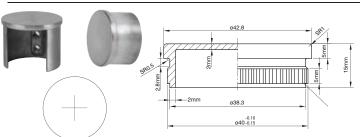
EUHR42HPS

Polished Stainless Steel

FOR 42.4MM KITS

42.4mm Diameter 90° Corner

- For 42.4mm handrail tubing
- Grade 316 Stainless Steel



EUHR42ECPS

Polished Stainless Steel

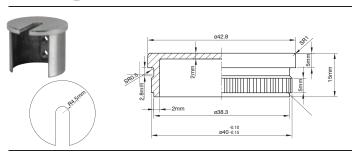
EUHR42ECBS

Brushed Stainless Steel

FOR 42.4MM KITS

42.4mm Diameter End Cap

- For 42.4mm post kits
- Used with 42.4mm handrail
- 316 grade stainless steel



EUHR42SECBS

Brushed Stainless Steel

EUHR42SECPS

Polished Stainless Steel

FOR 42.4MM KITS

42.4mm Diameter Securing End Cap

- For 42.4mm post kits
- Used with 42.4mm handrail
- 316 grade stainless steel

Ideal Clamps for pre-assembled postkits

Grade 316 Stainless steel

CAT. NO.

45mm



EUZ51012BS

Brushed Stainless Steel

EUZ51012PS

Polished Stainless Steel

DESCRIPTION

Flat Back Clamp

- For use on mezzanines, partitions, railings and windbreaks
- 316 grade stainless steel
- For 10 and 12mm glass
- Comes complete with gaskets for monolithic toughened glass
- Sold Individually












EUZ51012RBS

Brushed Stainless Steel

EUZ51012RPS Polished Stainless Steel



- For use on mezzanines, partitions, railings and windbreaks
- 316 grade stainless steel
- For 10 and 12mm glass
- Comes complete with gaskets for monolithic toughened glass
- Sold Individually











- Gaskets to be Used with EUZ51012 Clamps
- Suitable for laminated glass (tempered laminated)



EUZ5SUPP0RT

Support Plate For EUZ5 Clamps

- Bottom supporting plate to be used with EUZ51012 clamps
- Suitable when laminated glass (tempered laminated) is installed
- This supporting plate prevents the clamp from applying too much pressure on the surfaces of the glass



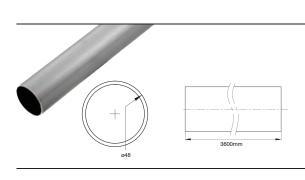
The range of clamps shown here are ideal for our range of pre-assembled post kits.

For alternative clamp options, please see pages 14 - 22



CRL also offers a full range of components for custom post railing systems

CRL Custom Post Components 48.3mm - Fabrication Required



CAT. NO.

EUHR4825BS

Brushed Stainless Steel

EUHR4825PS

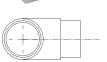
Polished Stainless Steel

DESCRIPTION

CRL 3600mm Brushed Stainless Steel Tubing

- 48.3mm diameter
- 316 Grade stainless steel
- 2.5mm material thickness
- · Post and Handrail







EUHR4825MCBS

Brushed Stainless Steel

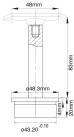
EUHR4825MCPS

Polished Stainless Steel

90° Mitred Corner

- 48.3mm diameter
- 316 Grade stainless steel





EUHR4825SBS

Brushed Stainless Steel

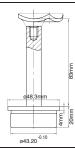
EUHR4825SPS

Polished Stainless Steel

180° Post Mount Fixed Saddle

- 48 3mm diameter
- 316 Grade stainless steel





EUHR4825SHBS


Brushed Stainless Steel

EUHR4825SHPS

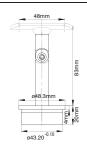
Polished Stainless Steel

90° Mount Fixed Saddle

- 48.3mm
- 316 Grade stainless steel







CAT. NO.

EUHR4825ASBS

Brushed Stainless Steel

EUHR4825ASPS

Polished Stainless Steel

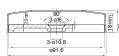
DESCRIPTION

180° Mount Adjustable Saddle

- To suit 48.3mm diameter tubing
- 316 Grade stainless steel







EUHR4825XCBS

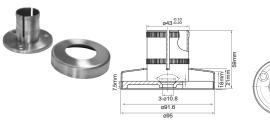
Brushed Stainless Steel

EUHR4825XCPS

Polished Stainless Steel

Flange & Canopy Kit

- To suit 48.3mm diameter tubing
- 316 Grade stainless steel



EUHR4825XBS


Brushed Stainless Steel

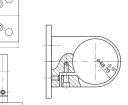
EUHR4825XPS

Polished Stainless Steel

Flange / Canopy / Tube

- To suit 48.3mm diameter tubing
- 316 Grade stainless steel





EUHR4825FBBS

Brushed Stainless Steel


EUHR4825FBPS

Polished Stainless Steel

Fascia Bracket

- To suit 48.3mm diameter tubing
- 316 Grade stainless steel





EUHR4825ECBS

Brushed Stainless Steel

EUHR4825ECPS

Polished Stainless Steel

End Caps

- To suit 48.3mm diameter tubing
- 316 Grade Brushed Stainless Steel

CRL Glass Clamps

Grade 316 Stainless steel





CAT. NO.

EUZ42RBN

Brushed Nickel Zinc Body

FU742RBS

Brushed 316 Stainless Steel

EUZ42RPS

Polished 316 Stainless Steel

DESCRIPTION

CRL Large D Shape 42.4mm Radius Back Clamp

- Radius back for use with 42.4mm diameter posts
- For use on mezzanines, partitions, railings and windbreaks
- Steel pin included for additional glass support
- For 8 to 12.76mm toughened or laminated glass
- Sold individually
- Rubber Gasket Not Included
- Please order the following rubber gaskets to suit:

CAT.NO. EUZ8G for 8mm glass

CAT.NO. EUZ876G for 8.76mm glass

CAT.NO. FUZ10G for 10mm glass

CAT.NO. EUZ1076G for 10.76mm glass CAT.NO. EUZ12G for 12mm glass

CAT.NO. EUZ1276G for 12.76mm glass







30mm







EUZ48RBN

Brushed Nickel Zinc Body

EUZ48RBS

Brushed 316 Stainless Steel

EUZ48RPS

Polished 316 Stainless Steel

CRL Large D Shape 48.3mm Radius Back Clamp

- Radius back for use with 48.3mm diameter posts
- For use on mezzanines, partitions, railings and windbreaks
- Steel pin included for additional glass support
- For 8 to 12.76mm toughened or laminated glass
- · Sold individually
- Rubber Gasket Not Included
- Please order the following rubber gaskets to suit:

CAT.NO. EUZ8G for 8mm glass


CAT.NO. EUZ876G for 8.76mm glass

CAT.NO. EUZ10G for 10mm glass CAT.NO. EUZ1076G for 10.76mm glass

CAT.NO. EUZ12G for 12mm glass CAT.NO. EUZ1276G for 12.76mm glass







EUZFBZ

Raw Zinc Finish

EUZFBBS

Brushed 316 Stainless Steel

EUZFBPS

Polished 316 Stainless Steel

EUZFBBN

Brushed Nickel

CRL Large D Shape Flat Back Clamp

- For use on mezzanines, partitions, railings and windbreaks
- · Steel pin included for additional glass support
- For 8 to 12.76mm toughened or laminated glass
- · Sold individually
- · Rubber gasket not included
- · Please order the following rubber gaskets to suit:

CAT.NO. EUZ8G for 8mm glass

CAT.NO. EUZ876G for 8.76mm glass

CAT.NO. EUZ10G for 10mm glass CAT.NO. EUZ1076G for 10.76mm glass

CAT.NO. EUZ12G for 12mm glass CAT.NO. EUZ1276G for 12.76mm glass



14

30mm

Grade 316 Stainless steel

CAT. NO.

EUZSFBBS

Brushed 316 Stainless Steel

EUZSFBPS

Polished 316 Stainless Steel

EUZSFBZ

Zinc Body

EUZSFBBN

Brushed Nickel



DESCRIPTION

CRL Square Type Back Clamp

- For use on mezzanines, partitions, railings and windbreaks
- For 8 to 10.76mm toughened or laminated glass
- · Sold individually
- Rubber gasket not included
- Please order the following rubber gaskets to suit:

CAT.NO. EUZS8G for 8mm glass

CAT.NO. EUZS876G for 8.76mm glass CAT.NO. EUZS10G for 10mm glass

CAT.NO. EUZS1076G for 10.76mm glass

· Pin not included













45mm

EUZSFBBSL Brushed 316

Stainless Steel

EUZSFBZL Zinc Body





- · For use on mezzanines, partitions, railings and windbreaks
- For 6 to 12.76mm toughened or laminated glass
- Sold individually
- Removable pin
- · Rubber gasket not included
- Please order the following rubber gaskets to suit:

CAT.NO. EUZS6G for 6mm glass

CAT.NO. EUZS676G for 6.76mm glass

CAT.NO. EUZS8G for 8mm glass CAT.NO. EUZS876G for 8.76mm glass

CAT.NO. EUZS10G for 10mm glass

CAT.NO. EUZS1076G for 10.76mm glass CAT.NO. EUZS12G for 12mm glass

CAT.NO. EUZS1276G for 12.76mm glass











EUZLSFBBSL

Brushed 316 Stainless Steel

EUZLSFBZL

Zinc Body

CRL Square Type Flat Back Clamp

- For use on mezzanines, partitions, railings and windbreaks
- · Side plates for use with laminated glass
- For 6 to 12.76mm toughened or laminated glass
- Safety pin included
- Sold individually
- Rubber gasket not included
- Please order the following rubber gaskets to suit:

CAT.NO. EUZLS6GL for 6mm glass CAT.NO. EUZLS676GL for 6.76mm glass

CAT.NO. EUZLS8GL for 8mm glass CAT.NO. EUZLS876GL for 8.76mm glass

CAT.NO. EUZLS10GL for 10mm glass

CAT.NO. EUZLS1076GL for 10.76mm glass CAT.NO. EUZLS12GL for 12mm glass

CAT.NO. EUZLS1276GL for 12.76mm glass









35mm







Grade 316 Stainless steel

CAT. NO.

Stainless Steel EUZLS42RZL

Brushed 316

EUZLS42RBSL

Zinc



55mm







DESCRIPTION

CRL Square Type 42.4mm Radius Back Clamp

- Radius back for use with 42.4mm diameter posts
- For use on mezzanines, partitions, railings and windbreaks
- Side plates for use with laminated glass included
- For 6 to 12.76mm toughened or laminated glass
- Safety pin included
- Sold individually
- Please order the following rubber gaskets to suit: CAT.NO. EUZLS6GL for 6mm glass CAT.NO. EUZLS676GL for 6.76mm glass
- CAT.NO. EUZLS8GL for 8mm glass
- CAT.NO. EUZLS876GL for 8.76mm glass
- CAT.NO. EUZLS10GL for 10mm glass
- CAT.NO. EUZLS1076GL for 10.76mm glass
- CAT.NO. EUZLS12GL for 12mm glass
- CAT.NO. EUZLS1276GL for 12.76mm glass





EUZLS48RBSL

Brushed Stainless Steel

EUZLS48RZL





CRL Square Type 48.3mm Radius Back Clamp

- Radius back for use with 48.3mm diameter posts
- For use on mezzanines, partitions, railings and windbreaks
- Side plates for use with laminated glass included
- For 6 to 12.76mm toughened or laminated glass
- Safety pin included
- · Sold individually
- Rubber gasket not included
- Please order the following rubber gaskets to suit:
 - CAT.NO. EUZLS6GL for 6mm glass
 - CAT.NO. EUZLS676GL for 6.76mm glass
 - CAT.NO. EUZLS8GL for 8mm glass
- CAT.NO. EUZLS876GL for 8.76mm glass
- CAT.NO. EUZLS10GL for 10mm glass
- CAT.NO. EUZLS1076GL for 10.76mm glass CAT.NO. EUZLS12GL for 12mm glass
- CAT.NO. EUZLS1276GL for 12.76mm glass













CAT. NO.

EUZ8G

For 8mm Glass

EUZ876G

For 8.76mm Glass

EUZ10G

For 10mm Glass

EUZ1076G

For 10.76mm Glass

EUZ12G

For 12mm Glass

EUZ1276G

For 10.76mm Glass

DESCRIPTION

CRL Rubber gasket for EUZFB/EUZ42/EUZ48 Series Clamps

- For use with toughened or laminated glass
- Sold by the pair
- Black colour



EUZS8G

For 8mm Glass

EUZS876G

For 8.76mm Glass

EUZS10G

For 10mm Glass

EUZS1076G

For 10.76mm Glass

EUZS12G

For 12mm Glass

EUZS1276G

For 12.76mm Glass

CRL Rubber gasket for EUZSF Series Clamps

- 45mm x 45mm
- For use with toughened or laminated glass
- Sold by the pair
- Black colour



EUZLS6GL

For 6mm Glass

EUZLS676GL

For 6.76mm Glass

EUZLS8GL

For 8mm Glass

EUZLS876GL

For 8.76mm Glass

EUZLS10GL

For 10mm Glass

EUZLS1076GL

For 10.76mm Glass

EUZLS12GL

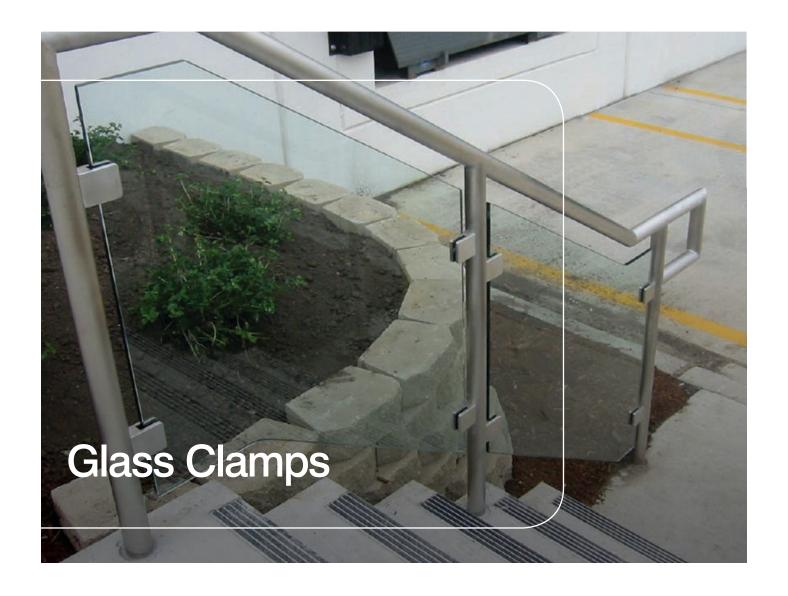
For 12mm Glass

EUZLS1276GL

For 12.76mm Glass

CRL Rubber gasket for EUZLSF/EUZLS42/EUZLS48 Series Clamps

- For use with toughened or laminated glass
- Sold by the pair
- Black colour



Grade 316 Stainless steel

Round

E S4mm

23.6mm



18.3mm 19mm

CAT. NO.

Z406CH

Chrome

Z406BN

Brushed Nickel

Z406BR

Brass

Z406GP Gold

0.0.0

Z406SC Satin Chrome

Z406W White

DESCRIPTION

CRL Z-Series Round Type Flat Base Zinc Clamp

- 6mm and 8mm glass
- Replacement gaskets are available by ordering CRL Cat. No. Z14RG
- The ideal clamp for use on mezzanines, partitions, railings and windbreaks
- Base metal: zinc casting
- Steel pin included for optional use
- Tested and engineered to meet and exceed code standards
- Removable securing pin provided with clamp



CAT. NO.

Z410CH Chrome

Z410BN Brushed Nickel

Z410BR

Brass

Z410GP

Gold

Z410SC Satin Chrome

Z410W White

54mm



DESCRIPTION

CRL Z-Series Round Type Flat Base Zinc Clamp

- Replacement gaskets are available by ordering CRL Cat. No. Z38RG
- The ideal clamp for use on mezzanines, partitions, railings and windbreaks
- · Base metal: zinc casting
- Steel pin available for additional glass support
- Tested and engineered to meet and exceed code standards





54mm



Z210CH Chrome

Z410BN

Brushed Nickel

Z210BR

Brass

Z210GP

Gold

Z210SC

Satin Chrome

Z210W

White

CRL Z-Series Round Type 50.8mm Radius Base Zinc Clamp

- For 10mm thick glass
- The ideal clamp for use on mezzanines, partitions, railings and windbreaks
- · Base metal: zinc casting
- Steel pin included for optional use
- Tested and engineered to meet and exceed code standards
- Removable securing pin provided with clamp
- Replacement gaskets available





27.7mm







Z510PS

Polished Stainless

Z510BS

Brushed Stainless

Z510PT

Painted

CRL Z-Series Round Type Flat Base Stainless Steel Clamp

- For 10mm glass
- Replacement gaskets are available by ordering CRL Cat. No. Z38RG
- The ideal clamp for use on mezzanines, partitions, railings and windbreaks
- Base metal: stainless steel
- Steel pin included for optional use
- Tested and engineered to meet and exceed code standards
- Removable securing pin provided with clamp
- Z510PS is Grade 316



CRL Glass Hardware

CAT. NO.

Z310PS

Polished Stainless

Z310BS

Brushed Stainless

DESCRIPTION

CRL Z-Series Round Type 50.8mm Radius Base Stainless Steel Clamp

- For 10mm glass
- The ideal clamp for use on mezzanines, partitions, railings and windbreaks
- · Base metal: stainless steel
- Steel pin included for optional use
- Tested and engineered to meet and exceed code standards
 Removable securing pin provided with clamp





















31.2mm



54mm

Z412CH

Chrome

Z412BN

Brushed Nickel

Z412BR

Brass

Z412GP

Gold

Z412SC

Satin Chrome

Z412W

White

CRL Z-Series Round Type Flat Base Zinc Clamp

- 12mm glass
- Replacement gaskets are available by ordering CRL Cat. No. Z12RG
- The ideal clamp for use on mezzanines, partitions, railings and windbreaks
- Base metal: zinc casting
- · Steel pin included for optional use
- Tested and engineered to meet and exceed code standards (engineering reports)
- Removable securing pin provided with clamp









Z512PS

Polished Stainless

Z512BS

Brushed Stainless

Z512PT

Painted

CRL Z-Series Round Type Flat Base Stainless Steel Clamp

- For 12mm glass
- Replacement gaskets are available by ordering CRL Cat. No. Z12RG
- The ideal clamp for use on mezzanines, partitions, railings and windbreaks
- Base metal: stainless steel
- Steel pin included for optional use
- Tested and engineered to meet and exceed code standards
- Removable securing pin provided with clamp



Square

64mm



CAT. NO.

Z812BN

Chrome

Z812BN

Brushed Nickel

Z812BR

Brass

Z812GP

Gold

Z812SC

Satin Chrome

Z812W


White

DESCRIPTION

CRL Z-Series Square Type Flat Base Zinc Clamp

- Designed to accommodate 12mm glass thickness
- Replacement gaskets are available by ordering CRL Cat. No. Z12SG
- The ideal clamp for use on mezzanines, partitions, railings and windbreaks
- Steel pin included for optional use
- Tested and engineered to meet and exceed code standards
- Removable securing pin provided with clamp







Z810CH

Chrome

Z810BN

Brushed Nickel

Z810SC

Satin Chrome

Z810BR

Brass

Z810GP

Gold

Z810W

White

CRL Z-Series Square Type Flat Base Zinc Clamp

- Designed to accommodate glass thickness of 10mm
- The ideal clamp for use on mezzanines, partitions, railings and windbreaks
- Base metal: zinc casting
- Steel pin included for optional use
 Tested and engineered to meet and exceed code standards
 Removable securing pin provided with clamp



Grade 316 Stainless steel



58.1mm

CAT. NO.

Z610CH

Chrome

Z610BN

Brushed Nickel

Z610BR

Brass

Z610GP

Gold

Z610SC

Satin Chrome

Z610W


White

DESCRIPTION

CRL Z-Series Square Type Radius Base Zinc Clamp

- Replacement gaskets are available by ordering CRL Cat. No. Z38SG
- The ideal clamp for use on mezzanines, partitions, railings and windbreaks
- Base metal: zinc casting
- Steel pin included for optional use
- Tested and engineered to meet and exceed code standards
- Removable securing pin provided with clamp





27.7mm





27 7mm

Z910PS

Polished Stainless

Brushed Stainless


Z910PT

Painted

CRL Z-Series Square Type Flat Base Stainless Steel Clamp

- Designed to accommodate glass thickness of 10mm
- Replacement gaskets are available by ordering CRL Cat. No. Z38SG
- The ideal clamp for use on mezzanines, partitions, railings and windbreaks
- Steel pin included for optional use
- Tested and engineered to meet and exceed code standards
- Removable securing pin provided with clamp







Z710PS

Polished Stainless

Z710BS

Brushed Stainless

CRL Z-Series Square Type Radius Base Stainless Steel Clamp

- For 10mm glass
- Replacement gaskets are available by ordering CRL Cat. No. Z38SG
- The ideal clamp for use on mezzanines, partitions, railings and windbreaks
- Base metal: stainless steel
- Steel pin included for optional use
- Tested and engineered to meet and exceed code standards (engineering reports)
- · Removable securing pin provided with clamp
- Grade 316



CAT. NO.

Ш 12 mm →


Z934BS

Brushed Stainless

DESCRIPTION

CRL Brushed Stainless Z-Series Flat Surface Mount Square Type Glass Clamps

- For use with square tubing or other flat surfaces316 Alloy stainless steel
- For 19 mm glass (flat surface mounting)
- Use monolithic tempered glass













Brushed Stainless



- For 19 mm glass (radius surface mounting)
- For use with 50.8 mm diameter round tubing
- 316 Alloy stainless steel
- Use monolithic tempered glass







ZB0LT

8mm

25.4mm length



51mm length 5/16" thread





155618

60114

CRL Z-Clamp Bolt

- For securing Z-Series clamps to tubing
- Simplifies Z-Clamp installation
- · For metal attachments
- Minimum order quantity 10

CRL Z-Clamp Lag Bolt

- Stainless screws for use with CRL's Z-Series clamps
- Simplifies Z-Clamp installation
- For wood attachments
- Minimum order quantity 10


CRL Fractional Size Tap

- Five sizes
- High-carbon steel

CRL Fractional Sized 118 Degree Point Jobber's Length High Speed Drill Bit

- Fast starting 118 degree point tip
- Fractional sizes

CRL TAPER-LOC® Frameless Glass Balustrade System



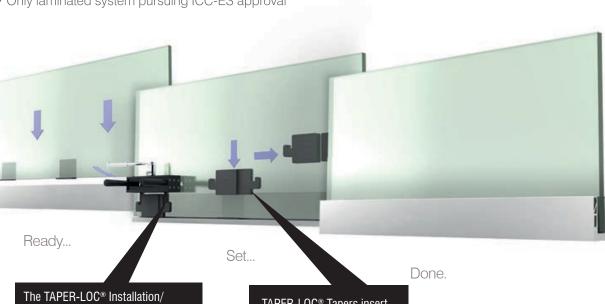


LIGHTER, MORE **AFFORDABLE AND EVEN STRONGER!**

Introducing CRL's new 8B and 9BL Base Shoes for Frameless Glass Balustrade System

INNOVATIVE EXTRUDED STRUCTURE

- For use with CRL TAPER-LOC® System
- 50% faster to install than alternatives
- Saves Time & Money The horizontal TAPER-LOC® design allows the system to be adjusted, dismantled and re-set
- 8B base shoes are suitable for 12mm, 15mm, and 19mm monolithic toughened glass
- 9BL base shoes are suitable for 17.52mm, 21.52mm and 25.52mm laminated toughened glass
- Can be clad in 6 standard architectural finishes
- Also available in satin anodised and brushed nickel finishes no need for cladding!
- Bottom and side drilled base shoe available
- Only laminated system pursuing ICC-ES approval



Removal Tool compresses the Tapers together to lock the glass in place

TAPER-LOC® Tapers insert into the Aluminium Base Shoe



CONFORMS TO BS 6180: 2011




VEW HARDON VED



NOW 30%

LIGHTER

CRL TAPER-LOC® Frameless Glass Balustrade System



The process of installing Glass Balustrades is now quick and easy with CRL's new and innovative TAPER-LOC® system.

TAPER-LOC® has a unique design that lets you apply precision tension to lock it in place, securing the glass in your aluminium base shoe without the use of messy cement. Your installation time is reduced by up to 50% while still exceeding code standards.



Adhere the L-Setting Blocks to the bottom of the glass panel.



Insert the Taper set half way down into the Base Shoe as shown, opposite the L-Setting Block, and then squeeze the Tapers together finger tight.



Place Installation/Removal Tool into position onto the Tapers and push them down into the Base Shoe.



Crank the Torque Wrench until the wrench clicks and breaks for a few degrees, letting you know the Tapers are locked to the correct measured torque.



Conforming to Building Standards Across Europe

At CRL, we are committed to the testing and development of all of our products.

All CRL TAPER-LOC® Systems are independently tested to meet British, German, French and US Standards. We have solutions up to and including 3kN load tests.

Watch the video of our test in action at: www.taper-loc.co.uk/testrig



CRL Balustrade Test Rig







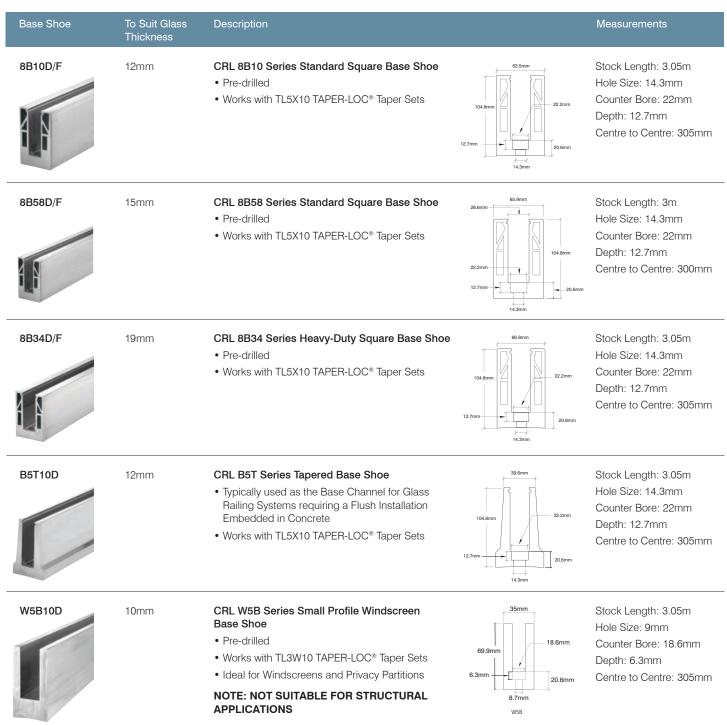
Our project testing facilities available upon request. Certificates available at www.taper-loc.co.uk

Contact Technical Sales on freephone 00 800 0421 6144



CRL TAPER-LOC® Frameless Glass Balustrade System

Monolithic Toughened Glass



Base Shoe codes end with either 'D' or 'F' to determine Surface or Side Mounted.

D = Surface Mounted Base Shoe

F = Side Mounted Base Shoe

NOTE: Undrilled and fascia drilled base shoe available and in stock - contact Technical Sales for details. Minimum order: 1 each. All Base Shoe can be combined for quantity pricing. Must ship common carrier. Stock lengths have a tolerance of plus or minus 19mm.



Laminated Toughened Glass

Base Shoe	To Suit Glass Thickness	Description		Measurements
L56S10D/F	13.52mm	 Pre-drilled Works with LTL96X TAPER-LOC® Taper Sets 	73mm 34.9mm 120.6mm 12.7mm 14.3mm	Stock Length: 3.05m Hole Size: 14.3mm Counter Bore: 22mm Depth: 12.7mm Centre to Centre: 305mm
9BL68D/F	17.52mm		77mm 39mm 121mm 31.7mm 20.6mm	Stock Length: 3m Hole Size: 20mm Counter Bore: 31.7mm Depth: 12.7mm Centre to Centre: 305mm
9BL21D/F	21.52mm	 Pre-drilled Works with LTL10X TAPER-LOC® Taper Sets 	121.0mm 121.0mm 12.7mm 20.0mm	Stock Length: 3m Hole Size: 20mm Counter Bore: 31.7mm Depth: 12.7mm Centre to Centre: 300mm
9BL25D/F	25.52mm		12.7mm 12.7mm 20.6mm 20.0mm	Stock Length: 3m Hole Size: 20mm Counter Bore: 31.7mm Depth: 12.7mm Centre to Centre: 300mm

Base Shoe codes end with either 'D' or 'F' to determine Surface or Side Mounted.

D = Surface Mounted Base Shoe

F = Side Mounted Base Shoe


NOTE: Undrilled and fascia drilled base shoe available and in stock - contact Technical Sales for details. Minimum order: 1 each. All Base Shoe can be combined for quantity pricing. Must ship common carrier. Stock lengths have a tolerance of plus or minus 19mm. CRL advise against pre-drilling the substructure prior to installation of base shoe.



Gasket Retention Groove Secures the Top Rubber in the Base Shoe

For Information on Cladding, Gaskets, Taper options, End Caps and Tools please see **www.taper-loc.co.uk** or request our TAPER-LOC brochure

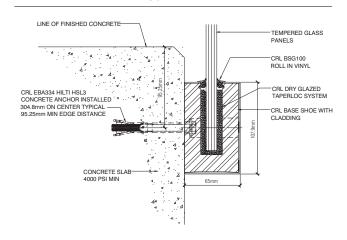
CRL Glass Hardware



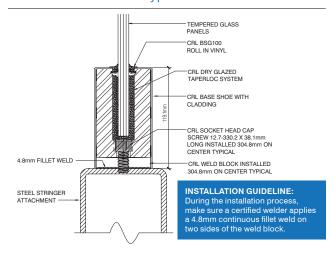
Concrete Substrate Typical Surface Mount Detail

TEMPERED GLASS PANELS CRI. BSG100 ROLL IN VINYL CRI. DRY GLAZED TAPERLOC SYSTEM CRI. BASE SHOE WITH CLADDING CRI. BASE SHOE WITH CLADDING CONCRETE SLAB 4000 PSI MIN CRI. BA334 HILTI HSL3 CONCRETE ANCHOR INSTALLED 30.48mm ON CENTER TYPICAL 90.28mm MIN EDGE DISTANCE

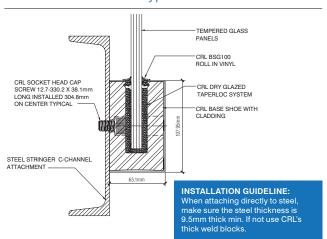
Concrete Substrate Typical Fascia Mount Detail



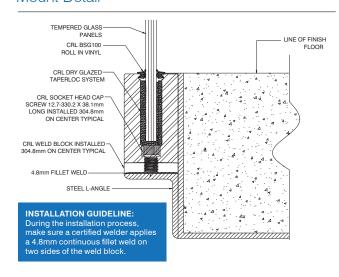
Steel Tube Substrate Typical Surface Mount Detail



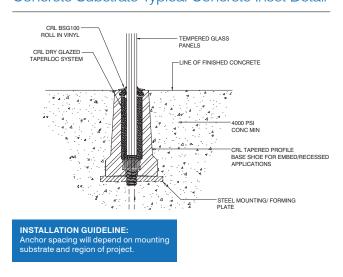
Steel Tube Substrate Typical Fascia Mount Detail



Steel L-Angle Substrate Typical Surface Mount Detail




Concrete Substrate Typical Concrete Inset Detail



CRL Glass Hardware

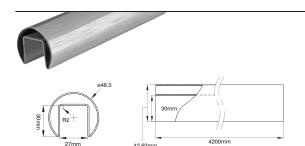
CRL Cap Rails

For vinyl inserts see page 34



CAT. NO.

DESCRIPTION



EUGR20BS

Brushed Stainless Steel - 3m Length

EUGR20BS14

Brushed Stainless Steel - 4.2m Length

EUGR20PS

Polished Stainless Steel - 3m Length

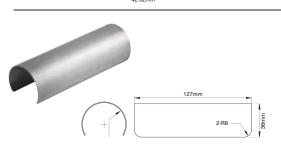
EUGR20PS14

Polished Stainless Steel - 4.2m Length

48.3mm Diameter Cap Rail

- For 12mm to 25.52mm glass with silicone
- 316 stainless steel
- · Connects to a variety of fabricated corners and end caps



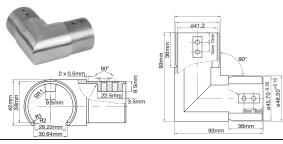


EUGR20CSS

Brushed Stainless

48.3mm Diameter Internal Connector

- Used with 48.3mm cap rail
- 316 grade stainless steel



EUGR20HBS

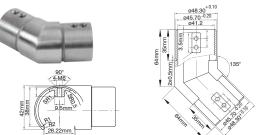
Brushed Stainless Steel

EUGR20HPS

Polished Stainless Steel

48.3mm Diameter 90° Corner

- Used with 48.3mm cap rail
- 316 grade stainless steel
- Available in brushed and polished stainless steel



EUGR20H3BS

Brushed Stainless Steel

EUGR20H3PS

Polished Stainless Steel

48.3mm Diameter 135° Corner

- Used with 48.3mm cap rail
- 316 grade stainless steel
- Available in brushed and polished stainless steel



EUGR20ECPS

Polished

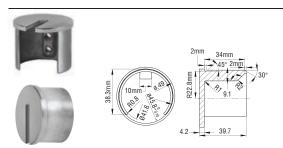
Stainless Steel

EUGR20ECBS

Brushed Stainless Steel

48.3mm Diameter End Cap

- Used with 48.3mm cap rail
- 316 grade stainless steel
- Available in brushed and polished stainless steel
- Polished Stainless Steel comes with fixing screws



EUGR20SECBS

Brushed Stainless Steel

EUGR20SECPS

Polished Stainless Steel




48.3mm Diameter Securing End Cap

- Used with 48.3mm cap rail
- 316 grade stainless steel
- Available in brushed and polished stainless steel
- · Comes with fixing screws

CRL Cap Rails

For vinyl inserts see page 34



CAT. NO.

DESCRIPTION

EUL10BS

Brushed

Stainless Steel

EUL10PS

Polished Stainless Steel

3m Cap Rail

- 32mm x 32.5mm x 2.5mm
- Sold per 3 metre length
- To be used with 12mm to 21.52mm glass only
- 316 grade stainless steel





27.5mm

EUL10CSS

Brushed Stainless Steel

Connectors

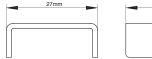


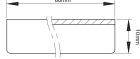






316 grade brushed stainless steel internal connector sleeve to be used with EUL10BS and EUL10PS cap rail





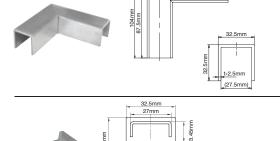
EUL10HBS

Brushed Stainless Steel

EUL10HPS Polished Stainless Steel

90° Corner

- 32mm x 32.5mm x 2.5mm
- To be used with 12mm to 21.52mm glass only
- 316 grade stainless steel



EUL10ECBS

Brushed

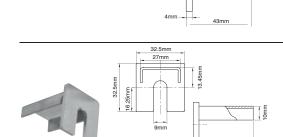
Stainless Steel

EUL10ECPS

Polished Stainless Steel

End Caps

- 32mm x 32.5mm x 2.5mm
- To be used with 12mm to 21.52mm glass only
- 316 grade stainless steel



EUL10SECBS

Brushed

Stainless Steel

EUL10SECPS

Polished Stainless Steel

Securing End Caps

- 32mm x 32.5mm x 2.5mm
- To be used with 12mm to 21.52mm glass only
- 316 grade brushed stainless steel

Vinyl Inserts

For use with EUGR20 and EUL10 Cap Rails on pages 32 & 33

CAT. NO.

EUGR5PV 3m Length

EUGR5PV14 4.2m Length

DESCRIPTION

Vinyl Insert for 12mm Glass

- Sold per 3m or 4.2 metre length
- Used with 48.3mm cap rail for 12mm glass
- Cap rail vinyl



EUGR6PV 3m Length

EUGR6PV14 4.2m Length

Vinyl Insert for 15mm Glass

- Sold per 3m or 4.2 metre length
- Used with 48.3mm cap rail for 15mm glass
- Cap rail vinyl



EUGR7PV

3m Length

EUGR7PV14 4.2m Length

Vinyl Insert for 19mm Glass

- Sold per 3m or 4.2 metre length
- Used with 48.3mm cap rail for 19mm glass
- Cap rail vinyl



EUGR56PV

3m Length

EUGR56PV14

4.2m Length

Vinyl Insert for 13.52mm Glass

- Sold per 3m or 4.2 metre length
- Used with 48.3mm cap rail
- Cap rail vinyl



EUGR68PV

3m Length

EUGR68PV14

4.2m Length

Vinyl Insert for 17.52mm Glass

- Sold per 3m or 4.2 metre length
- Used with 48.3mm cap rail
- Cap rail vinyl



EUGR21PV

3m Length

EUGR21PV14

4.2m Length

Vinyl Insert for 21.52mm Glass

- Sold per 3m or 4.2 metre length
- Used with 48.3mm cap rail
- Cap rail vinyl

Contact Cement

CAT. NO. **DESCRIPTION** 32629 CRL Loctite® Metal Contact Cement Contact Cement • The strength of an epoxy and the speed of an instant adhesive 7649 • Permanently bonds cap rails, hand rails, and their accessories with superior strength holding power up to 4,900psi 60 Second Primer • Offers handling strength in 60 seconds, full cure in 24 hours CRL Loctite® 60 Second Primer for Metal Contact Cement • Use with Cat. No. 32629 for 60 second activation • Single component non-CFC solvent based surface activator CRL Clear Loctite® Poxy-Pak™ Two-Part Epoxy 81120 • Pre-measured resin and hardener for easy application, consistent strength • Resealable - no waste • Bonds virtually any material

Expanding Cement

	CAT. NO.	DESCRIPTION
	KWX25	CRL Kwixset® Expanding Cement
	11.3kg	 Kwixset® for exterior and interior applications
	KWX50	 Great for setting core mount stanchions for vertical posts
	22.6kg	 Expand as they set
- KVW/IXSET		 Fast setting, they will not shrink or crack when used as directed
- Constitution of the last of		Just mix with water
AND THE PARTY OF T		 No shrinking and cracking

	CAT. NO.	DESCRIPTION
	EURTV408C Clear	CRL Neutral Cure Low Modulus Silicone
	EURTV408W White	 Low odour, neutral cure formula
	EURTV408BL Black	 Compatible with insulating glass glazing
The state of the s	EURTV408BR Brown	 Excellent adhesion to most surfaces
Construction Scotters	EURTV408G Grey	Low modulus
Coentrative	EURTV408A Anthracite	 High grade formula - low shrinkage
	EURTV408R Rosewood	 300ml cartridge, 12 per case
		 Special countertop display box
	ANTI-FUNGAL	Conforms to ISO 11600

CRL Juliette Balcony System



CAT. NO.

EUGR20JBS

Brushed Stainless Steel

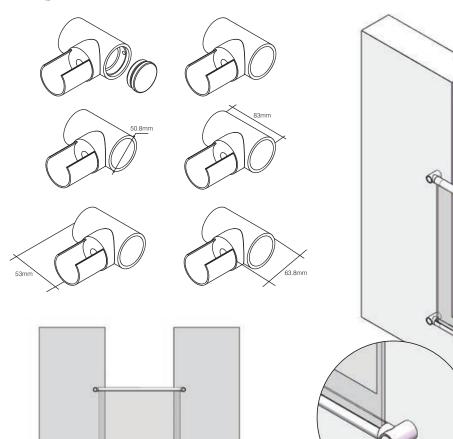
EUGR20JPS

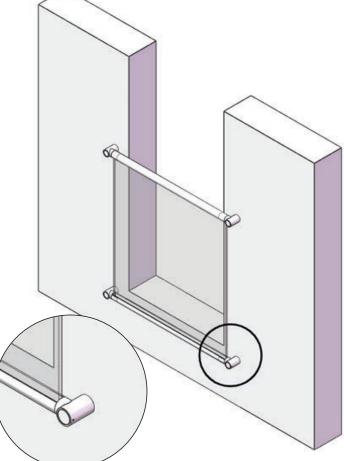
Polished Stainless Steel

DESCRIPTION

CRL Juliette Balcony Connector

- For use with the 48.3mm EUGR20 Cap Rail
- 316 Grade Stainless Steel
- Tested to a width of 2400mm certificate available
- Single pane of glass must be used for all widths of Juliet Balconies when using these products





90mg 42.62mm 4200mm

EUGR20BS

Brushed Stainless Steel 3m Length

EUGR20BS14

Brushed Stainless Steel 4.2m Length

EUGR20PS

Polished Stainless Steel 3m Length

EUGR20PS14


Polished Stainless Steel 4.2m Length

48.3mm Diameter Cap Rail


- For 12mm to 25.52mm glass
- Brushed stainless steel finish
- Connects to a variety of fabricated corners and end caps



For Vinyl Inserts please see page 34



CRL Frameless Windscreen Clamp System



- Also known as spigots
- Gives an 'all-glass' frameless look
- Great for pool fencing, balcony, and deck applications
- Available in two standard architectural finishes
- 316 alloy and duplex 2205 marine grade finishes
- Designed for 12mm toughened glazing

Our Frameless Windscreen Clamps, which are also known as spigots, provide a break from the wind using an almost invisible "frameless" look. No vertical posts are used between the panels of glass; they are solely supported from the bottom by these high strength stainless steel clamps.



CODE

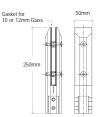
DESCRIPTION



AFWC1 Brushed Stainless

AFWC6 Polished Stainless CRL One-Piece Core Mount Clamp

• 30mm rod easily inserts into core-drilled hole

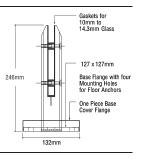


AFWC1SBSBrushed Stainless

AFWCC1SPS
Polished Stainless

One-Piece Bevelled Surface Mount Clamp

New, easy to install surface mount design





CODE

DESCRIPTION

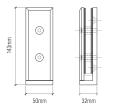


AFWC2 Polished Stainless

AFWC7 **Brushed Stainless**

Two-Piece Side Mount Clamp

• Mounts on face of wall or planter box



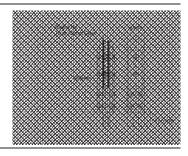


AFWC3 **Brushed Stainless**

AFWC8 Polished Stainless

CRL Three-Piece Core Mount Clamp

• 16mm rod easily inserts into core-drilled hole






AFWC4 Brushed Stainless

CRL Two-Piece Core Mount Round Clamp

• Duplex 2205 grade stainless has higher corrosive resistance



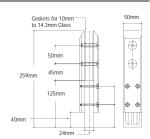


DFWC3

Brushed Stainless

CRL Three-Piece Core Mount Clamp

• Duplex 2205 grade stainless has higher corrosive resistance





AFWC4SBS

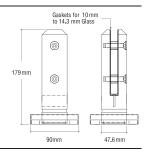
Brushed Stainless

AFWC4SPS

Polished Stainless

CRL One-Piece Low Profile Surface Mount Clamp

• New, easy to install surface mount design





AFWC1G Fits AFWC1

AFWC6G Fits AFWC6


AFWC3G Fits AFWC3

AFWC8G Fits AFWC8

CRL Garnish Rings for Windscreen Clamps

• Garnish rings easily slip over the frameless windscreen clamp

CRL ARS Aluminium Railing System





CRL's high quality commercial or residential Aluminium Railing Systems are manufactured from extruded aluminium frames utilising toughened glass or aluminium pickets.


Our railing systems provide superior colour retention, impact and weather resistance in any environment.

For more information call FREE on

00 800 0421 6144

f: 00 800 0262 3299

CRL ARS Aluminium Railing System



Aluminium Railing Systems

- 60.3mm square posts available
- · Available from stock in black, white and silver.
- · Custom finishes also available

Design Options

- Exterior and interior hand use
- Infill panel options: aluminium pickets, aluminium pattern panels, clear or coated structural glass, or stainless steel cable
- Custom gates
- ADA compliant grab rails
- Attractive low-voltage, post mounted lighting system for our railing systems. Using a safe, 12 volt power source, these lights provide a subtle glow that is sure to enhance any balcony environment. Contact CRL Technical Sales for further information.

Component Features and Benefits

- Innovative design details for standard or custom applications
- Extruded aluminium for durability, weather resistance, and low maintenance
- Heavy gauge materials and steel embeds for strength
- Uses 6mm to 12mm toughened glass for safety and impact resistance
- 6mm and 10mm using gasket. 12mm using wet glaze



Colour Selection

- Tough, powder-coated or optional kynar paint colours for superior colour retention and weather resistance
- Special coating for resistance to salt water corrosion

Standard Colours

- In-house factory applied
- Baked on TGIC polyester powder coat paint system
- · Excellent weather resistance and durability
- Meets AAMA 2603-98 specifications

Additional Colour Options

- A variety of textured and performance enhanced powder coat paint systems
- Custom colour matching
- All paint systems will be applied over state-of-the-art chromate pre-treatment

Stock and custom finishes are shown below with their colour codes. Add the chosen colour code to a Cat No to complete your product code.

Note: Colours shown are representative only, and may vary slightly from actual gloss, colour, and texture. If colour match is critical, please contact Technical Sales for additional information.

Stocked Finishes







Sky White - Gloss

CODE BL

Silver - Metallic CODE S

Custom finishes (available on request)











Oyster White - Gloss CODE OW

Bronze - Matte Agate

Agate Grey - Gloss
CODE AGY
Beige Grey - Gloss
CODE BGY

Unfinished Chromate
CODE CRM

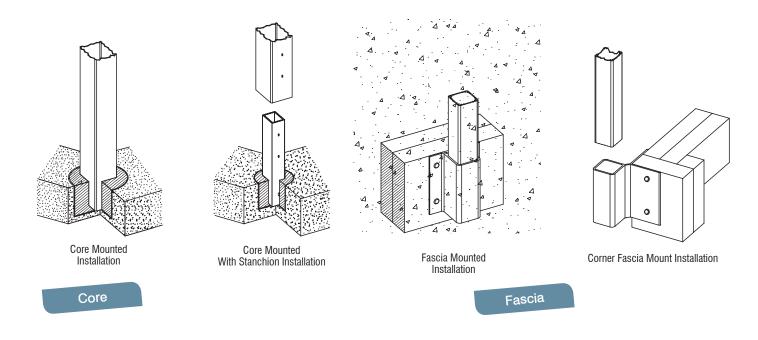
CRL ARS Aluminium Railing System Mounting Options

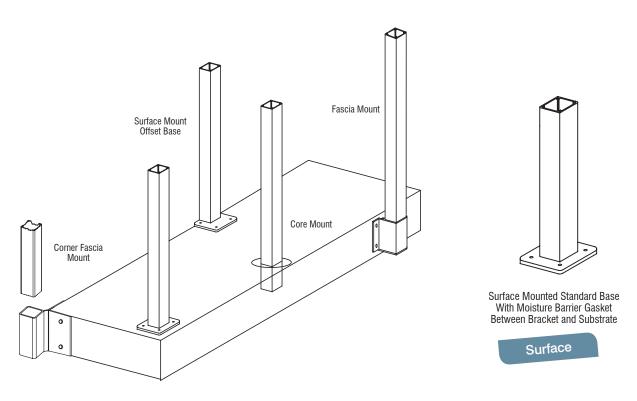
One benefit of the ARS System is that it attaches to just about any substrate with our standard Surface Mount Base Plates. However, you do have additional mounting options, as illustrated below.

Our specially formulated coatings are designed to resist the corrosive effects of salt water, providing a permanent, worry-free addition to your building.

The CRL Aluminium Railing System is designed to meet all Guard Rail Safety Codes, and with so many options, there is a railing system for every application.

Typical Mounting Options





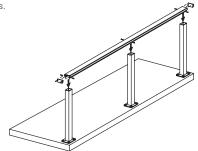
Basic Installation Instructions

1. Post Installation

Install End and Corner Posts first, then continue with Intermediate Posts. Be sure to place Stainless Steel Washers under the Bolts so that the Bolt Cover Buttons can be attached. Ensure that Posts are plumb and level. NOTE: When installing Post on top of concrete, brick, masonry, or stucco, always make sure to install the Moisture Barrier Gasket between the substrate and the Bottom Plate.

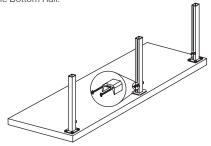
2. Cap Rail Installation

Measure and cut the Cap Rail to length. Attach the Cap Rail to the Posts using Self Tapping Screws. Install the End Caps with provided screws.



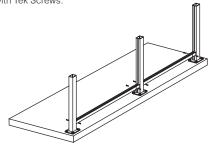
3. Rail Connecting Blocks

Install the Rail Connecting Blocks onto the Posts using the Self Tapping Screws provided. These Blocks are used to support the Bottom Rail.



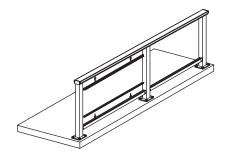
4. Top Rail Infill and Bottom Rail

Cut Top Rail Infill and Bottom Rail to length. Snap fit the Top Rail Infill into the Top Cap Rail. Mount the Bottom Rail onto the Blocks and secure with Tek Screws.



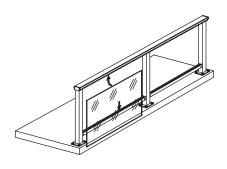
5. Vinyl Installation (Glass Panels Only)

Snap fit Top Vinyl into Top Cap Rail insert. Snap fit Bottom Vinyl into Bottom Rail.



6. Glass Installation (Glass Panels Only)


Push Glass up into the Vinyl. Align Glass with Bottom Vinyl and push down into Vinyl. Align Glass horizontally.



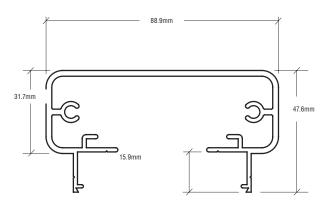
7. Picket Installation

Follow above steps 1, 2, and 3 only. Screw
Pickets to the Top Cap Infill and the Bottom
Rail. Snap fit top into Top Rail and install
Bottom Rail over Blocks. Secure Bottom Rail to
Blocks with Tek Screws.

CRL ARS 200 Series Railing System











200 Series Top Rail

Cat. No. 2TR241XX

Glass Infill

Cat. No. 1FGLSXX

Top Glazing Vinyl Cat. No. 14TV (6mm) or 38TV (10mm)

60.3mm Square Post Cat. No. P241

Bottom Glazing Vinyl Cat. No. 14BV (6mm) or 38BV (10mm)

200 Series Bottom Rail Cat. No. BRGLSXX

Rail Connecting Block Screws Cat. No. RCBS

Rail Connecting Block
Cat. No. RCB2

127mm Square Base Plate Cat. No. BP5

Moisture Barrier Gasket Cat. No. BPG1BL

200 Series

Our 200 Series Railing System uses a continuous flat top rail, which helps achieve a modern look. While most companies in the industry offer very typical top rails, the 200 Series maintains an extremely low profile while outperforming competitive systems for strength and durability. At 47.6mm it has the lowest profile of all the top rails.

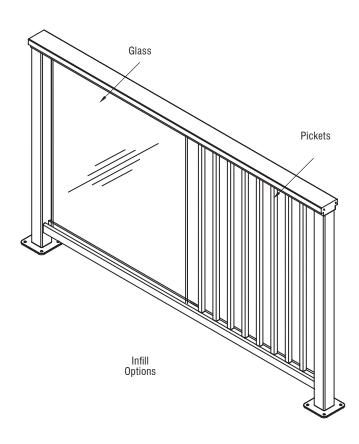
NOTE: As good as the 200 Series is, you cannot use it for a stair application where railing is required. The top cap is too wide in cross section to achieve the status of a hand rail. This being the case, you must use our 100 Series for the stair portion of the job. Contact CRL Technical Sales for further information.

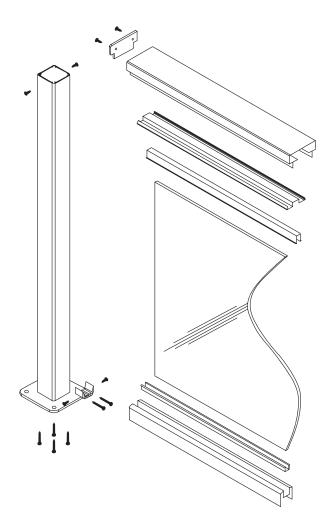


- · 6005-T5 aluminium alloy
- Standard rail heights are 914mm, 1066mm and 1219mm. Custom rail heights also available
- · 60.3mm square aluminium post
- Infill panel options: 6mm or 10mm glass (not supplied by CRL), 19mm square or round profile aluminium picket panels
- Also 12mm glass when used with wet glaze method 6mm and 10mm using gasket
- · Deck (top) mount or fascia mount applications available
- · Core mount applications also available
- · Can be fabricated with custom gates
- · Exterior and interior applications
- · A.D.A. compliant guard rails
- 1524mm recommended post spacing

Infill Options

CRL offers glass Infill Panel System or the Picket style shown below.



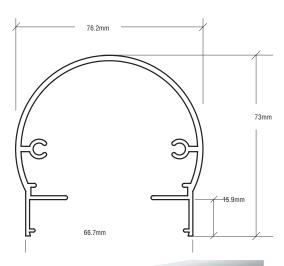


CRL ARS 300 Series Railing System

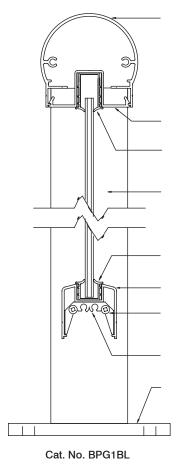


300 Series

Top Rail







300 Series Top Rail Cat. No. 3TR241

Glass Infill
Cat. No. 1FGLS
Top Glazing Vinyl
Cat. No. 14TV (6mm)
or 38TV (10mm)

60.3mm Square Post

Bottom Glazing Vinyl Cat. No. 14BV (6mm) or 38BV (10mm) 300 Series Bottom Rail

Cat. No. BRGLS

Rail Connecting Block Screws Cat. No. RCBS

Rail Connecting Block Cat. No. RCB2

127mm Square Base Plate **Cat. No. BP5**

Moisture Barrier Gasket

300 Series

The 300 Series offers the largest profile of all our top rails. At 73mm high the 300 Series offers a stylish and continuous large round top rail, while maintaining the strength and durability of all of our Aluminium Railing Systems.

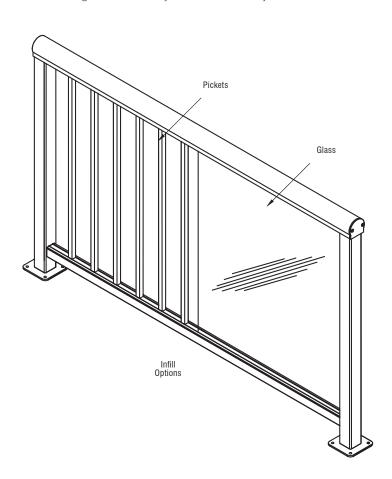
NOTE: You cannot use the 300 Series for a stair application where railing is required. The top cap is too wide in cross section to achieve the status as a hand rail. You must use our 100 Series for the stair portion of the job. Contact CRL Technical Sales for further information.

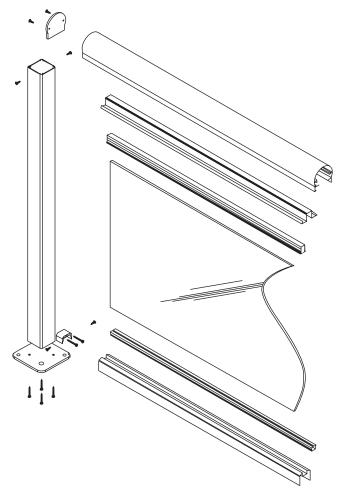


- 6005-T5 aluminium alloy
- Standard rail heights are 914mm, 1066mm and 1219mm. Custom rail heights also available
- 60.3mm square aluminium post
- Infill panel options 6mm or 10mm glass (not supplied by CRL), 19mm square or round profile aluminium picket panels, stainless steel cable, or decorative cast panels
- Also 12mm glass when used with wet glaze method 6mm and 10mm using gasket
- Deck (top) mount or fascia mount applications
- Core mount applications also available
- · Exterior and interior applications
- Can be fabricated with custom gates
- · A.D.A. compliant guard rails
- 1524mm recommended post spacing

Infill Options

CRL offers glass Infill Panel System or the Picket style shown below.







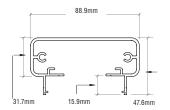
CODE

DESCRIPTION



200 Series Top Rail

- Designed to accommodate 19mm pickets or 6mm to 12mm* toughened glass
- * 12mm glass only if wet glazed. 6 and 10mm using gasket.






300 Series Top Rail

- For use with 19mm pickets or 6mm to 12mm* toughened glass
- * 12mm glass only if wet glazed. 6 and 10mm using gasket.



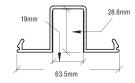
CRL Top Rail Infills





Top Rail Infill for Glass

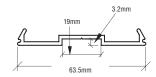
- Easily snap into the underside of the top rail
- For use with 19mm Pickets or 6mm to 12mm* toughened Glass
- $^{f \star}$ 12mm glass only if wet glazed. 6 and 10mm using gasket.





Top Rail Infill for Pickets

- Easily snap into the underside of the top rail
- For use with 19mm square or round pickets Also available pre-punched for pickets.



CRL Glazing Vinyl



14TV

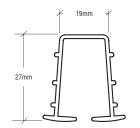
Top Vinyl for 6mm Thick Glass

38TV

Top Vinyl for 10mm Thick Glass

Glazing Vinyl Top

- Rigid glazing vinyl is designed to snap in before the glass is installed
- Two sizes for use with 6mm or 10mm thick toughened glass





14BV

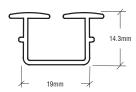
Bottom Vinyl for 6mm Thick Glass

38RV

Bottom Vinyl for 10mm Thick Glass

Glazing Vinyl Bottom

- Rigid glazing vinyl is designed to snap in before the glass is installed
- Two sizes for use with 6mm or 10mm thick toughened glass



CRL End Caps for 200 and 300 Series Rails

XX = Colour Code. Refer to page

CODE

200 Series

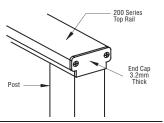
DESCRIPTION

43 for colour range and codes

2DECXX

Decorative End Caps

- Countersunk for end cap screws
- · Matches contours of top rail
- ECS1 screws sold separately

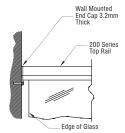


2WECXX

200 Series

Wall Mount End Caps

- Countersunk for end cap screws
- Designed for wall mounting the top rail
- ECS1 screws sold separately

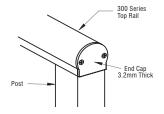


3DECXX



Decorative End Caps

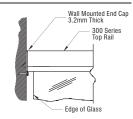
- Countersunk for end cap screws
- · Matches contours of top rail
- ECS1 screws sold separately



3WECXX

Wall Mount End Caps

- Countersunk for end cap screws
- Designed for wall mounting the top rail
- ECS1 screws sold separately



CRL 90 Degree Horizontal Corners

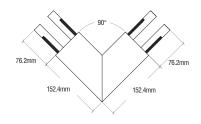
300 Series

2TRHXX




CRL 200 Series 90 Degree Horizontal Corners

- · Welded and finished
- · Matches shape of top rail
- Includes aluminium connector splice plates
- 6005 Alloy aluminium/T5 temper
- Custom angle corners also available

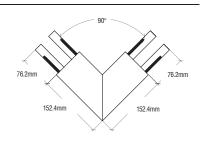


3TRHXX



CRL 300 Series 90 Degree Horizontal Corners

- · Welded and finished
- Matches shape of top rail
- Includes aluminium connector splice plates
- 6005 Alloy aluminium/T5 temper
- Custom angle corners also available



CRL 135 Degree Horizontal Corners

CODE

DESCRIPTION

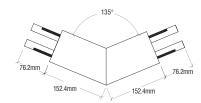


2TRH3XX



CRL 200 Series 135 Degree Horizontal Corners

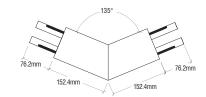
- · Welded and finished
- · Matches shape of top rail
- · Includes aluminium connector splice plates
- 6005 Alloy aluminium/T5 temper
- · Custom angle corners also available





CRL 300 Series 135 Degree Horizontal Corners

- · Welded and finished
- Matches shape of top rail
- Includes aluminium connector splice plates
- 6005 Alloy aluminium/T5 temper
- Custom angle corners also available

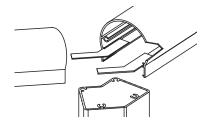


CRL Corner Brackets



135 Degree Corner Bracket

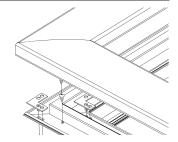
- For use with 200 and 300 Series
- Designed to fit underneath our top rails.
- Brackets are held in place with four Cat. No. TEK1 self-tapping tek screws
- Aluminium brackets are concealed under the top rail to connect corners.





90 Degree Corner Bracket

- For use with 200 and 300 Series
- Designed to fit underneath our top rails.
- Brackets are held in place with four cat. No. TEK1 self-tapping tek screws
- Aluminium brackets are concealed under the top rail to connect corners.



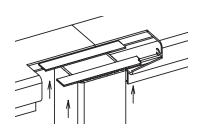
CRL Splice Plates



TCP1

CRL Splice Plates for Rails

- For use with 200 and 300 Series
- Aluminium splice plates fit under top rail to splice top rails together over a post
- Plates are held in place with two self-tapping screws (Cat. No. TEK1)
- Two plates are required at each splice point



CRL Adjustable Fastening Plates



CB350L

Left Hand Plate

CB350R

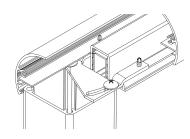
Right Hand Plate (not shown)

CBS1

19mm Screw

CRL Adjustable Fastening Plates for Top Rails

- For use with 200 and 300 Series
- Aluminium plates attach to top of vertical post then to top rail
- No exposed screws design



CRL Horizontal Mid Rail and Infill for Glass

XX = Colour Code. Refer to page 43 for colour range and codes

CODE

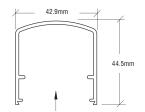
MR1XX

DESCRIPTION

CRL Horizontal Mid-Rail



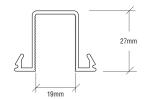
- For use with 200 and 300 Series
 - Designed to accommodate 6mm to 12mm glass or 19mm square pickets. 6 and 10mm using gasket. 12mm glass when used with wet glaze method
 - Custom powder coat colours also available
 - Designed to be anchored between posts using RCB2 mounting blocks



MR1FXX

CRL Horizontal Snap-In Infill for Glass

- Designed to accommodate 6mm to 12mm glass. 6 and 10mm using gasket. 12mm glass when used with wet glaze method
- Designed to be anchored between posts using RCB2 mounting blocks
- Custom powder coat colours also available
- Snaps in from the underside of the horizontal mid-rail



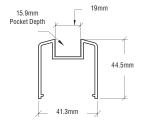
CRL Bottom Rails



BRGLSXX

CRL Bottom Glass Rail

- For use with 200 and 300 Series
- Bottom rail designed to accommodate 6 to 12mm toughened glass. 6 and 10mm using gasket. 12mm glass when used with wet glaze method

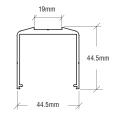




BRPKTXX

CRL Bottom Picket Rail

- For use with 200 and 300 Series
- Designed to accommodate 19mm square or round pickets
- Optional bottom rail filler available



BRF241XX

CRL Standard Bottom Rail Filler



- Works with bottom rail for glass or bottom rail for pickets
- · Also works with horizontal mid rails



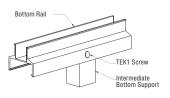
CRL Intermediate Bottom Support



1BSXX

CRL Intermediate Bottom Support

- For use with all of our aluminium railings
- Connects to bottom rail with two self-tapping screws (Cat. No. TEK1)



CRL Rail Connecting Blocks & Screws

CODE

DESCRIPTION



RCB2

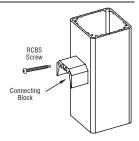
25.4mm

RCB212 305mm

RCB2241 6.12m

CRL Rail Connecting Blocks

- For use with 200 and 300 Series
- Designed for use when installing bottom rails
- Three standard lengths available





RCBS

Rail Connecting Block Screw

9502

Square insert bit for screw

TEK1

Rail Fastening Screw

ECS1

Endcap Screws

CRL Rail Connecting Block & CRL TEK Screws

- For all CRL railings
- Self-tapping
- Stainless steel

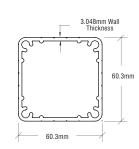




P241XX 6.12m Stock Length

CRL Posts Only

- 60.3mm square
- Use for 180 degree, 90 degree or end posts
- 6005 Alloy aluminium/T5 temper



CRL 90 Degree Fascia Mount Brackets

XX = Colour Code. Refer to page 43 for colour range and codes

CODE

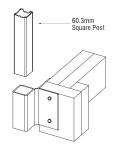
DESCRIPTION

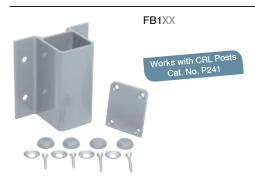


FB2XX

CRL 90 Degree Fascia Mount Brackets

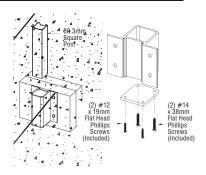
- Specifically designed for outside 90 degree fascia mount installations
- · Works with almost any deck
- 200 series only





CRL Fascia Mount Brackets

 Black, white and silver finishes available from stock - custom finishes also available. For details visit crlaurence.co.uk Available to Match All CRL Aluminium Railings Using Our 60.3mm square aluminium posts



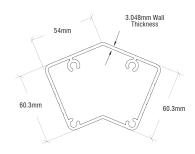
CRL 135 Degree Surface Mount Posts & Kits



P5241XX 6.12m Stock Length

CRL 135 Degree Posts Only

- Stock length you can cut to the needed size
- Black, white and silver finishes available from stock custom finishes also available. For details visit crlaurence.co.uk
- · Surface mount only



CRL Touch up Paint



SP8XX

CRL Touch-Up Paint

- Matches seven CRL powder paint colours
- Used to cover scratches or bare metal ends
- Stock colours shown below. Other colours available for custom orders.









CRL Screws, Bolts & Anchors

CODE

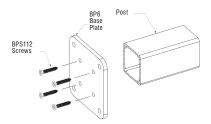
DESCRIPTION



BPS112 Base Plate Screw

CRL Base Plate Screws

- For use with all square base plates
- Stainless steel



LB350

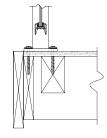
Lag Bolt 9.5mm x 88.9mm

LB600

Lag Bolt 9.5mm x 152.4mm

CRL Lag Bolts

- Attach vertical posts to a wooden substrate
- · Stainless steel





WBA14X3

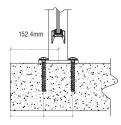
Wedge Bolt Anchor 6.3mm x 76.2mm

WBA38X4

Wedge Bolt Anchor 9.5mm x 101.6mm

CRL Wedge Bolt Concrete Anchors

- To attach vertical posts to concrete substrate
- Heat treated carbon steel





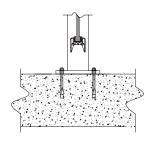


CA325

Stainless Steel Anchor 6.3mm x 82.5mm

CRL Stainless Steel Concrete Anchors

• To attach vertical posts to concrete substrate





CAT. NO. RCBS

CAT. NO. TEK1

CAT. NO. 9502

40000

RCBS

Rail Connecting Block Screw #10 x 50.8mm

Rail Fastening Screw #8 x 19mm

Square Insert Bit for Screw

ECS₁

End Cap Screws

CRL Stainless Steel Self Drilling Railing Screws

CRL Standard Square Base Plates

XX = Colour Code. Refer to page

CODE

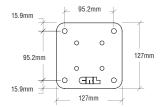
DESCRIPTION

43 for colour range and codes



CRL Square Base Plate

- For use with all standard railings
- For 60.3mm square aluminium posts
- · Complete with moisture barrier gasket

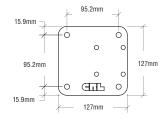




BP05XX

CRL Offset Base Plate

- For use with all standard railings
- For 60.3mm square aluminium posts
- Complete with moisture barrier gasket





BPG1BL

127mm x 127mm

BPG2BL

152mm x 152mm

BPG3BL

165.1mm x 165.1mm

CRL Moisture Barrier Gaskets for Square Base Plates

- Protects metal base plates from moisture in concrete
- Three sizes available
- · For aluminium railings and windscreens
- 3.2mm thick



PST5

Core Mount

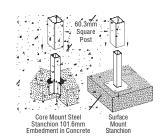
*PST5BP

Surface Mount

CRL ARS Stanchions

- · Designed for all series of CRL aluminium railings using our 60.3mm square aluminium posts
- · Stainless steel
- Stanchion height of 254mm

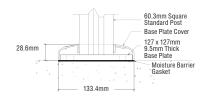
*Specify powder coat colour when ordering.



CVR5XX

CRL Aluminium Base Plate Cover

- Designed for use with our standard 60.3mm square aluminium posts and 127mm square base plates
- For surface or core mounted installations
- Custom powder coat colours also available





CRI Pickets & Picket Panels

CODE

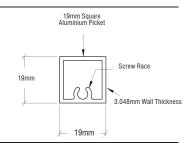
PKTS241XX

DESCRIPTION

CRL Square Pickets

- 6.12m extrusions you cut to required lengths
- · Easy to install design

Use with PKTS2 Picket Screws



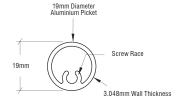
PKTR241XX



CRL Round Pickets

- 6.12m extrusions you cut to required lengths
- Easy to install design

Use with PKTS2 Picket Screws



CRL Sealants & Cements



KWX25 11.3kg **KWX50** 22.7kg

CRL Kwixset® Expanding Cement

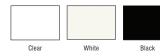
- Kwixset® for exterior and interior applications
- Great for setting core mount stanchions for vertical posts
- Expand as it sets
- Fast setting, it will not shrink or crack when used as directed
- Just mix with water to KWX50
- No shrinking and cracking



EU33SC Clear

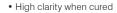
CRL Acetic Cure Silicone Sealant

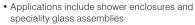
- Acetic cure formula
- Plastic cartridges with screw-on nozzles
- High modulus
- 300ml cartridge
- 12 per case
- Special countertop display box





CRL Crystal Clear Silicone







- 12 per case
- Special countertop display box





Oloui



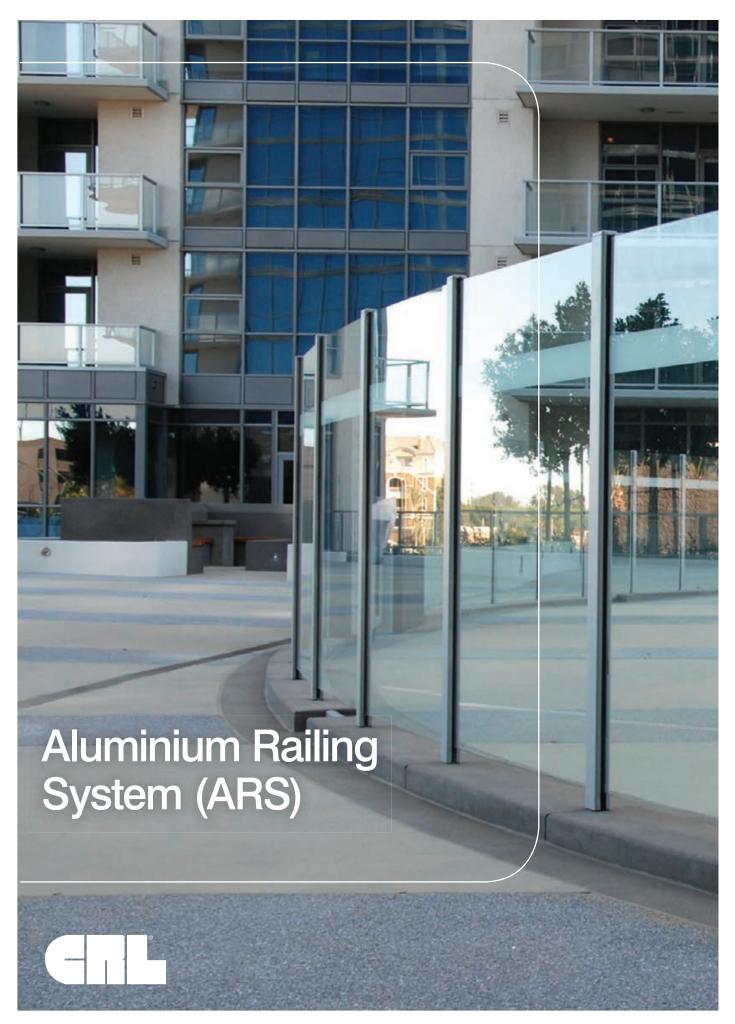
CRL Neutral Cure Low Modulus Silicone

- Low odour, neutral cure formula
- Compatible with insulating glass glazing
- Excellent adhesion to most surfaces
- Low modulus
- \bullet High grade formula low shrinkage
- 300ml cartridge, 12 per case
- Special countertop display box
- Conforms to ISO 11600





CRL AWS Aluminium Windscreen System





The AWS Aluminium Windscreen System was developed to provide an attractive, maintenance-free glass wall.
All AWS Systems can be used in conjunction with a concrete slab, block wall or individual footings.

Visual Appeal The Homeowner will love the clean look of this wall and the virtually unobstructed view it provides.

Noise Reduction The AWS System is superbly suited as a sound wall along busy streets and highways. Our system provides a much higher sound transmission rating than conventional fencing.

Maintenance The AWS System is low maintenance. All components are specially coated to prevent corrosion and ensure that the homeowner will be satisfied for many years.

Flexibility The AWS System adapts to a wide variety of terrain and wall designs. The system is ideal for pool areas, decks and balcony applications.

Integrity The AWS System has been designed to provide a safe, transparent fence during high wind conditions. All glass installed must be fully toughened to meet all safety requirements and building codes.

For more information call FREE on

00 800 0421 6144

f: 00 800 0262 3299

CRL AWS Aluminium Windscreen System




- Steel embedment keeps aluminium posts out of contact with concrete, and adds structural strength
- · Ready to install
- Low maintenance with special coating to prevent corrosion
- · Custom colours also available

Unlike other glass wind wall systems, the AWS Aluminium Windscreen System keeps all aluminium out of contact with concrete.

The AWS System was designed to be a wind wall that is very aesthetically pleasing. Because of the great design and the interaction with the steel insert, AWS has enhanced structural properties, allowing for increased height and span capabilities.

Available Post Configurations

50.8 x 66.7mm Rectangular Aluminium Windscreen Post Profiles



180 Degree Centre/ End Post Kits



90 Degree Post Kits



135 Degree Post Kits

Stock and custom finishes are shown below with their colour codes. Add the chosen colour code to a Cat No to complete your product code.

Note: Colours shown are representative only, and may vary slightly from actual gloss, colour, and texture. If colour match is critical, please contact Technical Sales for additional information.

Stocked Finishes



Sky White - Gloss





CODE S

76.2mm Round Aluminium Windscreen Post Profiles



180 Degree Centre/ End Post Kits



90 Degree Post Kits



135 Degree Post Kits

Custom finishes (available on request)



CODE OW

Bronze - Matte CODE BRZ



Agate Grev - Gloss CODE AGY





Beige Grev - Gloss Unfinished Chromate CODE BGY

CODE CRM

Additional Colour Options

- · A variety of textured and performance enhanced powder coat paint systems
- · Custom colour matching
- · All paint systems will be applied over state-of-the-art chromate pre-treatment

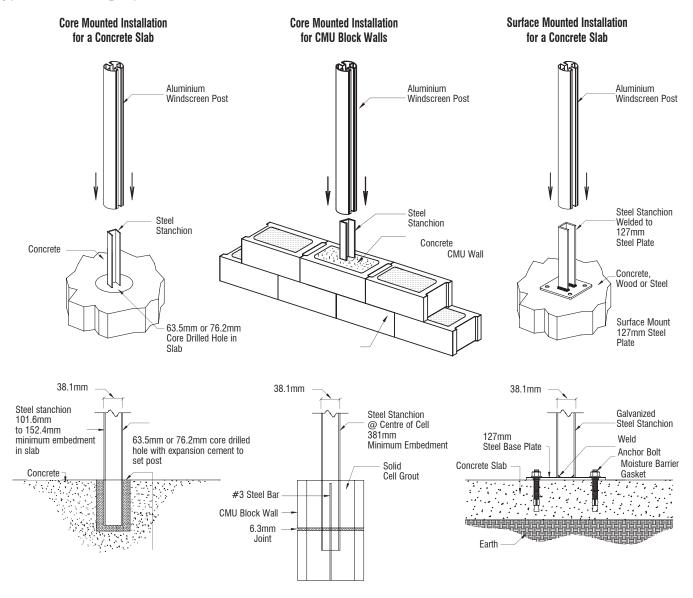
CRL AWS Aluminium Windscreen System Mounting Options



Unlike other glass wind wall systems, the AWS Aluminium Windscreen System keeps all aluminium out of contact with concrete. The lime in concrete is very corrosive to aluminium, and over time will degrade the physical properties of the components. The AWS System utilises a painted steel embedment that supports the vertical post and eliminates the possibility of damaging corrosion.

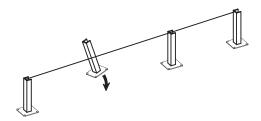
An added benefit of the steel embed is that the contractor can install the steel components early in the construction process, then install the painted aluminium post later when the chances of damage by other tradesmen are greatly reduced. These are strong attributes of the AWS System, and have a real value to the builder and homeowner.

Typical Mounting Options

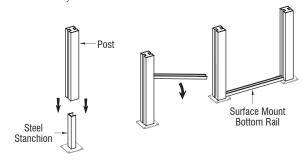


Basic Installation Instructions

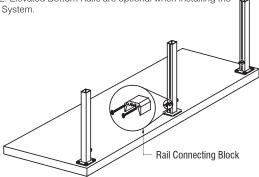
- · Core mount or surface mount the Steel Stanchions, starting with 1. the End and Corner Posts first.
 - Then run a straight line between your End Posts and/or Corner
 - Posts before you set the Intermediate Posts.
 - · Be sure the Stanchions are plumb and level.
 - Note: When surface mounting to concrete, brick, masonry, or stucco make sure to install the Moisture Barrier Gasket between the bottom plate and substrate to prevent metal corrosion.



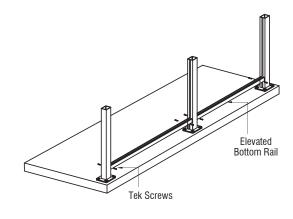
- 2a.
- Once the Steel Stanchions are installed, apply CRL 95C Silicone to the Stanchion before mounting the Post into place.
- If you are installing a Surface Mount Bottom Rail, measure and cut to the desired size, then install the Surface Mount Bottom Rail onto the substrate using CRL 95C Silicone.
- Note: Surface Mount Bottom Rails are optional when installing the AWS System.



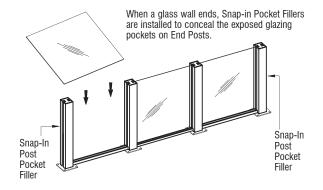
- 2b.
- If you are installing an Elevated Bottom Rail, Rail Connecting Blocks must be installed first
- Install the Rail Connecting Blocks onto the Post using Cat. No. RCBS Self Tapping Screws. These Blocks are used to support the
- NOTE: Elevated Bottom Rails are optional when installing the AWS System.



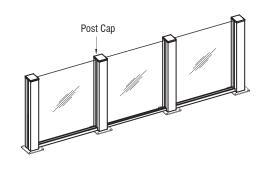
Cut Elevated Bottom Rail to length. Mount the Bottom Rail onto the 2c. Blocks and secure with Cat. No. TEK1 Tek Screws.



- 3.
- · When installing the glass panels, make sure the rigid vinyl is installed into the glass pocket before installing the panels.
- Slide the glass panels down from the top of the Post. Make sure the vinyl is lubricated to protect the vinyl from damage during installation.



- 4.
- Install Post Caps with CRL 95C Silicone.
- To protect the glass from debris over time, use CAT. No. N56025 Surface Protector to seal the glass.




CRL AWS Rectangular Posts & Kits

CODE

DESCRIPTION

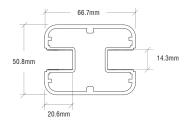
XX = Colour Code. Refer to page 43 for colour range and codes



SP194XX 6.12m

CRL AWS 50.8 x 66.7mm Rectangular 180 Degree Centre or End Post Only

- · Ready to install
- Low maintenance with special coating to prevent corrosion
- 6.12m stock length so you can cut custom heights
- · Custom colours also available



CRL AWS Rectangular 90 Degree Corner Posts & Kits




SP9194XX 6.12m

CRL AWS 50.8 x 66.7mm Rectangular 90 Degree Corner Post Only

- Ready to instal
- Low maintenance with special coating to prevent corrosion
- 6.12m stock length so you can cut custom heights
- Custom colours also available



CRL AWS Rectangular 135 Degree Corner Posts & Kits

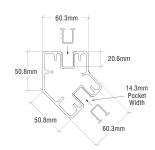


S365KXX 914mm **S485K**XX 1219mm **S605K**XX 1524mm

S725KXX 1829mm

Standard kits include post, top cap, and vinyl

- Custom colours available upon request
- Accommodates 6 to 10mm glass dry glazed with vinyl
- Accommodates 12mm glass wet glazed



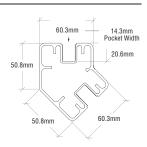


SP5241XX 6.12m


CRL AWS 50.8 x 66.7mm Rectangular 135 Degree Posts Only

CRL AWS 50.8 x 66.7mm Rectangular 135 Degree Post Kits

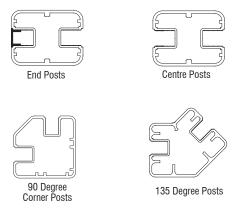
- Ready to install
- Low maintenance with special coating to prevent corrosion
- 6.12m stock length so you can cut custom heights
- Custom colours also available

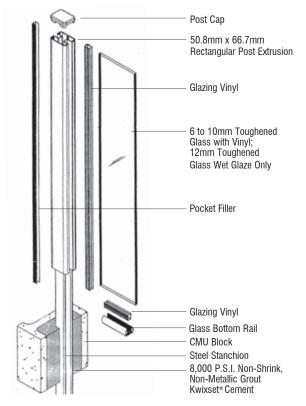


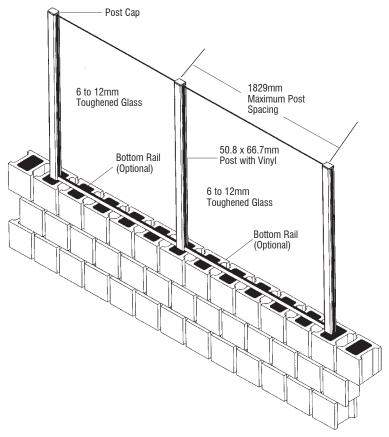
CRL AWS Rectangular Aluminium Windscreen System



- Great for pools, balconies, fencing, steps, slopes, and many other options
- Low maintenance with all components specially coated to prevent corrosion
- Will accommodate 6mm, 10mm with gasket, and 12mm wet set glazing
- · Glazing vinyl available in black colour
- Designed and engineered to meet or exceed building codes







CRL AWS Rectangular Post Caps

CODE

DESCRIPTION



Caps for 180 Degree Centre Posts or End Posts

- Ready to install
- Attaches to post using CRL's 95CBL silicone



PC135SXX

Caps for 135 Degree Posts

- Ready to install
- Attaches to post using CRL's 95CBL silicone





PC9SXX

Caps for 90 Degree Corner Posts

- Ready to install
- Attaches to post using CRL's 95CBL silicone



CRL AWS Round 180 Degree Posts & Kits

XX = Colour Code. Refer to page 43 for colour range and codes

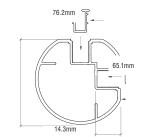
20.6mm

CODE

DESCRIPTION

RP194XX 6.12m CRL AWS 76.2mm Diameter Round 180 Degree Centre or End Post Only

- Low maintenance
- Special coating to prevent corrosion
- 6.12m stock length so you can cut custom heights
- Custom colours also available



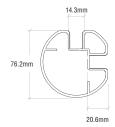
CRL AWS Round 90 Degree Corner Posts & Kits



RP9194XX 6.12m

CRL AWS 76.2mm Diameter Round 90 Degree Corner Post Only

- Ready to install
- Low maintenance
- Special coating to prevent corrosion
- 6.12m stock length so you can cut custom heights
- Custom colours also available



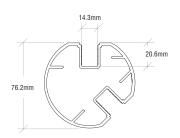
CRL AWS Round 135 Degree Corner Posts & Kits



RP5241 6.12m

CRL AWS 76.2mm Diameter Round 135 Degree Post Only

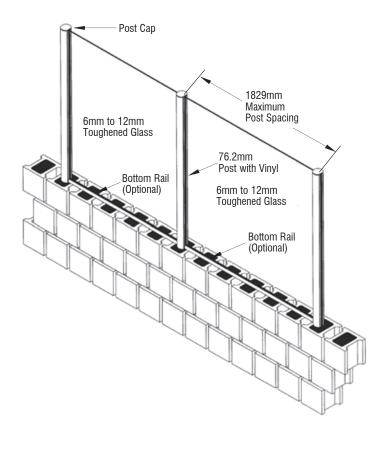
- · Ready to install
- Low maintenance
- Special coating to prevent corrosion
- 6.12m stock length so you can cut custom heights
- Custom colours also available

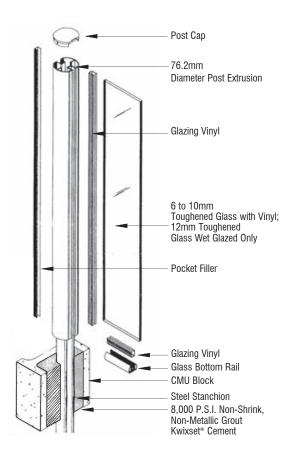


CRL AWS Round Aluminium Windscreen System



- 76.2mm diameter aluminium windscreen system for pools, balconies, fencing, steps, slopes, and many other options
- Low maintenance with all components specially coated to prevent corrosion
- Will accommodate 6mm, 10mm using gasket and 12mm wet set glazing
- 914mm, 1219mm, 1524mm, and 1829mm standard heights.
 6.12m stock lengths available
- · Glazing vinyl available in black colour
- · Designed and engineered to meet or exceed building codes













135 Degree Posts

CRL AWS Round Post Caps

CODE

DESCRIPTION

PC1RXX



• Ready to install





PC135RXX

Caps for 135 Degree Posts

• Ready to install





PC9RXX

Caps for 90 Degree Corner Posts

Ready to install



XX = Colour Code. Refer to page 43 for colour range and codes

CODE

DESCRIPTION



PST1 457mm height. Grade 50 steel. Posts up to 914mm high. 3.2mm thick

PST2 457mm height. Grade 50 steel. Posts up to 1219mm high. 6.3mm thick.

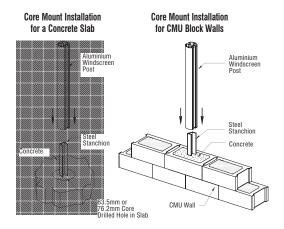
PST3 762mm height. Grade 50 steel. Posts up to 1829mm high 6.3mm thick

PST4 762mm height. 304 Grade stainless steel. Posts up to 1829mm high 3.2mm thick

PST5 1067mm height. Grade 50 steel. Call for post height info.

CRL AWS Core Mount Stanchions

- Galvanized to prevent corrosion
- Available in four different sizes for round or rectangular windscreen posts
- Available in stainless steel for coastal installations
- Fits all of our rectangular or round aluminium posts



CRL AWS Welded Steel Surface Mount Stanchions

- Mounting bases available in seven standard colours, plus unfinished chromate to match AWS posts
- 90,135, and 180 degree bases are designed for concrete or steel installations
- · Attaches to the post using our 95CBL silicone
- Galvanized and powder coated to prevent corrosion

Steel Stanchions for Post Heights up to 610mm (Stanchion height 305mm)

PSB1A For 180° Round/Rectangular Centre/End

PSB2A For 90° Round

PSB3A For 90° Rectangular Posts

PSB4A For 135° Round

PSB5A For 135° Rectangular Posts

BPG1BL Gasket

Steel Stanchions for Post Heights up to 1219mm (Stanchion height 762mm)

PSB1B For 180° Round/Rectangular Centre/End

PSB2B For 90° Round

PSB3B For 90° Rectangular Posts

PSB4B For 135° Round

PSB5B For 135° Rectangular Posts

BPG1BL Gasket

Sieer Stanichion Wilder to Steel Pase Concesse Wilder to Steel

Steel Stanchions for Post Heights up to 1829mm (Stanchion height 762mm)

PSB1C For 180° Round/Rectangular Centre/End

PSB2C For 90° Round

PSB3C For 90° Rectangular Posts

PSB4C For 135° Round

PSB5C For 135° Rectangular Posts

BPG2BL Gasket

CRL AWS Post Pocket Fillers & Vinyls

CODE

DESCRIPTION



PF36 914mm

PF48 1219mm

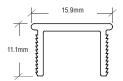
PF60 1524mm

PF72 1829mm

PF194 6.12m

CRL AWS Windscreen Post Pocket Fillers

- Ready to snap into glass pocket
- Low maintenance
- Special coating to prevent corrosion





GV36BL 914mm

GV48BL 1219mm

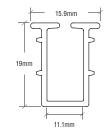
GV60BL 1524mm

GV72BL 1829mm

GV120BL 3.66m

CRL AWS Rigid Glazing Vinyl

- Black colour rigid push-in glazing vinyl for use with aluminium windscreen posts and bottom rails
- Designed to accommodate 6 to 10mm toughened glazing





BR36K 914mm

BR48K 1219mm

BR60K 1524mm

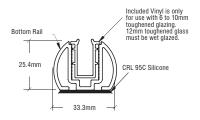
BR72K 1829mm

BR194 6.12m

CRL AWS Bottom Rail Kits With Rigid Glazing Vinyl

- Low maintenance
- Special coating to prevent corrosion
- Designed to accommodate 6mm and 10mm toughened glazing





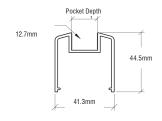
CRL AWS Glass Rails & Fillers



BRGLSXX

CRL Intermediate Bottom Glass Rail

- Bottom rail designed to accommodate 6mm to 12mm toughened glass
- 6mm and 10mm using gasket. 12mm using wet glaze

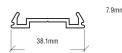


BRF241XX

CRL Standard Bottom Rail Filler

 Snaps in to conceal the underside of bottom rails and create a flush look







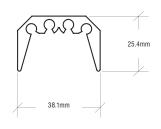
RCB2 25.4mm

RCB212 305mm

RCB2241 6.12m


CRL Rail Connecting Blocks

- For use when installing bottom rails
- Three standard lengths available





CRL Heavy Duty Standoffs




- · Complete with mounting plate
- For use with 12mm and 19mm monolithic toughened glass or 13.5mm and 21.5mm laminated toughened glass using DuPont™ SentryGlas® Interlayers
- Brushed or polished 316 grade stainless finishes available
- · Designed for steel, wood, and concrete substrates

CRL's heavy-duty, point supported Glass Rail Standoff Fittings gives the installer more adjustment during installation for those tricky job site mounting conditions. The steel back plate can be fastened directly to steel, concrete, or wood substrates and shimmed as required with blocking.



CODE

DESCRIPTION



RS0B20BS RS0B20PS

CRL Glass Rail Standoff Fittings Standard 51mm Diameter Caps

- For use with 12mm and 19mm monolithic toughened glass or 13.5mm and 21.5mm laminated toughened glass using DuPont™ SentryGlas® Interlayers
- Two 19mm diameter holes per fitting
- Full engineering data available at crlaurence.co.uk

102mm 60.3mm

RS0B25BS

CRL Glass Rail Standoff Fittings Standard 60mm Diameter Caps

- For use with 12mm and 19mm monolithic toughened glass or 13.5mm and 21.5mm laminated toughened glass using DuPont™ SentryGlas® Interlayers
- Two 19mm diameter holes per fitting
- Full engineering data available at crlaurence.co.uk



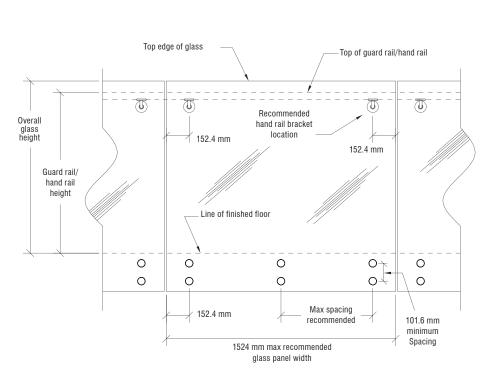


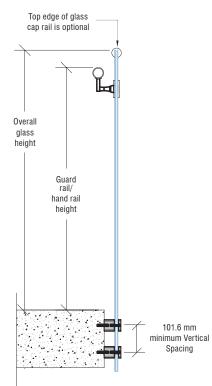




CRL Heavy Duty Standoffs







Grade 316 Stainless steel

- For use with 12mm and 19mm monolithic toughened glass or 13.5 and 21.5mm laminated toughened glass using DuPont™ SentryGlas® Interlayers
- Brushed or polished 316 grade stainless finishes available
- Designed for steel, wood, and concrete substrates
- Standard 51mm caps

These heavy-duty Rail Standoffs are designed for glass handrail or guardrail applications standard. The Standoff Fittings have a 44mm standard projection from the installed attachment point. Custom lengths and diameters are also available.









CODE

DESCRIPTION

RS0B2134BS RS0B2134PS



CRL Glass Rail Stand-off Base and Cap Standard 51mm Diameter Caps

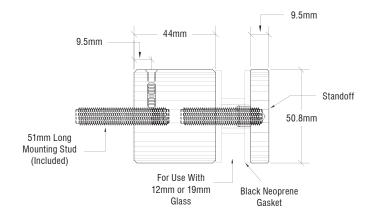
- For use with 12mm and 19mm monolithic toughened glass or 13.5mm and 21.5mm laminated toughened glass using DuPont™ SentryGlas® Interlayers
- One 19mm diameter hole per fitting
- Full engineering data available at crlaurence.co.uk

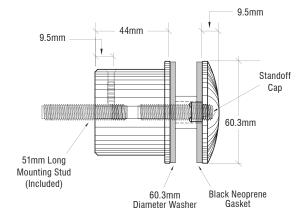
RS0B2135BS RS0B2135PS

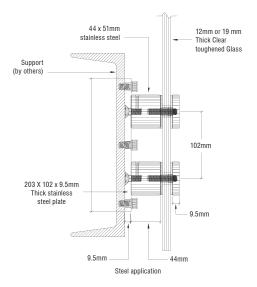


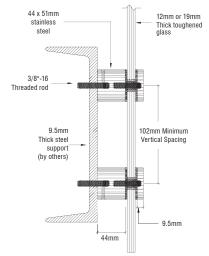
CRL Brushed Stainless Point Supported Standoff Base and Domed Cap

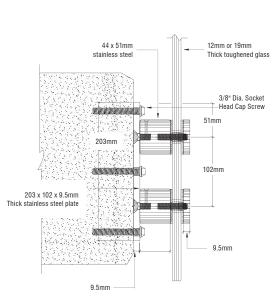
- For use with 12mm and 19mm monolithic toughened glass or 13.5mm and 21.5mm laminated toughened glass using DuPont™ SentryGlas® Interlayers
- Brushed or polished 316 grade stainless finishes available











CRL Regular Spider Fixings



Regular Fittings - up to 12mm Glass

Grade 316 Stainless steel

CODE

DESCRIPTION



FMR1BS

Brushed Stainless

FMR1PS

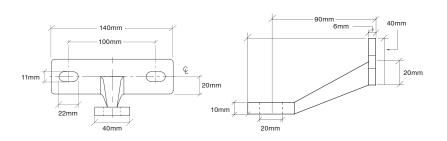
Polished Stainless

CRL Single Arm Regular Duty Wall/Fin Mount Fitting

- For use with glass up to 12mm
- Complete with hardware to mount to wall or structural fin
- 316 stainless steel







Glass attachments must be ordered separately (see page 85)





DESCRIPTION



FMR1LHBS

Brushed Stainless

FMR1LHPS

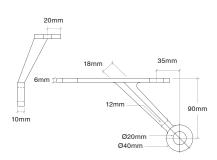
Polished Stainless

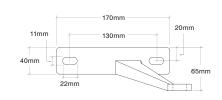


- For use with glass up to 12mm
- Complete with hardware to mount to wall or structural fin
- 316 stainless steel











FMR1RHBS

Brushed Stainless

FMR1RHPS

Polished Stainless

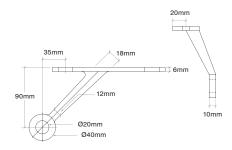


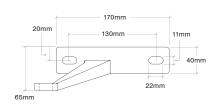
- For use with glass up to 12mm
- Complete with hardware to mount to wall or structural fin
- 316 stainless steel













FMR2BS

Brushed Stainless

FMR2PS

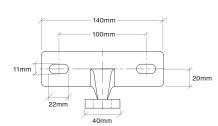
Polished Stainless

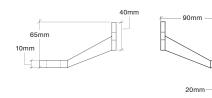
CRL Double Arm Regular Duty Wall/Fin Mount Fitting

- For use with glass up to 12mm
- Complete with hardware to mount to wall or structural fin
- 316 stainless steel









CRL Regular Spider Fixings

CODE

DESCRIPTION

Grade 316 Stainless steel



FMR2VBS

Brushed Stainless

FMR2VPS Polished Stainless



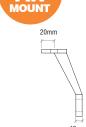
• Complete with hardware to mount to wall or structural fin

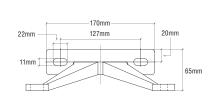
CRL Double Arm "V" Regular Duty Wall/Fin Mount Fitting

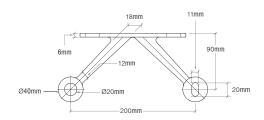
• 316 stainless steel













FMR4BS

Brushed Stainless

FMR4PS Polished Stainless

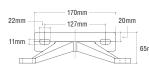


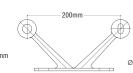
- For use with glass up to 12mm
- Complete with hardware to mount to wall or structural fin
- 316 stainless steel

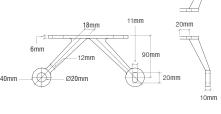














PMR1BS

Brushed Stainless

PMR1PS

Polished Stainless

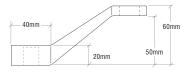
CRL Single Arm Regular Duty Post Mount Fitting

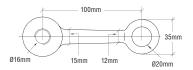
- For use with glass up to 12mm
- Complete with hardware to mount to post or column
- 316 stainless steel











Glass attachments must be ordered separately (see page 85)



DESCRIPTION



PMR1LBS

Brushed Stainless

PMR1LPS

Polished Stainless

CRL Single Long Arm Regular Duty Post Mount Fitting

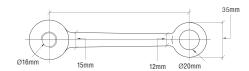
- For use with glass up to 12mm
- Complete with hardware to mount to post or column
- 316 stainless steel













PMR2BS

Brushed Stainless

PMR2PS

Polished Stainless

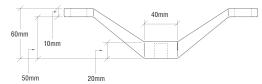
CRL Double Arm Regular Duty Post Mount Fitting

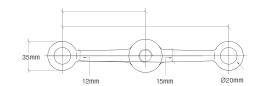
- For use with glass up to 12mm
- Complete with hardware to mount to post or column
- 316 stainless steel













PMR2VBS

Brushed Stainless

PMR2VPS

Polished Stainless

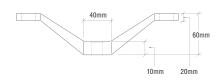
CRL Double Arm "V" Regular Duty Post Mount Fitting

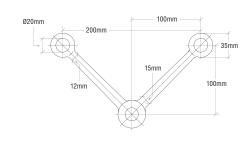
- For use with glass up to 12mm
- Complete with hardware to mount to post or column
- 316 stainless steel











CRL Regular Spider Fixings

CODE

DESCRIPTION

Grade 316 Stainless steel



PMR2V90BS

Brushed Stainless

PMR2V90PS

Polished Stainless



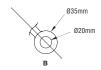
- For use with glass up to 12mm
- Complete with hardware to mount to post or column
- 316 stainless steel

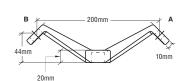


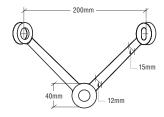














PMR3BS

Brushed Stainless

PMR3PS

Polished Stainless

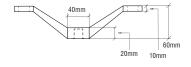
CRL Three Arm Regular Duty Post Mount Fitting

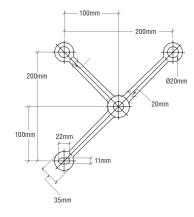
- For use with glass up to 12mm
- Complete with hardware to mount to post or column
- 316 stainless steel













PMR4BS

Brushed Stainless

PMR4PS

Polished Stainless

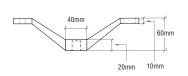
CRL Four Arm Regular Duty Post Mount Fitting

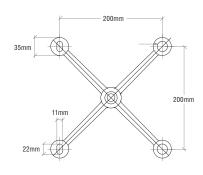
- For use with glass up to 12mm
- Complete with hardware to mount to post or column
- 316 stainless steel











DESCRIPTION



PMR490BS

Brushed Stainless

PMR490PS

Polished Stainless

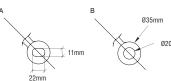
CRL Four Arm 90 Degree Regular Duty Post Mount Fitting

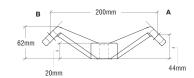
- For use with glass up to 12mm
- Complete with hardware to mount to post or column
- 316 stainless steel

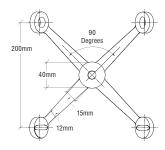














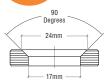
RRF10BS

Brushed Stainless

RRF10PS

Polished Stainless

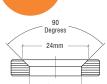




CRL Rigid Head Combination Glass Attachment

- For use with 10mm to 12mm tempered glass
- 316 stainless steel









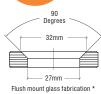
RSF10BS

Brushed Stainless

RSF10PS

Polished Stainless





CRL Swivel Head Combination Glass Attachment

- For use with 10mm to 12mm tempered glass
- 316 stainless steel





CRL Heavy Duty Spider Fixings

Heavy Duty Fittings - up to 27mm Glass

Grade 316 Stainless steel



FMH1LHBS

Brushed Stainless

FMH1LHPS Polished Stainless

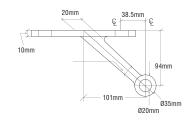
CRL Left Hand Single Arm Heavy-Duty Wall/Fin Mount Fitting

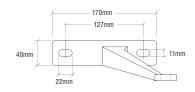
- For use with glass up to 27mm
- Complete with hardware to mount to wall or structural fin
- 316 stainless steel













FMH1RHBS

Brushed Stainless

Polished Stainless

FMH1RHPS

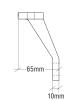


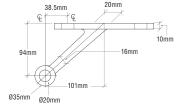
- For use with glass up to 27mm
- Complete with hardware to mount to wall or structural fin
- 316 stainless steel

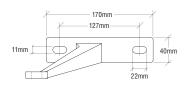














FMH1BS

Brushed Stainless

FMH1PS

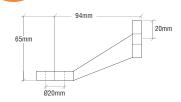
Polished Stainless

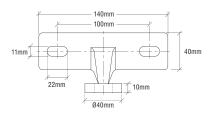
CRL Single Arm Heavy-Duty Wall/Fin Mount Fitting

- For use with glass up to 27mm thick to attach a single glass panel to a wall or structural fin
- · Complete with two threaded studs and two matching cap nuts with washers
- Brushed or polished stainless steel finishes
- 316 stainless steel









Glass attachments must be ordered separately (see page 91)



DESCRIPTION



FMH2BS

Brushed Stainless

FMH2PS

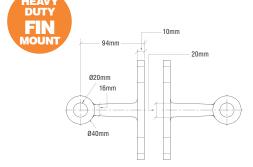
Polished Stainless

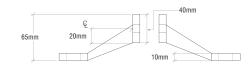
CRL Double Arm Heavy-Duty Wall/Fin Mount Fitting

- For use with glass up to 27mm thick to attach two inline glass panels to a
- Complete with two threaded studs and two matching cap nuts with washers
- Brushed or polished stainless steel finishes
- 316 stainless steel











FMH2VBS

Brushed Stainless

FMH2VPS

Polished Stainless

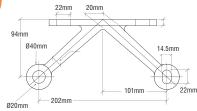
CRL Double Arm "V" Heavy-Duty Wall/Fin Mount Fitting

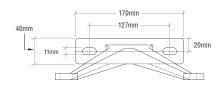
- For use with glass up to 27mm
- Complete with hardware to mount to wall or structural fin
- 316 stainless steel













FMH4BS

Brushed Stainless

FMH4PS

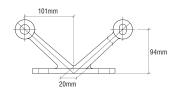
Polished Stainless

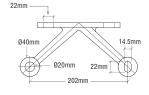
CRL Four Arm "V" Heavy-Duty Wall/Fin Mount Fitting

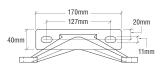
- For use with glass up to 27mm thick to attach two inline glass panels to a structural center fin
- Complete with two threaded studs and four matching cap nuts with washers
- Brushed or polished stainless steel finishes
- 316 stainless steel











CRL Heavy Duty Spider Fixings

CODE

DESCRIPTION

Grade 316 Stainless steel

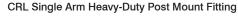


PMH1BS

Brushed Stainless

PMH1PS

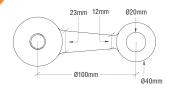
Polished Stainless

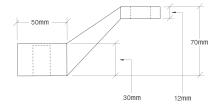


- For use with glass up to 27mm thick to attach a single glass panel to a structural end post
- Complete with hardware to mount to post or column
- Brushed or polished stainless steel finishes
- 316 stainless steel











PMH1LBS

Brushed Stainless

PMH1LPS

Polished Stainless

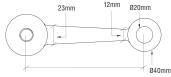
CRL Single Long Arm Heavy-Duty Post Mount Fitting

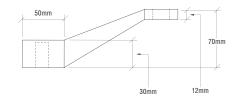
- For use with glass up to 27mm
- Complete with hardware to mount to post or column
- 316 stainless steel













PMH2BS

Brushed Stainless

PMH2PS

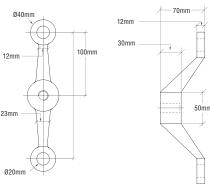
Polished Stainless





- For use with glass up to 27mm thick to attach two inline glass panels to a structural center post
- Complete with hardware to mount to post or column
- Brushed or polished stainless steel finishes
- 316 stainless steel





Glass attachments must be ordered separately (see page 91)





DESCRIPTION



PMH2V90BS

Brushed Stainless

PMH2V90PS

Polished Stainless

CRL Double Arm "V" 90 Degree Heavy-Duty Post Mount Fitting

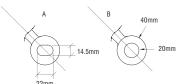
- For use with glass up to 27mm
- Complete with hardware to mount to post or column
- 316 stainless steel

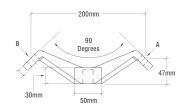


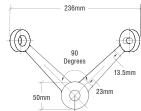












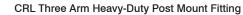


PMH3BS

Brushed Stainless

PMH3PS

Polished Stainless

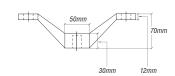


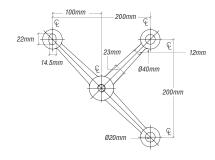
- For use with glass up to 27mm
- Complete with hardware to mount to post or column
- 316 stainless steel











DESCRIPTION

Grade 316 Stainless steel



PMH4BS Brushed Stainless

PMH4PS Polished Stainless

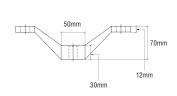
CRL Four Arm Heavy-Duty Post Mount Fitting

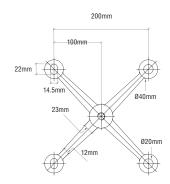
- For use with glass up to 27mm thick to attach two inline glass panels to a structural center post
- Complete with hardware to mount to post or column
- Brushed or polished stainless steel finishes
- 316 stainless steel













PMH490BS

Brushed Stainless

PMH490PS

Polished Stainless

CRL 4-Way Arm 90 Degree Heavy-Duty Post Mount Fitting



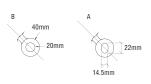
Complete with hardware to mount to post or column

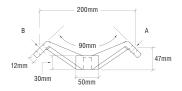
• 316 stainless steel

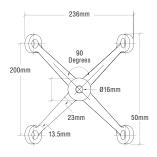












DE DESCRIPTION



HRF14BS

Brushed Stainless

HRF14PS

Polished Stainless




Flush mount glass fabrication *

CRL Rigid Head Combination Glass Attachment

- One fitting for either flush or surface mount installations
- For use with 12mm to 27mm toughened or laminated glass
- Typically used only for interior applications
- Can be used with all Heavy-Duty Spider Fittings
- 316 stainless steel





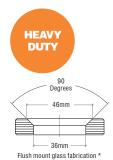


HSF14BS

Brushed Stainless

HSF14PS

Polished Stainless



CRL Swivel Head Combination Glass Attachment

- One fitting for either flush or surface mount installations
- Head can swivel up to 6 degrees in any direction on its ball and socket joint
- For use with 12mm to 27mm toughened or laminated glass
- Can be used with all Heavy-Duty Spider Fittings
- 316 stainless steel







HS1GF14PS

Polished Stainless

HS1GF14BS Brushed Stainless



CRL Brushed Stainless Swivel Heavy Duty Insulating Glass Fastener

- Designed for the "all glass" look
- For use with 32mm insulated glass unit
- Tilts up to 6 degrees in any direction on its wall and socket joint. This allows for any stress applied to the glass to be more evenly distributed across the entire panel of glass rather than concentrating at the hole.
- 316 stainless steel







CRL Brushed Stainless Heavy-Duty Exterior Swivel Fastener

- Designed for the "all glass" look
- For use with 12mm to 22 mm tempered glass
- 316 stainless steel



FTF12BS FTF20BS

For Fin Size 305 mm For Fin Size 508 mm **Brushed Stainless Brushed Stainless**

FTF12PS

For Fin Size 305 mm Polished Stainless

For Fin Size 406 mm **Brushed Stainless**

FTF16PS

For Fin Size 406 mm Polished Stainless

FTF20PS For Fin Size 508 mm Polished Stainless

FTF24BS

For Fin Size 610 mm **Brushed Stainless**

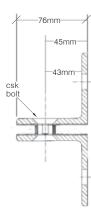
FTF24PS

For Fin Size 610 mm Polished Stainless

DESCRIPTION

CRL Fin Top/Bottom Shoe Fittings for 19mm Glass

- Fin Top/Bottom Shoe Fittings are used to connect the glass fins to the structure of the floor or ceiling.
- 316 stainless steel



Grade 316 Stainless steel

FSF12BS

For Fin Size 305 mm Brushed Stainless

FSF12PS

For Fin Size 305 mm Polished Stainless

FSF16BS

For Fin Size 406 mm **Brushed Stainless**

FSF16PS

For Fin Size 406 mm Polished Stainless

FSF20BS

For Fin Size 508 mm Brushed Stainless

FSF20PS

For Fin Size 508 mm Polished Stainless

FSF24BS

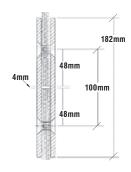
For Fin Size 610 mm Brushed Stainless

FSF24PS

For Fin Size 610 mm Polished Stainless

CRL Fin Splice Fittings for 19mm Glass

- Fin Splice Fittings are used to stack multiple pieces of glass to construct extra tall fins used to stabilize the glass facade.
- 316 stainless steel



FSU12BS

For Fin Size 305mm to 508mm **Brushed Stainless**

FSU12PS

For Fin Size 305 mm to 508 mm Polished Stainless

FSU24BS

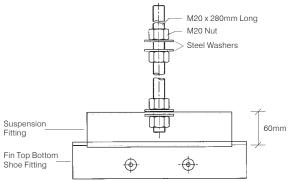
For Fin Size 610 mm **Brushed Stainless**

FSU24PS

For Fin Size 610 mm Polished Stainless

CRL Fin Suspension Fittings

- Fin Suspension Fittings are used to hang the glass from the structure of the ceiling by the Fin Top/Bottom Shoe Fittings
- No glass fabrication required
- 316 stainless steel



92

AMS0B112CBS

Regular Duty 38 mm Brushed Stainless

AMS0B112CPS Regular Duty 38 mm Polished Stainless

AMS0B2CBS Heavy-Duty 51 mm Brushed Stainless

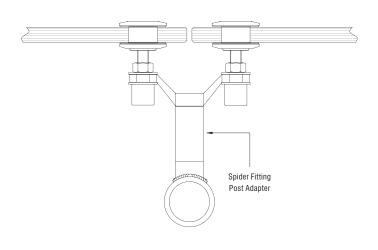
AMS0B2CPS Heavy-Duty 51mm Polished Stainless

CRL Spider Fitting Post Adapters (Custom Length)

- Available for Round or Flat Posts
- Custom Length to Your Specifications
- 316 stainless steel

DESCRIPTION





FSFHDBS

316 Stainless Steel



CRL Splice Fitting for Curtainwall Fin

- Use to stabilise glass facade
- For use on 19mm tempered glass
- Made of 316 alloy stainless steel
- Tested to meet ASTM E283, E331, E330, AAMA 501



CBP90BS

Brushed Stainless

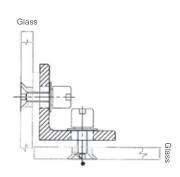
CBP90PS

Polished Stainless



CRL 90 Degree Corner Bracket

- Used to secure glass at 90 degree corners
- Supplied with four rigid countersunk glass connecting screws
- 316 stainless steel



Grade 316 Stainless steel

CODE

DESCRIPTION



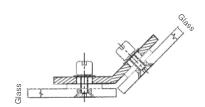
Polished Stainless

CRL 135 Degree Corner Bracket

- Used to secure glass at 135 degree corners
- Supplied with four rigid countersunk glass connecting screws
- 316 stainless steel







(Zi

CCB2BS

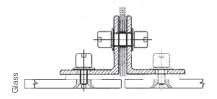
Brushed Stainless

CCB2PS Polished Stainless

CRL 2-Way Glass/ 1-Way Wall Circular Bracket

- Used to link two inline panels of glass to a fin support behind
- Used to connect one or two inline panels to a fin support or, when split apart they can be used to connect one panel to a wall
- Supplied with two rigid countersunk glass connecting screws and one fin securing bolt
- 316 stainless steel







CCB4BS

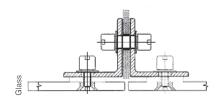
Brushed Stainless

CCB4PS Polished Stainless

CRL 4-Way Glass/ 2-Way Wall Circular Bracket

- Used to link two or four inline panels of glass to a fin support behind
- Used to connect two or four inline panels to a fin support or, when split apart they can be used to connect one or two panels to a wall
- Supplied with four rigid countersunk glass connecting screws and two fin securing bolt
- 316 stainless steel





DESCRIPTION

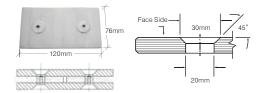


CLB1BSBrushed Stainless

CLB1PS Polished Stainless

CRL Link Bracket

- Used to connect two 12mm inline glass panels together to reduce differential deflection
- Supplied with two glass connecting screws





M8SBSS Brushed Stainless

CRL Stainless Steel Sex Bolt

- · Countersunk head
- For use with Cat. No. FTF12, FTF16, FTF20, FTF24, FSF12, FSF16, FSF20, FSF24 and CLB1 Fittings and Brackets.
- Sold per package which contains 10 sets.

USW10

CRL Universal Spanner Wrench Kit



- Includes metric and fractional spanner pin sets
- Fits CRL brand Laguna Series brackets and spider fittings to glass
- Quick and efficient method of attaching or loosening spanners.

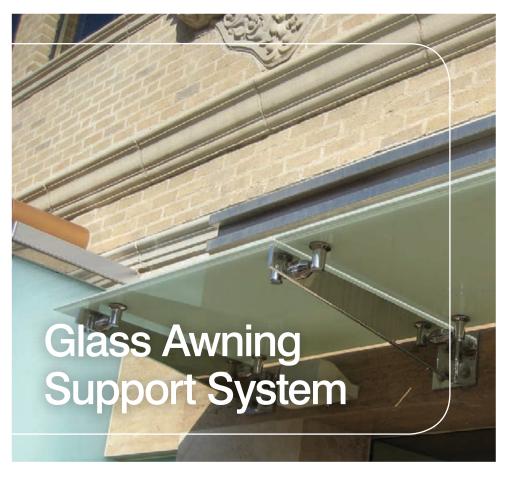






CALL FREE ON 00 800 0421 6144 TO REQUEST YOUR FREE COPY

CRL Glass Awning Wall Mounted Brackets

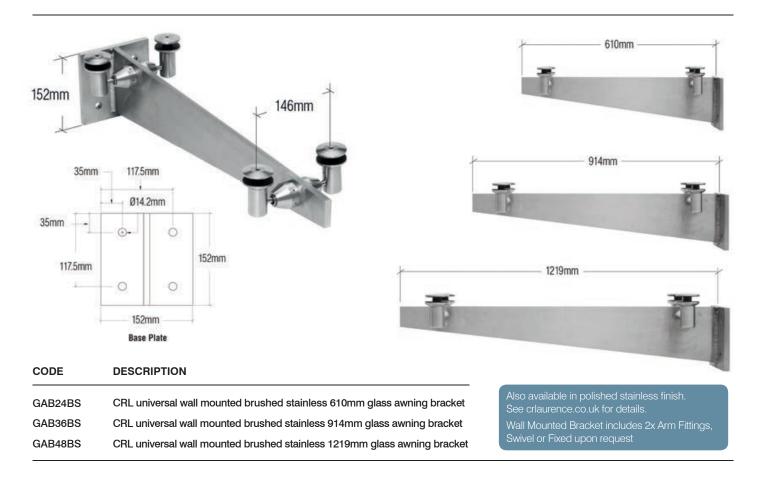


- Used on flat or curved top segmented glass
- Fabricated from 304 alloy stainless steel
- Available in brushed or polished stainless
- Custom angles or 45 degree corner brackets are available on special order
- Requires 13.52mm thick toughened laminated glass

These universal wall mounted glass awning brackets have really become popular, not just for their looks but also their versatility.







CRL Glass Awning Wall Mounted Brackets

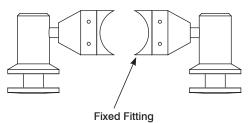
CODE DESCRIPTION

RB50FBS

CRL Double Arm Fixed Fitting Set

- RB50FPS
- Fabricated from 316 alloy stainless steel
- Available in brushed or polished stainless





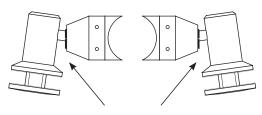
Designed for mounting to 38mm schedule 40 post, column, or flat wall.

RB50SBS RB50SPS

CRL Double Arm Swivel Fitting Set

- Fabricated from 316 alloy stainless steel
- Available in brushed or polished stainless





Swivel Fitting

Designed for segment applications. Each Swivel Fitting is adjustable up to 8 degrees.

CRL Installation



- High grade 316 stainless steel for durability in even the harshest of environments.
- Complete hardware system for 13.52mm toughened laminated glass awnings
- Provides protection from the weather without obstructing the view
- · Adjustable slope for most weather conditions
- All high grade 316 alloy stainless steel components for panel sizes up to 1219mm wide and 1829mm long with two rods and mounting kits
- Easy Installation

The CRL Glass Awning Support System will give any entrance an uncomplicated, graceful look, enhancing the design of any building.

With the use of toughened laminated glass you can add a range of glass colours, textures, and special effects not available with typical monolithic glass. This complements and enhances the design of any building.

The use of eye and fork connections makes the installation of our Awning System quick and easy. The Connecting Rods are designed to make field adjustments on varying job conditions a snap. All components are 316 alloy stainless steel for durability in even the harshest of environments.

Specifications

Material: All 316 alloy stainless steel construction.

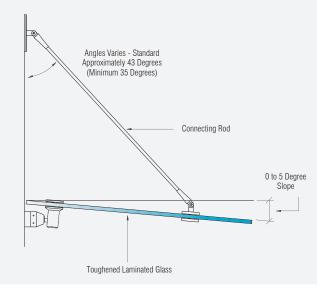
Typical Panel: 13.52mm thick toughened laminated glass comprised of 6mm toughened glass, 1.52mm interlayer, and 6mm toughened glass.

Glass Fabrication Required:


Two 16mm and two 27mm diameter holes per panel.

Ordering Tip: Though sold individually, two Connecting Rods and two Mounting Kits are required for each panel.

See crlaurence.co.uk for glass fabrication details



System Components



Stainless Steel Mounts (A and B) and Pivots (C) are contained in the GAS190BS Mounting Kit. Order Connecting Rods (D) to suit panel width and application conditions. These are contained in GAS137BS, GAS145BS and GAS154BS.

NOTE: Glass panel not included.

CRL Mounting Kit

Oval top mounting bracket and pivot for edge of glass furthest from building are connected by one of three available rod lengths. Bottom Mount and Pivot are connected to each other to support edge of glass nearest the building.

CODE

DESCRIPTION

GAS190BS

CRL brushed stainless mounting kit

- High grade 316 stainless steel for durability in even the harshest of environments.
- Complete hardware system for 13.52mm toughened laminated glass awnings
- Provides protection from the weather without obstructing the view
- Adjustable slope for most weather conditions
- All high grade 316 alloy stainless steel components for panel sizes up to 1219mm wide and 1829mm long with two rods and mounting kits
- Easy installation allows an economical and elegant solution for both commercial and residential applications

Grade 316 Stainless steel







Connecting Rods







1143mm (±16mm)



1371mm (±16mm)

CODE

CODE	DESCRIPTION
GAS137BS	CRL brushed stainless 940mm glass awning system connecting rod for 914mm wide panels
GAS145BS	CRL brushed stainless 1143mm glass awning system connecting rod for 1067mm wide panels
GAS154BS	CRL brushed stainless 1372mm glass awning system connecting rod for 1219mm wide panels

CRL Double Plate Glass Awning Pivot

- Fabricated from 316 alloy stainless steel
- Available in brushed or polished stainless

This CRL Double Plate Glass Awning Pivot is for use with our Glass Awning System Support Rods. The Pivot allows for two awning panels to be attached in-line using only one Tension Rod at the connection point instead of two.



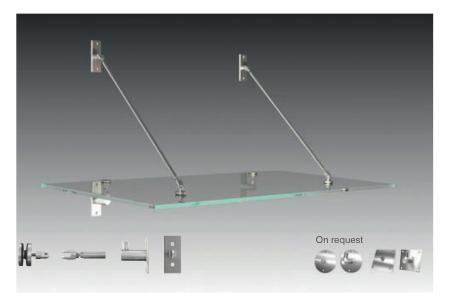
CODE	DESCRIPTION
GAS122BS	CRL brushed stainless double plate glass awning pivot
	Complete hardware system for 13.52mm toughened laminated glass awnings
	 Provides protection from the weather without obstructing the view
	 Adjustable slope for most weather conditions
	 All high grade 316 alloy stainless steel components for panel sizes up to 1219mm wide and 1829mm long with two rods and mounting kits
	 Easy installation allows an economical and elegant solution for both commercial and residential applications

DESCRIPTION

CRL Glass Awning Support System



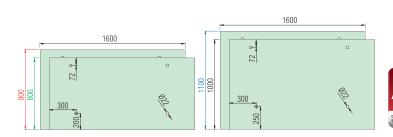
CRL Glass Awning Support System

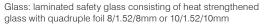


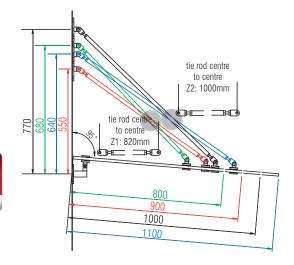
- AbZ Certified
- · Sold as set
- AISI 304 Grade Stainless Steel
- Brushed Stainless Steel finish
- Corrosion protection class 2, DIN EN 10088
- Glass thickness range 17.52mm to 21.52mm
- Material Grade 316 Stainless Steel available on request

Set consisting of:

- 4 point fittings Ø 45mm with mounting link
- 2 upper fastening plates
- 2 lower fastening plates
- 2 tie rods with yoke
- · without glass







Fittings

4

6

6

Glass thickness

2 x 8 mm

2 x 10 mm

2 x 8 mm

2 x 10 mm

Max. design load

2.16 kN/m²

3.43 kN/m²

1.84 kN/m²

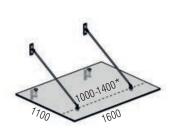
2.95 kN/m²

Tie rods

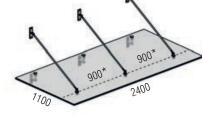
2

3

3



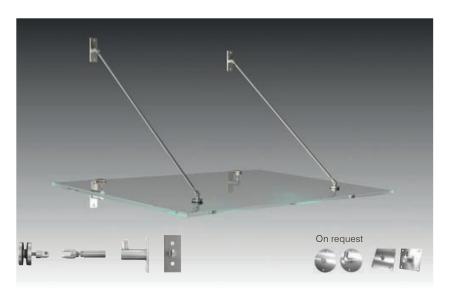
* max. tie rod distance



Please order for 3ea rod additional CAT.NO. EUGAS9001BS / EUGAS11001BS.

CAT. NO.	FASTENING PLATES	DESCRIPTION	OVERHANG	TIE ROD	CANOPY SLOPE
EUGAS900BS	Rectangular	CRL Awning Kit for 900mm	800 - 900mm	Z1 (820mm)	max. 10°
EUGAS1100BS	Rectangular	CRL Awning Kit for 1100mm	1000 - 1100mm	Z2 (1000mm)	max. 10°

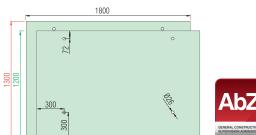
CRL Awning Kit for 1300mm Projection Glass Canopy



- AbZ Certified
- · Sold as set
- AISI 304 Grade Stainless Steel
- Brushed Stainless Steel finish
- Corrosion protection class 2, DIN EN 10088
- Glass thickness range 21.52mm to 25.52mm
- Material Grade 316 Stainless Steel available on request

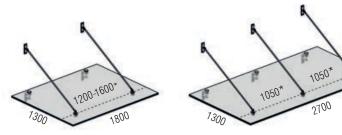
Set consisting of:

- 4 point fittings Ø 60mm with mounting link
- 2 upper fastening plates
- 2 lower fastening plates
- 2 tie rods with yoke
- without glass

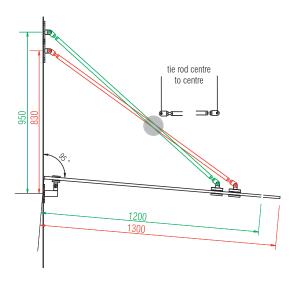




Glass: laminated safety glass consisting of heat strengthened glass with quadruple foil 10/1.52/10mm or 12/1.52/12mm



^{*} max. tie rod distance

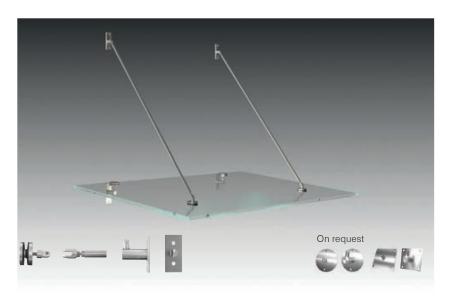


Tie rods	Fittings	Glass thickness	Max. design load
2	4	2 x 10 mm	3.01 kN/m ²
2	4	2 x 12 mm	4.43 kN/m²
3	6	2 x 10 mm	2.55 kN/m²
3	6	2 x 12 mm	3.89 kN/m ²

Please order for 3ea rod additional CAT.NO. EUGAS13001BS.

CAT. NO.	FASTENING PLATES	DESCRIPTION	OVERHANG	TIE ROD	CANOPY SLOPE
EUGAS1300BS	Rectangular	CRL Awning Kit for 1300mm	1200 - 1300mm	Z3 (1250mm)	max. 10°

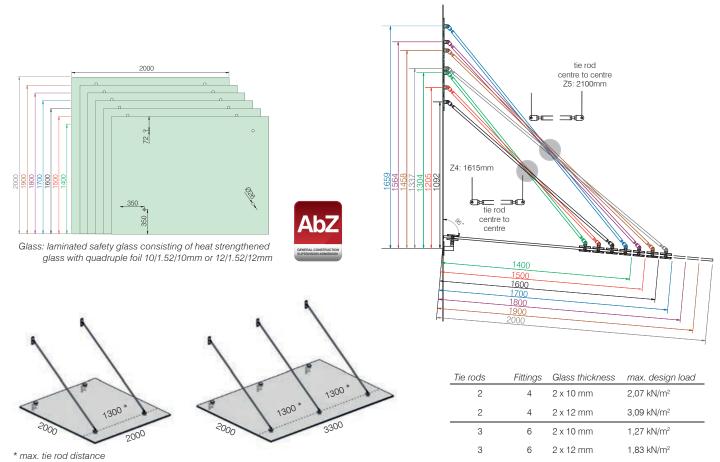
CRL Awning Kit for 1600/2000mm Projection Glass Canopy



- AbZ Certified
- · Sold as set
- AISI 304 Grade Stainless Steel
- Brushed Stainless Steel finish
- Corrosion protection class 2, DIN EN 10088
- Glass thickness range 21.52mm to 25.52mm
- Material Grade 316 Stainless Steel available on request

Set consisting of:


- 4 point fittings Ø 80mm with mounting link
- 2 upper fastening plates
- 2 lower fastening plates
- 2 tie rods with yoke
- · without glass



Please order for 3ea rod additional CAT.NO. EUGAS16001BS / EUGAS20001BS.

CAT. NO.	FASTENING PLATES	DESCRIPTION	OVERHANG	TIE ROD	CANOPY SLOPE
EUGAS1600BS	Rectangular	CRL Awning Kit for 1600mm	1400 - 1600mm	Z4 (1615mm)	max. 10°
EUGAS2000BS	Rectangular	CRL Awning Kit for 2000mm	1700 - 2000mm	Z5 (2100mm)	max. 10°

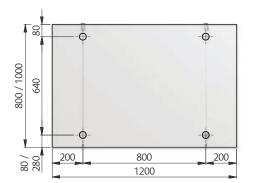
CRL Awning Brackets for 785mm Projection Glass Canopy



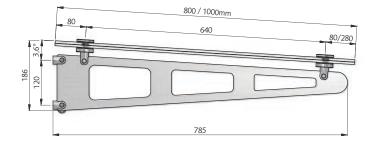
- Sold as set
- Proven static available
- AISI 304 Grade Stainless Steel
- Corrosion protection class 2, DIN EN 10088
- Glass thickness range 13.52mm to 17.52mm
- Material grade 316 stainless steel available on request

Set consisting of:

- 2 blades
- 4 point fittings Ø 60mm with yoke
- without glass



Glass: laminated safety glass consisting of heat strengthened glass with quadruple foil 6/1.52/6 mm or 8/1.52/8 mm



Glass thickness CRL Awning Brackets for 774mm

	2	800	2 x 6 mm	1.98 kN/m ²
	2	800	2 x 8 mm	4.14 kN/m²
	2	1000	2 x 6 mm	1.34 kN/m²
	2	1000	2 x 8 mm	2.70 kN/m ²
	3	800 x 2300	2 x 6 mm	1.50 kN/m² (850)
3	3	800 x 2500	2 x 8 mm	2.00 kN/m² (950)
	3	1000 x 2050	2 x 6 mm	1.50 kN/m² (725)
J	3	1000 x 2450	2 x 8 mm	1.50 kN/m² (925)
	** max. ch	naract. load		

Overhang

800/1000	000	50/950
* max. distance	705/925	2050-2500

Please order for 3ea blade additional CAT.NO. EUGAB10001BS.

CAT. NO.	DESCRIPTION	OVERHANG	BLADE	OVERHANG	CANOPY SLOPE
EUGAB1000BS	CRL Awning Brackets for 785mm	Ø 60mm	785mm	800-1000mm	max. 3.6°

Blades

For a single bracket use CAT.NO. EUGAB10001BS

CRL Awning single components



YOU MAY ALSO NEED...

M	•
n	

CAT. NO.	OPTION	DESCRIPTION	
EUGAS45PF	Ø 45 mm	Point fitting with link	
EUGAS60PF	Ø 60 mm		
EUGAS80PF	Ø 80 mm		



EUGAS820R0D	Z1 820 mm (Small)	Tie rod with yoke	
EUGAS1000R0D	Z2 1000 mm (Small)		
EUGAS1250R0D	Z3 1250 mm (Medium)		
EUGAS1615R0D	Z4 1615 mm (Large)		
EUGAS2100R0D	Z5 2100 mm (Large)		















EUGASRDL Round Lower fastening plate



EUGASSQU Square Upper fastening plate



EUGASSQL Square Lower fastening plate



EUGASWRENCH45 Ø 45 - 60 mm Hook wrench for point fittings
EUGASWRENCH80 Ø 80 mm



EUGAS45DPF Ø 45 mm Point fitting with spider 200 - glass connector for lower fastening plate and tie rod

DESCRIPTION

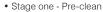


CRL 6K Hydrophobic Surface Protection System for Glass and Stainless Steel

Own Label Version Available

Own Label

Version Available



- Thoroughly cleans glass or stainless steel ready for the protection stage
- Ideal for shower screens and glass railings
- Recommended for use with the crl Pre-cleaning Cloth (red)
- · Dries streak-free
- Conforms to EN 45001









6K6010 100ml 6K6025 250ml 6K6050 500ml 6K6100 1 Litre CRL 6K Hydrophobic Surface Protection System for Glass and Stainless Steel

- Stage two Protect
- 3 year protection lifespan
- Protects glass or stainless steel
- Ideal for shower screens and glass railings
- Nano-technology
- Long lasting wide coverage
- Conforms to EN 45001



PCCL0TH

Red - Pre clean

6KCL0TH

Blue - Protect

CRL Cloths for the 6K Hydrophobic Surface Protection System

- Red cloth to be used with CRL6K Pre-clean products
 Blue cloth to be used with CRL6K Protect products



6KSBDCLOTH

Yellow - Deep clean

6KSBPCLOTH

Green - Protect

CRL Cloths for the 6K Hydrophobic Surface Protection System for Sandblasted Glass

- Yellow cloth to be used with 6KSBD660 Deep Clean
- Green cloth to be used with 6KSBP100 & 6KSBP050 Protect



AC6050 500ml

CRL 6K Aftercare Glass Cleaner

- · Non-silicone based glass cleaner
- · Leaves glass clear and smear-free
- Ideal for shower screens

Recommended for use with 6K

DESCRIPTION



CRL 6K Hydrophobic Surface Protection System for Sandblasted Glass

- Stage one Deep Clean
- Thoroughly cleans sandblasted glass for the protection stage

 • Ideal for Sandblasted Glass
- Recommended for use with the CRL Deep cleaning cloth (yellow)
- Dries streak-free



Protect sandblasted

surfaces from grease





6KSBP100 1 Litre 6KSBP050 500ml

CRL 6K Hydrophobic Surface Protection System for Sandblasted Glass

- Stage two Protect
- 3 year protection lifespan
- Ideal for sandblasted glass
- Nano-technology
- Long lasting wide coverage





CRLSSR010 100ml **CRLSSR025** 250ml

CRL Refresh - Stainless Steel Refresher/Cleaner

- Semi-permanent anti-finger print effect and stain elimination
- Removes grease and finger prints
- · Coats the surface to help conceal against further every day marking
- Can be used as a cleaner (for pre-cleaning) and coating (for overlaying stains)
- For structured or brushed stainless steel





CRL Stainless Steel Cleaner

- Cleans and polishes stainless steel
- Food Safe Ideal for use in food preparation areas
- Excellent for restoring shine to railings, shop cabinets, lift doors and stainless steel equipment
- Helps retain surface gloss
- Ideal for plastic and chrome surfaces



DESCRIPTION



EB1701 660ml can EB1701A 100ml can

CRL Glass & Mirror Cleaner

Own Label Version Available

- A long time favourite of the glass industry
- Ammoniated formula with a pleasant aroma
- Twelve big 660ml cans per case



1550

CRL Lint Free Glass Wipes

- New, convenient pop-up dispenser box
- Strong, four-ply white paper wipes are virtually lint-free
- Reinforced nylon scrim in both directions so they work great wet or dry
- Six pop-up boxes in each case



EU33SC

CRL Acetic Cure Silicone Sealant

- · Acetic cure formula
- Plastic cartridges with screw-on nozzles
- · High modulus
- 300ml cartridge
- 12 per case
- Special countertop display box



EUCCS

CRL Crystal Clear Silicone

- High clarity when cured
- Applications include shower enclosures and speciality glass assemblies
- 310ml cartridge
- 12 per case
- Special countertop display box



EUCGSBL Black
EUCGSBR Brown
EUCGSG Grey
EUCGSW White

CRL Coated Glass Sealant

- High quality, professional and universal paintable sealant
- Used for the sealing of connecting joints and glazing systems
- Conforms with Pilkington Activ and Saint Gobain Bio Clean
- Resistant to weather, UV, water, and fungus
- 290 ml cartridge
- 12 per case



EURTV408C Clear EURTV408W White EURTV408BL Black EURTV408BR Brown EURTV408G Grey EURTV408A Anthracite EURTV408R Rosewood

CRL Neutral Cure Low Modulus Silicone

- Low odour, neutral cure formula
- Compatible with insulating glass glazing
- Excellent adhesion to most surfaces
 High grade formula, low shripkage
- High grade formula low shrinkage
- 300ml cartridge, 12 per case
- Special countertop display box
- Conforms to ISO 11600



ER3

CRL Standard Smooth Rod Caulking Gun

- Thumb pressure release button
- Our best seller is also great value
- Perfect for low viscosity materials

DESCRIPTION



EG310ULTRA White colour

CRL EG310Ultra Complete Adhesive

- MS polymer based
- Neutral curing and odourless
- Cures with atmospheric moisture
- Super-fast bonding of mirrors, glass, wood, composite panels, and metal, to a range of substrates
- · Free of silicone and isocyanides
- 290ml cartridge



S338

CRL S338 Sure-Grip 203mm Vacuum Lifter

- · Greatest lifting capacity of any 203mm pump activated vacuum lifter
- · One hand pump and attachment for safety when needed
- Superior "press-and-pump" attachment feature
- Built-in vacuum loss indicator
- · Soft contoured sure-grip handle for comfort
- Sturdy moulded carrying case



N4000

CRL Wood's Powr-Grip® 203mm ABS Handle Vacuum Cup

- · 203mm diameter pad
- Lightweight, heavy-duty ABS handle
- Check valve allows re-pumping without loss of remaining vacuum
- Release valve lever permits quick and complete release
- Fast attachment on smooth, non-porous flat surfaces
- Red-line indicator warns user of any vacuum loss
- Supplied with protective carrying case



N4950

CRL Wood's Powr-Grip® 203mm Metal Handle Vacuum Lifter

- 203mm diameter pad
- Durable metal handle
- Check valve allows re-pumping without loss of remaining vacuum
- Fast attachment on smooth, non-porous flat surfaces
- Red-line indicator warns user of any vacuum loss
- Release valve lever permits quick, complete release



05062

CRL Aluminium Double Pad Vacuum Lifter

- 60kg lifting capacity
- 114mm diameter pads
- Sturdily built traditional design aluminium frame
- Each suction pad operates separately
- Strong, lightweight aluminium



VR04

CRL Standard 25mm Vinyl Roller Tool

- Ideal for inserting all types of flat spline and roll-in gaskets
- Made from solid aluminium with a hard coat anodised finish
- Knurl diamond grip and a ball bearing wheel



GT02

CRL Glasstrax Glass Dolly

- Safe glass transport with large 272kg capacity
- Self clamping action locks loads up to 50.8mm thick
- One person can load and manoeuvre





THE TOOLS AND ACCESSORIES FOR GLASS AND GLAZING CATALOGUE

Glass cutting, glass processing, glass handling tools, silicones, sealants and caulking tools, mirror products, mastics and adhesives, cleaning and surface protection, glazing accessories, safety - Personal Protection Equipment, architectural and glass hardware.

Call FREE on 00 800 0421 6144 Fax FREE on 00 800 0262 3299



Manchester
Charles Babbage Avenue Kingsway Business Park, Rochdale, OL16 4NW, England Tel: +44 (0) 1706 863 600 Fax: +44 (0) 1706 869 860 crlaurence.co.uk



Stuttgart

Boschstrasse 7 D-74360 Ilsfeld Germany

Tel: +49 (0) 7062 915 93 15 Fax: +49 (0) 7062 915 93 16 crlaurence.de

Copenhagen

Stamholmen 70 Unit B, DK-2650 Hvidovre

Tel: +45 36 72 09 00 Fax: +45 36 70 33 35 crlaurence.dk



France

Boschstrasse 7 D-74360 Ilsfeld Germany

Tel: +49 (0) 7062 915 93 15 Fax: +49 (0) 7062 915 93 16

crlaurence.fr

