

U-CHANNEL 18 GAUGE CAP RAIL **ROLL-FORMED CAP RAIL** 

CRL GRS Monolilthic Glass Railing System.dwg

Sheet

Drawn By: JG

Scale:

File Name:

Revisions By:

02/08/16

GR307 - 3"Ø

FOR 3/4" (19mm) GLASS

GR257 - 2 1/2"Ø

GRSC207 - 2" SQ.

FOR 3/4" (19mm) GLASS

**LUMINUM** 

ESR-3269

LITHIC

FOR TEMPERED MONO

3/4"

5/8"

SYSTEM

**GLASS RAILING** 

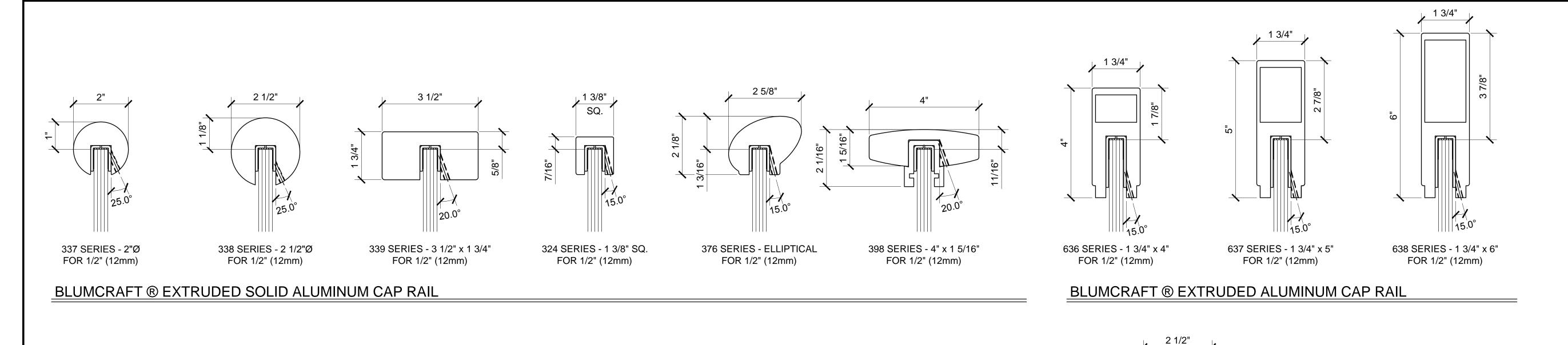
OPTIONS

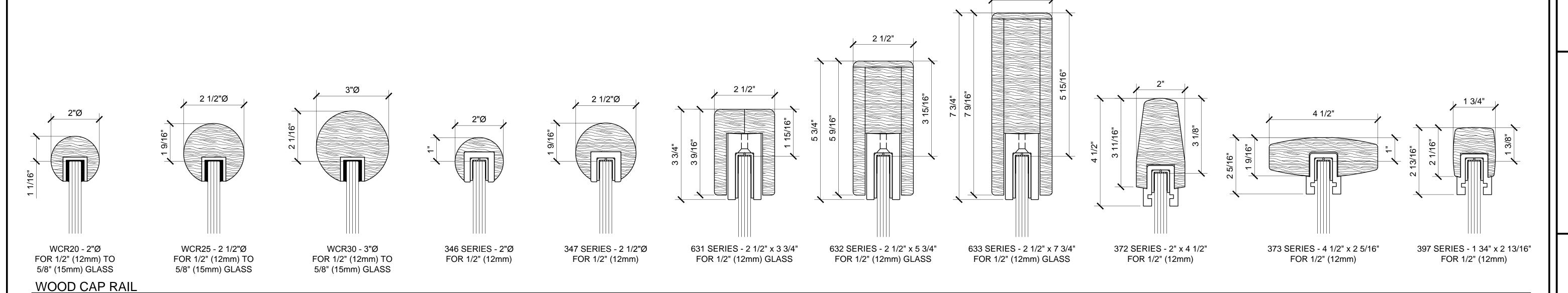
CAP RAIL


12/15/2015

as noted

GRS







Revisions By:

02/08/16

LUMINUM

GRS	GLASS RAILING SYSTEM	FOR TEMPERED MONOLITHIC	1/2" 5/8" 8 3/1" THK CI ACC
-----	----------------------	-------------------------	-----------------------------

CAP RAIL OPTIONS

Drawn By: JG		
Date:	12/15/2015	
Scale:	AS NOTED	
File Name:		

4

CRL GRS Monolilthic Glass Railing System.dwg

Sheet