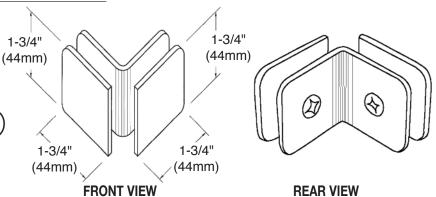


GLASS CLAMPS

90° Glass Clamp (Glass-to-Glass Application)

CAT. No. GCB90

CAT. No. GCB690



Note: The Clamps shown on this page can also be used in a wall-to-glass application. For information on this see pages 4X-7 and 4X-8.

Specifications:

Material: Solid brass Glass Thickness Range:

GCB90 = 5/16" (8mm) to 1//2" (12mm)

GC690 = 1/4" (6mm)

Hole Size Required: 5/8" (16mm) or 3/4" (19mm)

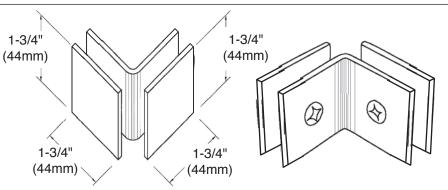
Includes: Mounting screws and gaskets **Note:** An additional set of gaskets is required

for 5/16" (8mm) glass

GLASS CLAMPS

90° Square Glass Clamp (Glass-to-Glass Application)

CAT. No. SGC0F90



Specifications:

Material: Solid brass

Glass Thickness: 3/8" (10mm) or 1/2" (12mm) **Hole Size Required**: 5/8" (16mm) or 3/4" (19mm)

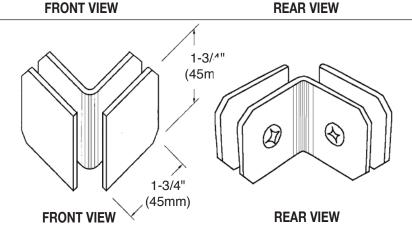
Includes: Mounting screws and gaskets

Template Shown on Next Page

GLASS CLAMPS

Monaco Glass Clamp

Cat. No. M0690



Specifications:

Material: Solid brass

Glass Thickness: 1/4" (6mm) TO 5/16" (8mm) **Hole Size Required**: 5/8" (16mm) or 3/4" (19mm)

Includes: Mounting screws and gaskets

Template Shown on Next Page

4X-5

C.R. Laurence Co., Inc. crlaurence.com

For technical assistance in the United States call toll free (800) 421-6144; from Canada call toll free (877) 421-6144; Outside the U.S. and Canada call (323) 588-1281. Ask for Tech Sales at Extension 7740. Toll free fax (800) 458-7496.

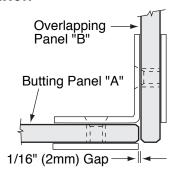
© Copyright 2005, C.R. Laurence Co., Inc_SDT21_U6



Typical Installation

Important:

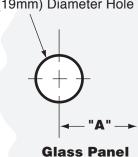
Project measurements from the edge of the glass.



TEMPLATE OPTION FOR SQUARE CUT GLASS

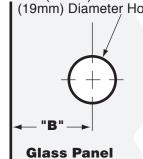
Butting Panel

5/8" (16mm) or 3/4" (19mm) Diameter Hole



Overlapping Panel

5/8" (16mm) or 3/4" (19mm) Diameter Hole



אווטוו

Note: The Clamps shown on this page can also be used in a wall-to-glass application. For information on this see pages 4X-7 and 4X-8.

Glass	"A"	"B"
Thickness	Measurement	Measurement
1/4" (6mm)	15/16" (24mm)	1-1/4" (32mm)
5/16" (8mm)	15/16" (24mm)	1-5/16" (34mm)
3/8" (10mm)	15/16" (24mm)	1-3/8" (35mm)
1/2" (12mm)	15/16" (24mm)	1-1/2" (38mm)

ALWAYS USE DIMENSIONS



TO ENSURE ACCURACY

GLASS CLAMPS

THE ABOVE TEMPLATE OPTIONS APPLY TO THE FOLLOWING CLAMPS:

90° Glass Clamp

(Glass-to-Glass Application)

CAT. No. GCB90

Junior 90° Glass Clamp (Glass-to-Glass Application)

CAT. No. GCB690

Monaco Glass Clamp (Glass-to-Glass Application)

CAT. No. M0690

90° Square Glass Clamp (Glass-to-Glass Application)

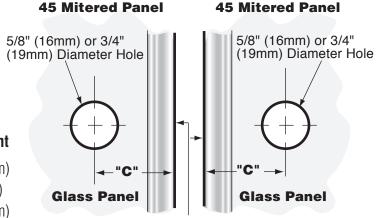
Typical Installation **Important:** 45°MITERED Project PANEL "C" measurements from the outside of the mitered glass.

Clace

1/16" (2mm) Gap

uiass	U	
Thickness	Measuremen	
1/4" (6mm)	1-3/16" (30mm	
5/16" (8mm)	1-1/4" (32mm)	
3/8" (10mm)	1-5/16" (34mm	
1/2" (12mm)	1-7/16" (37mm	

TEMPLATE OPTION FOR 45° MITERED GLASS



Outside Edge of Miter

*From outside edge of miter

CAT. No. SGC0F90

crlaurence.com

C.R. Laurence Co., Inc. For technical assistance in the United States call toll free (800) 421-6144; from Canada call toll free (877) 421-6144; Outside the U.S. and Canada call (323) 588-1281. Ask for Tech Sales at Extension 7740. Toll free fax (800) 458-7496. 4X-6