

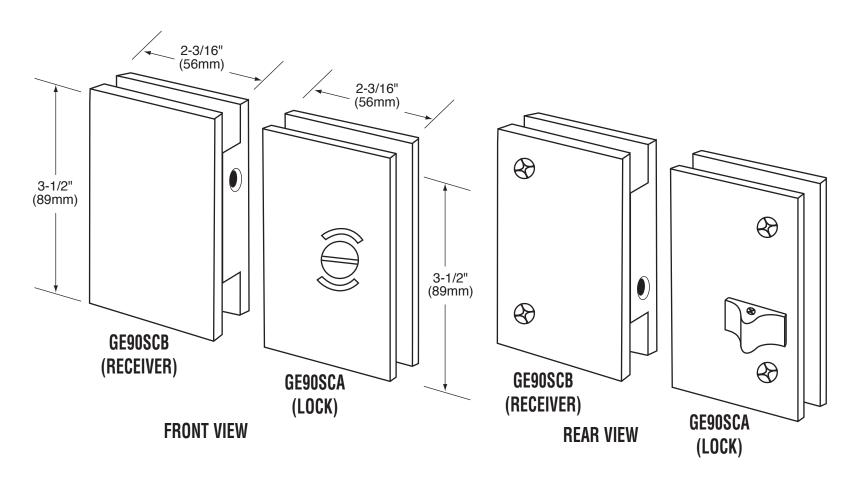
## **Specifications:**

Material: Solid Brass

**Glass Thickness:** 3/8" (9mm) to 1/2" (12mm)

**Notch Required** 

**Includes:** Mounting screws and gaskets



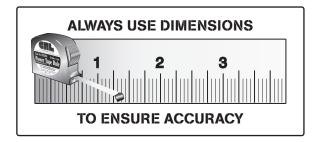
## **GLASS DOOR LOCK WITH INDICATOR AND GLASS DOOR LOCK RECEIVER**

CAT No. GE90SCB & GE90SCA

**Template Shown on Next Page** 

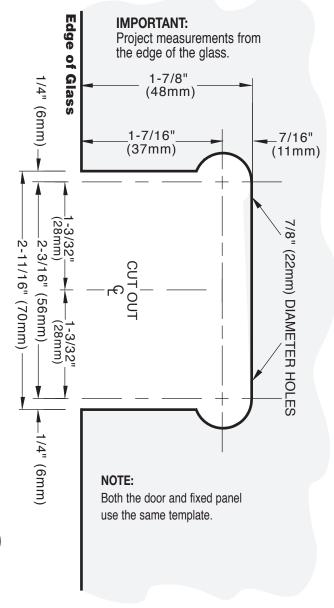
4Y-39





## NOTE:

The minimum clearance between the door glass and the wall/panel is 1/8" (3mm) and the maximum clearance is 1/2" (12mm). The standard recommended clearance is 3/16" (5mm).



## **GLASS DOOR LOCK WITH INDICATOR AND GLASS DOOR LOCK RECEIVER**

CAT No. GE90SCB & GE90SCA

4Y-39A