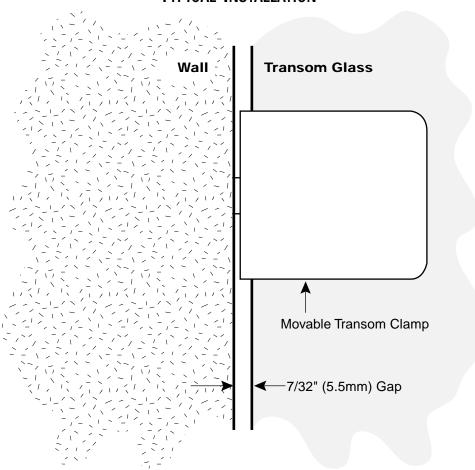


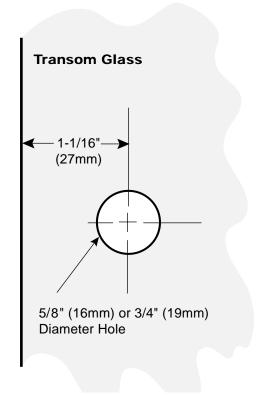
## Typical Installation

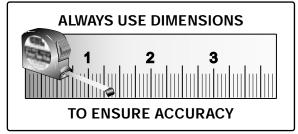


**GLASS CLAMPS** Wall Mount Movable Transom Clamp CAT. No. GCB186

## TEMPLATE FOR WALL TO MOVABLE TRANSOM GLASS

**Important:** Project measurements from the edge of glass.





4X-30