

SENIOR PRIMA

EZ-Adjust Header Mount Hinge

CAT. No. SRPPH06

Edge Mount Preferred Method	 Page 4H-8B
Inset Mount Method	 Page 4H-8C

*Maximum	1/2" (12mm) Glass	
Door Capacities	Weight Width	
Using 2 Hinges	145 lbs.(66 kg)	36"(914mm)

^{*}NOTE: Do not exceed either maximum weight or width when choosing proper quantity of hinges.

Important Information:

Template Options: The Senior Prima EZ-Adjust Header Mount SRPPH06 Hinge offers two template options, depending upon the capabilities of the temperer (see lower left of this page). The Preferred Method allows a full vertical seal along the hinge side. The Inset Mount Template is beneficial for two reasons. It allows a full length vertical seal. Also, by insetting the hinge a certain distance towards the center of the door, it enables the door to avoid hitting a towel bar, or some other protrusion from the

Specifications:

Glass Sizes: 1/2" (12mm) thick tempered safety glass

Construction: Solid brass

Closing Type: Self-centering when within 15° of closed position

Cutout Required

Includes: Gaskets, screws and template

Use of Gaskets:

For 1/2" Glass: Use one thick gasket and one thin gasket on each side

For 12mm Glass: Use one thick gasket on each side

Recommendations:

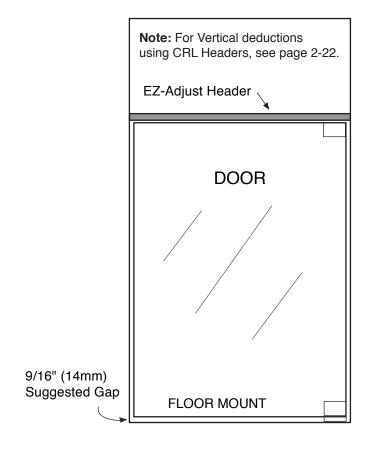
For public safety, we only recommend the use of tempered safety glass. Do not use power tools when installing these hinges.

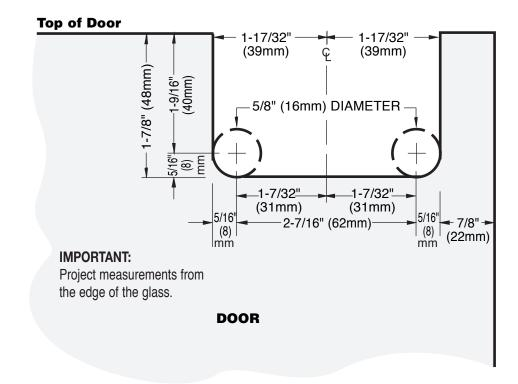
Maintenance Guidelines:

• Never use an abrasive cleaner on the hardware. Many of the components are coated with a clear lacquer that will be irreparably damaged if subjected to harsh, abrasive chemicals. Advise your customer that drying the hardware with a clean, soft towel on a daily basis is the best way to maintain the hardware. If mineral deposits build-up, mix a couple of drops of a mild liquid soap (such as Ivory or a similar product) into a cup of warm water. Using a soft, non-abrasive cloth, clean the hardware. Rinse thoroughly with clean, warm water and dry.

4H-8A



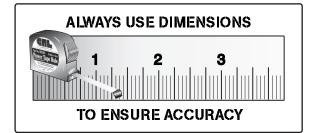




SENIOR PRIMA

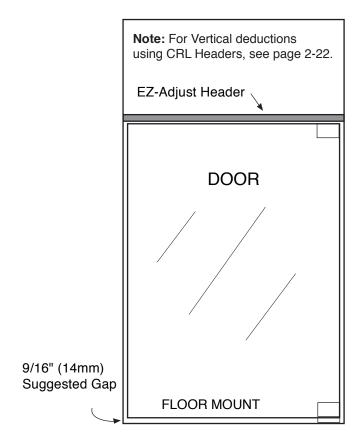
EZ-Adjust Header Mount Hinge CAT. No. SRPPH06

EZ-Adjust Header Edge Mount Preferred Method

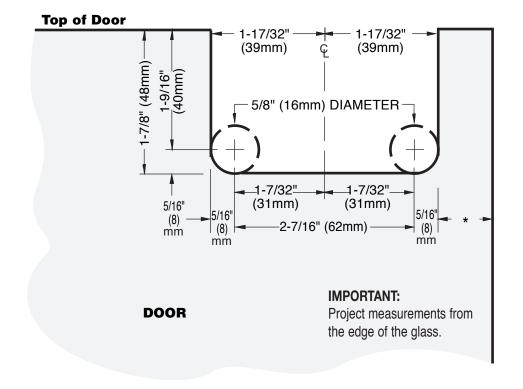


4H-8B

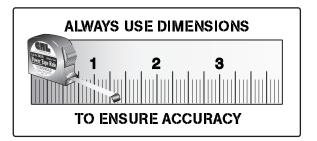




*This measurement varies depending on the amount of inset you desire.



SENIOR PRIMA EZ-Adjust Header Mount Hinge Cat. No. SRPPH06 EZ-Adjust Header Inset Mount Method



4H-8C