

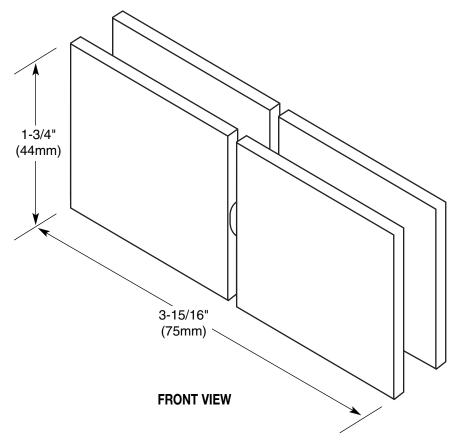
Specifications:

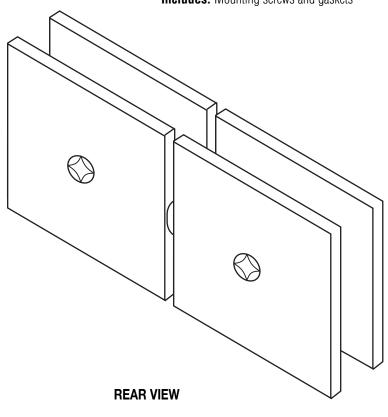
Material: Solid brass

Glass Thickness Range: 3/8" (10mm) to 1/2" (12mm) Template Required: 5/8" (16mm) or 3/4" (19mm) hole

for fixed panel, notch for transom

Includes: Mounting screws and gaskets





GLASS CLAMPS

Glass-to-Glass Mount Movable Transom Clamp

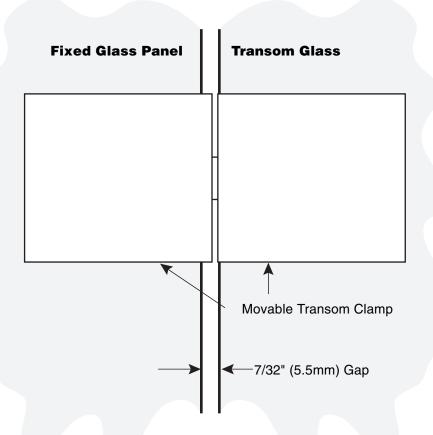
CAT. No. SGC188 **SQUARE**

Template Shown on Next Page

4X-39



Typical Installation



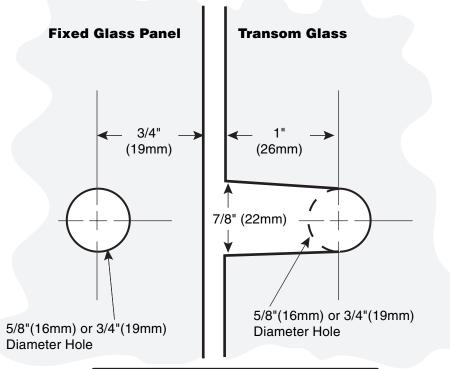
GLASS CLAMPS

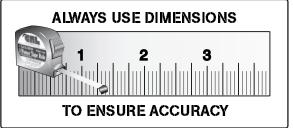
Glass-to-Glass Movable Transom Clamp

CAT. No. SGC188 SQUARE

TEMPLATE FOR FIXED GLASS PANEL TO MOVABLE TRANSOM GLASS

Important: Project measurements from the edge of glass.





4X-40