

## **Specifications:**

Material: Solid brass

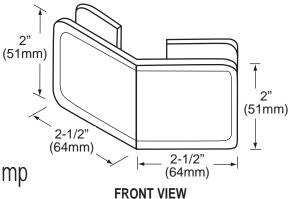
Glass Thickness Range: 3/8"(10mm) to 1/2"(12mm)

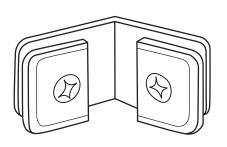
Hole Size Required: 3/4" (19mm) Includes: Mounting screws and gaskets



Beveled 135° Glass Clamp

CAT. No.BGC135





**REAR VIEW** 

**Template Shown on Next Page** 

## **Specifications:**

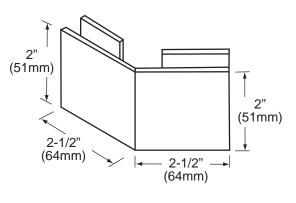
Material: Solid brass

Glass Thickness Range: 3/8"(10mm) to 1/2"(12mm)

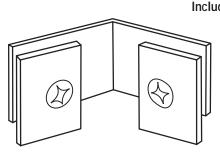
Hole Size Required: 3/4" (19mm) Includes: Mounting screws and gaskets

## HEAVY DUTY GLASS CLAMPS

Square 135° Glass Clamp Cat. No.SGC135



FRONT VIEW



REAR VIEW

**Template Shown on Next Page** 

4Y-5