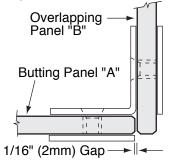


Typical Installation

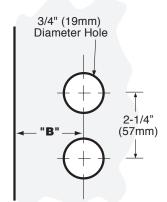
Important: Project

measurements from the edge of the glass.



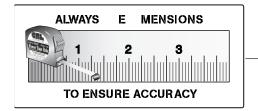
TEMPLATE OPTION FOR SQUARE CUT GLASS

Butting Panel 3/4" (19mm) Diamèter Hole 2-1/4" (57mm)



Overlapping Panel

Glass	"A"	"B"
Thickness	Measurement	Measurement
1/4" (6mm)	1-1/16" (27mm)	1-5/16" (33mm)
5/16" (8mm)	1-1/16" (27mm)	1-3/8" (35mm)
3/8" (10mm)	1-1/16" (27mm)	1-7/16" (36mm)



GLASS CLAMPS

THE ABOVE TEMPLATE OPTIONS APPLY TO THE FOLLOWING CLAMPS: 90° Glass Bracket CAT. No. CL090 Classique Glass Bracket

90° Glass Bracket CAT. No. M0090 Monaco Glass Bracket

TYPICAL INSTALLATION Important: 45°MITERED Project PANEL "C" measurements from the outside of the mitered glass. 1/16" (2mm) Gap

Glass	"C"*	
Thickness	Measurement	
1/4" (6mm)	1-1/4" (32mm)	
5/16" (8mm)	1-5/16" (33mm)	
3/8" (10mm)	1-3/8" (35mm)	

^{*}From outside edge of miter

TEMPLATE OPTION FOR 45° MITERED GLASS

