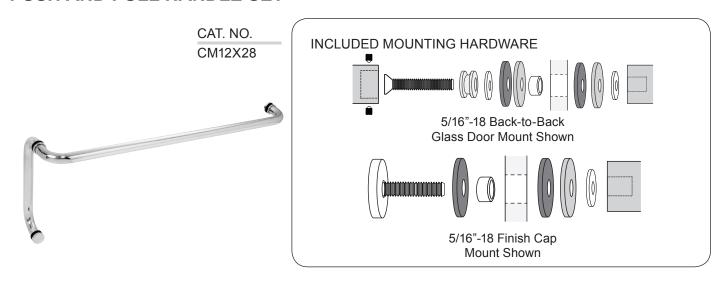
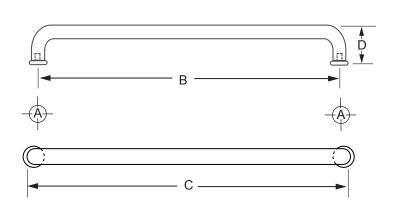
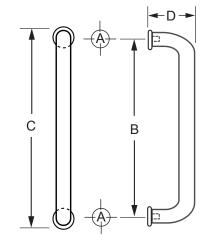
## CRL 12" X 28" BACK-TO-BACK STRAIGHT COMBINATION PUSH AND PULL HANDLE SET



## **MOUNTING TEMPLATE**





Hole Size: A	В	С	D
Glass 5/8" (16 mm)	28" (711 mm)	29" (737 mm)	3" (76 mm)

В	С	D
12"	13"	3"
(305 mm)	(330 mm)	(76 mm)

ADD TO CAT. NO. FOR FINISH		
BR = POLISHED BRASS		
BS = BRUSHED STAINLESS		
PS = POLISHED STAINLESS		
SA = SATIN ANODIZED		
DU = DARK BRONZE		

Mounting Options	Glass 3/8"-3/4" (10-19 mm)	Wood/Aluminum up to 1-3/4" (45 mm)	
Mounting Hardware	2 ea. Cat. No. F40SK 1 ea. Cat. No. F40WK Included	1 ea. Cat. No. TB4CH 2 ea. Cat. No. F41WK Included	

**NOTE:** Optional hardware kits must be purchased separately.

